


Monthly Stock Market Ownership and Trading Activity Report

Market Reports

Month Ending 31 March 2021



Definitions



Monthly Stock Market Ownership and Trading Activity Report




Definitions

Nationality	Investor Type	Description
	Individuals*	Saudi Individuals have been classified under 4 categories as defined below:
	- Retail	Retail investors are Saudi individuals , excluding IPIs (see below) and HNWIs.
	- High Net Worth Investors (HNWIs)	HNWIs are Saudi individuals who have had an average portfolio size of SAR 1m (and above) for the preceding 12 months, excluding IPIs (see below).
	- Individual Professional Investors (IPIs)	IPIs are Saudi individuals who have had an average portfolio size of SAR 50m (and above) for the preceding 12 months and a portfolio turnover ratio of not more than 4 times annually.
Saudi	- Individual DPMs	Saudi individual investment account in which the manager (Authorized Person) makes the buy/sell decisions for its client without referring to the account owner (based on to the agreed terms between them).
	Institutions	Saudi Institutions have been classified under 4 categories as defined below:
	- Corporates	Saudi company with a commercial registration permitting its investment in the stock market .
	- Mutual Funds	A mutual fund managed by an Authorized Person and licensed by the CMA.
	- Government Related Entities (GREs)	A Government entity or a supranational authority recognized by the CMA.
	- Institutional DPMs	Saudi institutional investment account in which the manager (Authorized Person) makes the buy/sell decisions for its client without referring to the account owner (based on to the agreed terms between them).
	Individuals*	GCC natural person
GCC	Institutions	GCC legal person with a commercial registration certificate (corporate or mutual fund), in addition to GCC government entities.
	GCC DPMs	GCC investment account (institutional or individual) in which the manager (Authorized Person) makes the buy/sell decisions for its client without referring to the account owner (based on to the agreed terms between them).
	SWAP Holders	Authorized Person with the permission to enter into SWAP agreements to transfer the economic benefits of its ownership of shares in Saudi companies listed on the Saudi Stock Exchange to its non-resident foreign clients.
	Foreign Residents & Others	Investors with a valid residency permit (Iqama) and others (excluding SWAP, QFIs, DPM & Strategic Investors).
Foreign	QFIs	Qualified Foreign Institutional investors registered with the CMA in accordance with the QFI Rules, to invest in shares listed on the Saudi Stock Exchange.
	Foreign DPMs	Foreign resident investment account in which the manager (Authorized Person) makes the buy/sell decisions for its client without referring to the account owner (based on to the agreed terms between them).
	Strategic Investors	A foreign legal entity that aims to own a strategic shareholding in listed companies.
*Nomu-Parallel	Individuals who fulfill any of the following:	10m, and not lose than 10 transaction is each quarter during lost 12 months

*Nomu-Parallel Market Individual Investors

- Conducted transactions not less than SAR 40m, and not less than 10 transaction in each quarter during last 12 months.
- Have an average portfolio size of SAR 5m for the preceding 12 months
- Worked for at least 3 years in financial sectors.
- Hold General Securities Qualification Certificate which is recognized by the Authority.
- Holds professional certificate that is related to securities business and accredited by an internationally recognized entity

Main Market - Highlights



Highlights




The total value of shares traded for the month ending 31 March 2021 amounted to SAR 290.69 billion, increasing by 18.29% over the previous month; while total stock market capitalization reached SAR 9,631.02 billion at the end of this period, increasing by 5.64% over the previous month.



- The total value of shares purchased by "Saudi Investors" during this period amounted to SAR 268.82 billion representing 92.48 % of total buying activity, and sales of SAR 271.78 billion representing 93.49 % of total selling activity. Total ownership of "Saudi Investors" stood at 96.97 % of total market capitalization as of 31 March 2021, representing a decrease of 0.11 % from the previous month.
- The total value of shares purchased by "GCC Investors" during this period amounted to SAR 2.22 billion representing 0.76 % of total buying activity, and sales of SAR 2.78 billion representing 0.96% of total selling activity. Total ownership of "GCC Investors" stood at 0.52% of total market capitalization as of 31 March 2021, representing an increase of 0.01% from the previous month.
- The total value of shares purchased by "Foreign Investors" during this period amounted to SAR 19.65 billion representing 6.76% of total buying activity, and sales of SAR 16.13 billion representing 5.55% of total selling activity. Total ownership of "Foreign Investors" stood at 2.51% of total market capitalization as of 31 March 2021, representing an increase of 0.10% from the previous month.

Main Market - Value Traded & Ownership Breakdown



تــداوك Tadawul

Value Traded (by Nationality and Investor Type)

Main Market Value Traded Breakdown - By Nationality and Investor Type Buy Sell **Net Value Traded Nationality** Investor Type Difference SAR % of Total Buys % of Total Sells SAR SAR (Buy - Sell) (% Buy - % Sell) Individuals: Retail 172,762,515,442 59.43% 172,567,263,917 59.36% 195,251,525 0.07% 75,515,909,449 25.98% 78,574,495,869 27.03% -3,058,586,420 -1.05% **HNWIs IPIs** 4.481.507.860 1.54% 7.263.988.308 2.50% -2.782.480.448 -0.96% Individual DPMs 1.643.968.384 0.57% 1.998.523.572 0.69% -354.555.188 -0.12% Sub Total (Individuals) 254,403,901,135 87.52% 260,404,271,666 89.58% -6,000,370,530 -2.06% Institutions: Saudi 2.20% 5.031.546.834 1.371.876.904 0.47% Corporates 6.403.423.738 1.73% **Mutual Funds** 5.840.920.042 2.01% 4.433.164.094 1.53% 1.407.755.949 0.48% GRE's 278,899,112 0.10% 198,094,289 0.07% 80,804,822 0.03% Institution DPMs 1.890.792.305 0.65% 1.708.132.789 0.59% 182.659.516 0.06% Sub Total (Institutions) 14,414,035,198 4.96% 11,370,938,006 3.91% 3,043,097,192 1.05% Total Saudi Investors 268,817,936,333 92.48% 271,775,209,672 93.49% -2,957,273,339 -1.02% Individuals 547.727.229 0.19% 485,783,934 0.17% 61,943,294 0.02% Institutions 1.662.592.009 0.57% 2.285.000.949 0.79% -622.408.940 -0.21% GCC GCC DPMs 0.00% 0.00% -2,906,327 0.00% 7,853,218 10,759,544 Total GCC Investors 2.218.172.456 0.76% 2.781.544.428 0.96% -563.371.972 -0.19% **SWAP Holders** 87,119,705 0.03% 95,034,843 0.03% -7,915,138 0.00% Foreign Residents & Others 4.507.029.847 1.55% 4.645.641.415 1.60% -138.611.568 -0.05% **QFIs** 15,058,400,041 5.18% 11,392,009,322 3.92% 3,666,390,719 1.26% **Foreign** Foreign DPMs 2,425,639 0.00% 1,644,341 0.00% 781,297 0.00% 0 0.00% 0 0.00% 0 0.00% Strategic Investor Total Foreign Investors 19,654,975,232 6.76% 16,134,329,921 5.55% 3,520,645,311 1.21% **Grand Total** 290,691,084,020 290,691,084,020 100.00% 100.00%



Value Traded (by Investor Classification)

Main Market Value Traded Breakdown - By Investor Classification											
	Buy		Sell			Net Value Traded					
Investor Classification	SAR	% of Total Buys	SAR	% of Total Sells		SAR (Buy - Sell)	Difference (% Buy - % Sell)				
Institutional	37,357,902,054	12.85%	34,417,898,885	11.84%		2,940,003,168	1.01%				
Non-Institutional	253,333,181,967	87.15%	256,273,185,135	88.16%		-2,940,003,168	-1.01%				
Grand Total	290,691,084,020	100.00%	290,691,084,020	100.00%							

Definitions

Institutional:

Refers to investors with institutional behavior including GREs, Saudi Corporates, Saudi Mutual Funds, Saudi and Non-Saudi DPMs, Saudi Individual Professional Investors (IPI), SWAP Holders, Foreign Strategic Partners and Qualified Foreign Investors (QFI).

Non Institutional:

Refers to investors with non-institutional behavior including Saudi Retail Investors, Saudi High Net Worth Investors (HNWI), GCC Individuals and Foreign Residents.

Ownership Value (by Nationality and Investor Type)



Ownership

Δ FreeFloat

-0.17%

0.00%

-0.21%

-0.05%

-0.42%

0.25%

Main Market Ownership Breakdown - By Nationality and Investor Type

	naiket Ownersiii	.р =:	<u> </u>	T totti O			- 760				
		As of 28 Feb	ruary 202	1	As of 31 M	arch 2021		Monthly Change			
Nationality	Investor Type	Holding Value	Owne	ership	Holding Value	Owne	ership	Δ Holding Value	Own		
Nationality Saudi GCC Foreign		(SAR)	Issued (%)	Free Float (%)	(SAR)	Issued (%)	Free Float (%)	(SAR)	Δlssued (%)		
	Individuals:										
	Retail	126,527,087,670	1.39%	9.23%	136,038,117,954	1.41%	9.07%	9,511,030,284	0.02%		
	HNWIs	196,915,716,604	2.16%	14.21%	215,491,249,870	2.24%	14.20%	18,575,533,265	0.08%		
	IPIs	313,649,987,788	3.44%	16.77%	336,548,566,441	3.49%	16.56%	22,898,578,653	0.05%		
	Individual DPMs	7,181,207,286	0.08%	0.51%	7,084,483,597	0.07%	0.47%	-96,723,689	-0.01%		
	Sub Total (Individuals)	644,273,999,348	7.07%	40.72%	695,162,417,862	7.22%	40.30%	50,888,418,513	0.15%		
Saudi	Institutions:										
	Corporates	658,522,419,100	7.22%	21.84%	729,292,143,836	7.57%	22.20%	70,769,724,736	0.35%		
	Mutual Funds	213,832,158,819	2.35%	10.67%	233,085,512,981	2.42%	10.52%	19,253,354,163	0.07%		
	GRE's	7,268,781,532,736	79.73%	6.45%	7,609,841,305,788	79.01%	6.42%	341,059,773,052	-0.71%		
	Institution DPMs	65,820,685,504	0.72%	4.79%	71,813,678,532	0.75%	4.78%	5,992,993,028	0.02%		
	Sub Total (Institutions)	8,206,956,796,159	90.02%	43.75%	8,644,032,641,138	89.75%	43.92%	437,075,844,979	-0.27%		
	Total Saudi Investors	8,851,230,795,507	97.08%	84.47%	9,339,195,058,999	96.97%	84.22%	487,964,263,492	-0.11%		
	Individuals	2,799,899,053	0.03%	0.20%	3,100,049,901	0.03%	0.21%	300,150,848	0.00%		
000	Institutions	43,576,345,184	0.48%	2.27%	46,937,761,362	0.49%	2.27%	3,361,416,179	0.01%		
GCC	GCC DPMs	236,045,130	0.00%	0.02%	264,346,236	0.00%	0.02%	28,301,106	0.00%		
	Total GCC Investors	46,612,289,367	0.51%	2.49%	50,302,157,499	0.52%	2.49%	3,689,868,132	0.01%		
	SWAP Holders	1,850,719,390	0.02%	0.14%	2,027,791,226	0.02%	0.14%	177,071,836	0.00%		
	Foreign Residents & Others	6,669,040,977	0.07%	0.36%	7,287,636,142	0.08%	0.36%	618,595,165	0.00%		
Favaian	QFIs	171,392,525,662	1.88%	12.53%	189,741,922,076	1.97%	12.79%	18,349,396,413	0.09%		
Foreign	Foreign DPMs	15,563,169	0.00%	0.00%	17,231,772	0.00%	0.00%	1,668,603	0.00%		
	Strategic Investors	39,315,827,342	0.43%	0.00%	42,447,342,076	0.44%	0.00%	3,131,514,734	0.01%		
	Total Foreign Investors	219,243,676,540	2.40%	13.03%	241,521,923,291	2.51%	13.29%	22,278,246,751	0.10%		
Grand	Total s was not reflected as on 31 March holding	9,117,086,761,415			9,631,019,139,789	100.00%	100.00%	513,932,378,374			

70,769,724,736	0.35%	0.36%
19,253,354,163	0.07%	-0.15%
341,059,773,052	-0.71%	-0.03%
5,992,993,028	0.02%	-0.01%
437,075,844,979	-0.27%	0.17%
487,964,263,492	-0.11%	-0.25%
300,150,848	0.00%	0.00%
3,361,416,179	0.01%	-0.01%
28,301,106	0.00%	0.00%
3,689,868,132	0.01%	0.00%
177,071,836	0.00%	0.00%
618,595,165	0.00%	0.00%
18,349,396,413	0.09%	0.26%
1,668,603	0.00%	0.00%
3,131,514,734	0.01%	0.00%



Ownership Value (by Investor Classification)

Main Market Ownership Breakdown - By Investor Classification												
	As of 28 Feb	ruary 202	1	As of 31 March 2021				Monthly Change				
Investor Classification	Ownership Holding Value		Holding Value	Ownership			Δ Holding Value	Ownership				
	(SAR)	Issued (%)	FreeFloat (%)	(SAR)	Issued (%)	FreeFloat (%)		(SAR)	ΔIssued (%)	Δ FreeFloat (%)		
Institutional	8,785,852,265,582	96.35%	75.99%	9,270,986,517,411	96.24%	76.16%		485,134,251,828	-0.11%	0.17%		
Non-Institutional	331,234,495,833	3.65%	24.01%	360,032,622,379	3.76%	23.84%		28,798,126,546	0.11%	-0.17%		
Grand Total	9,117,086,761,415	100.00%	100.00%	9,631,019,139,789	100.00%	100.00%		513,932,378,374				

Definitions


Institutional:

Refers to investors with institutional behavior including GREs, Saudi Corporates, Saudi Mutual Funds, Saudi and Non-Saudi DPMs, Saudi Individual Professional Investors (IPI), SWAP Holders, Foreign Strategic Partners and Qualified Foreign Investors (QFI).

Non Institutional:

Refers to investors with non-institutional behavior including Saudi Retail Investors, Saudi High Net Worth Investors (HNWI), GCC Individuals and Foreign Residents.

Nomu-Parallel Market - Highlights



Monthly Report – Nomu-Parallel Market Highlights




The total value of shares traded for the month ending 31 March 2021 amounted to SAR 662.89 million, decreasing by 36.9% over the previous month; while total stock market capitalization reached SAR 12,477.52 million at the end of this period, increasing by 2.51% over the previous month.



- The total value of shares purchased by "Saudi Investors" during this period amounted to SAR 645.24 million representing 97.34% of total buying activity, and sales of SAR 647.02 million representing 97.61% of total selling activity. Total ownership of "Saudi Investors" stood at 99.01% of total market capitalization as of 31 March 2021, representing an increase of 0.02% from the previous month.
- The total value of shares purchased by "GCC Investors" during this period amounted to SAR 3.3 million representing 0.5% of total buying activity, and sales of SAR 0.23 million representing 0.036% of total selling activity. Total ownership of "GCC Investors" stood at 0.92% of total market capitalization as of 31 March 2021, representing an increase of 0.01% from the previous month.
- The total value of shares purchased by "Foreign Investors" during this period amounted to SAR 14.31 million representing 2.16% of total buying activity, and sales of SAR 15.63 million representing 2.36% of total selling activity. Total ownership of "Foreign Investors" stood at 0.08% of total market capitalization as of 31 March 2021, representing a decrease of 0.03% from the previous month.

Nomu-Parallel Market - Value Traded & Ownership Breakdown



Monthly Report – Nomu-Parallel Market



Value Traded (by Nationality, Investor Type, & Classification)

Nomu-Parallel Market Value Traded Breakdown - By Nationality and Investor Type

		В	uy	s	ell	Net Value Traded			
Nationality	Investor Type	SAR	% of Total Buys	SAR	% of Total Sells		SAR (Buy - Sell)	Difference (% Buy - % Sell)	
	Individuals	592,121,294	89.32%	633,560,218	95.58%		-41,438,925	-6.25%	
0	Corporates	13,670,091	2.06%	11,630,368	1.75%		2,039,723	0.31%	
Saudi	Institution	39,451,499	5.95%	1,826,102	0.28%		37,625,397	5.68%	
	Total Saudi Investors	645,242,883	97.34%	647,016,689	97.61%		-1,773,806	-0.27%	
	Individuals	490,216	0.07%	239,121	0.04%		251,095	0.04%	
GCC	Institutions	2,841,642	0.43%	0	0.00%		2,841,642	0.43%	
	Total GCC Investors	3,331,859	0.50%	239,121	0.04%		3,092,738	0.47%	
	SWAP Holders	0	0.00%	0	0.00%		0	0.00%	
Faraina	Foreign Residents	10,009,906	1.51%	12,696,798	1.92%		-2,686,892	-0.41%	
Foreign	QFIs	4,300,947	0.65%	2,932,987	0.44%		1,367,961	0.21%	
	Total Foreign Investors	14,310,853	2.16%	15,629,784	2.36%		-1,318,932	-0.20%	
Grand T	otal	662,885,595	100.00%	662,885,595	100.00%				

Nomu-Parallel Market Value Traded Breakdown - By Investor Classification

• • • • • • • • • • • • • • • • • • • •									
Investor Classification	Ві	uy	Sell			Net Value Traded			
	SAR	% of Total Buys	SAR	% of Total Sells		SAR (Buy - Sell)	Difference (% Buy - % Sell)		
Institutional	60,264,179	9.09%	16,389,457	2.47%		43,874,722	6.62%		
Non-Institutional	602,621,416	90.91%	646,496,137	97.53%		-43,874,722	-6.62%		
Grand Total	662,885,595	100.00%	662,885,595	100.00%					

Institutional:

Refers to investors with institutional behavior including Saudi Corporates and Institutions (GREs & Mutual Funds), GCC Institutions (GREs, Corporate & Mutual Funds), SWAP Holders, and Qualified Foreign Investors (QFI).

Non Institutional:

Refers to investors with non-institutional behavior including Qualified Saudi and GCC Individuals and Qualified Foreign Residents.

Monthly Report – Nomu-Parallel Market



Ownership Value (by Nationality, Investor Type, & Classification)

		As of 28 F	ebruary 20	21	As of 3	March 202	21	Mont	hly Change		
Nationality	Investor Type	Holding Value	Ownership		Ownership Holding Value		Ownership		Δ Holding Value	Δ Ownership (%)	
		(SAR)	Issued (%)	FreeFloat (%)	(SAR)	Issued (%)	FreeFloat (%)	(SAR)	Δ Issued (%)	Δ FreeFloat (%)	
	Individuals	7,994,049,788	65.67%	51.95%	7,867,884,381	63.06%	48.34%	-126,165,408	-2.62%	-3.61%	
Courdi	Corporates	4,028,525,776	33.10%	44.68%	4,421,864,663	35.44%	47.81%	393,338,886	2.34%	3.12%	
Saudi	Institution	26,388,544	0.22%	0.29%	63,705,165	0.51%	0.69%	37,316,621	0.29%	0.40%	
	Total Saudi Investors	12,048,964,108	98.99%	96.93%	12,353,454,208	99.01%	96.83%	304,490,099	0.02%	-0.09%	
	Individuals	3,703,491	0.03%	0.09%	3,746,182	0.03%	0.10%	42,691	0.00%	0.00%	
GCC	Institutions	106,540,533	0.88%	2.66%	110,782,917	0.89%	2.83%	4,242,384	0.01%	0.17%	
	Total GCC Investors	110,244,024	0.91%	2.75%	114,529,099	0.92%	2.92%	4,285,075	0.01%	0.17%	
	SWAP Holders	0	0.00%	0.00%	0	0.00%	0.00%	0	0.00%	0.00%	
	Foreign Residents	10,500,146	0.09%	0.26%	7,005,113	0.06%	0.18%	-3,495,033	-0.03%	-0.08%	
Foreign	QFls	2,436,722	0.02%	0.06%	2,532,580	0.02%	0.06%	95,858	0.00%	0.00%	
	Total Foreign Investors	12,936,868	0.11%	0.32%	9,537,693	0.08%	0.24%	-3,399,175	-0.03%	-0.08%	
Grand T	otal	12,172,145,000	100.00%	100.00%	12,477,521,000	100.00%	100.00%	305,376,000			

Nomu-Parallel Market Ownership Breakdown - By Investor Classification														
	As of 28 F	As of 28 February 2021				As of 31 March 2021				Monthly Change				
Investor Classification	Holding Value	Ownership (%)		Holding Value	Ownership (%)			Δ Holding Value	Ownership					
	(SAR)	Issued (%)	FreeFloat (%)	(SAR)	Issued (%)	FreeFloat (%)		(SAR)	Δ Issued (%)	Δ FreeFloat (%)				
Institutional	4,163,891,575	34.21%	47.70%	4,598,885,325	36.86%	51.39%		434,993,750	2.65%	3.69%				
Non-Institutional	8,008,253,425	65.79%	52.30%	7,878,635,676	63.14%	48.61%		-129,617,750	-2.65%	-3.69%				
Grand Total	12,172,145,000	100%	100%	12,477,521,000	100%	100%		305,376,000						

Institutional:

Refers to investors with institutional behavior including Saudi Corporates and Institutions (GREs & Mutual Funds), GCC Institutions (GREs, Corporate & Mutual Funds), SWAP Holders, and Qualified Foreign Investors (QFI).

Non Institutional:

Refers to investors with non-institutional behavior including Qualified Saudi and GCC Individuals and Qualified Foreign Residents.



