

Saudi Stock Exchange (Tadawul) Annual Statistical Report - 2007







Prepared by

Market Information Dept. - Tadawul

Annual Statistical Report - 2007



Saudi Stock Exchange (Tadawul) - Annual Statistical Report - 2007

Total Value of Shares Traded reached **SR 2,557.71** billion and **65.67** million Transactions were executed during the year 2007

At the end of the year 2007 **Tadawul All Share Index (TASI)** closed at a level of 11,175.96 points compared to 7,933.29 points for the previous year, gained 40.87%. The highest close level for the index (TASI) during the year was 11,606.34 points on 24 December 2007.

The total **Market Capitalization** at the end of the year 2007 reached SR 1,946.35 billion (US\$ 519.03 billion), increasing by 58.77% as compared to the previous year.

The total **Value of Shares Traded** for the year 2007 reached SR 2,557.71 billion (US\$ 682.06 billion) compared to SR 5,261.85 billion (US\$ 1,403.2 billion) for the previous year, a drop of 51.39%.

* The total number of **Shares Traded** for the year 2007 reached 58.86 billion compared to 73.44 billion shares traded during the previous year, decreasing by 19.85%.

The total number of **Transactions** executed during the year 2007 reached 65.67 million compared to 96.10 million trades for the previous year, decreasing by 31.67%

^{*} Historical prices & volume traded data are adjusted to account for all corporate actions.

⁻ Number of trading days during 2007 were 248 days, against 265 trading days during 2006.

The **Daily Average of Value of Shares Traded** during the year 2007 reached SR 10.31 billion compared to SR 19.86 billion for the previous year, a drop of 48.06%.

The **Daily Average of Number of Shares Traded** during the year 2007 reached 237.35 million compared to 277.13 million shares for the previous year, decreasing by 14.35%.

The **Daily Average Number of Transactions** executed during the year 2007 reached 264.78 thousand compared to 362.63 thousand transactions for the previous year, decreasing by 26.98%.

Sectoral Activity:

In term of volume of shares traded, Services sector was the most active sector during the year 2007, the number of shares traded for the sector reached 21.79 billion shares that represent 37.03% of the total volume traded during the year, followed by the Industrial sector with a volume of 21.53 billion shares that represent 36.58% of the total shares traded during the year and the Agricultural sector with 8.08 billion shares traded or 13.62% of the total shares traded during the year 2007.

The Industrial sector led the market in term of value of shares traded and the number of transactions for the year 2007 amounting to SR 934.66 billion and 22.87 million trades that represent 36.54% and 34.83% respectively of the total market, followed by the Services sector with a value of SR 831.66 billion that represent 32.52% of the total value traded and 22.49 million transactions or 34.26% of the total transactions executed during the year. Agricultural sector came third in term of value of shares traded and the number of transactions with a value of SR 378.30 billion and 9.47 million transactions that represent 14.79% and 14.42% respectively of the total market.

Stocks Activity:

With respect to stocks activities during 2007, Al Baha led the market in term of number of transactions with 1.93 million trades, followed by Saudi Fisheries and Emaar E.C that that witnessed 1.88 and 1.77 million transactions respectively.

In term of volume of shares traded, Saudi Kayan led the market with 3.04 billion shares traded during the year, followed by Saudi Electricity and Emaar E.C with 2.21 billion shares and 2.05 billion shares respectively.

SABIC was the market leader in term of value of shares traded and has shown a turnover of SR 78.40 billion. The two other most active stocks were Saudi Fisheries and Al Baha that witnessed SR 73.43 billion and SR 67.94 billion respectively.

Initial Public Offers (IPOs) Summary – 2007

The number of new companies offered parts of its shares to public (IPOs) reached 26 during the year 2007. These were 17 companies from the Insurance sector, 6 companies from the Services sector and 3 companies from the Industrial sector.

The total value for the offered shares reached SR 18,035.65 million and the number of shares offered for all IPOs was 1,414.03 million shares.

During the year 2007, 23 of these companies were listed and traded in The Saudi Stock Exchange (Tadawul), bringing total number of listed companies to 111.

By the end of the year 2007 the market capitalization of the offered companies reached SR 209.22 billion that represent 10.75% of the total market capitalization.

Details on the next page >>>>

Initial Public Offers (IPOs) Summary - 2007

* Company	Sector	Share Capital (SR)	Issued Shares	Offered Shares	Offering Price (SR)	Offering Size (SR)	Close Price 31/12/2007	Market Cap. (SR)	% To Total Market Cap.
Saudi Kayan Petrochemical Co.	Industry	15,000,000,000	1,500,000,000	675,000,000	10.00	6,750,000,000	26.00	39,000,000,000	2.00%
Dar AlArkan Real Estate Development Co.	Services	5,400,000,000	540,000,000	59,454,000	56.00	3,329,424,000	73.50	39,690,000,000	2.04%
Kingdom Holding Co.	Services	63,000,000,000	6,300,000,000	315,000,000	10.25	3,228,750,000	12.50	78,750,000,000	4.05%
Jabal Omar Development Co.	Services	6,714,000,000	671,400,000	201,400,000	10.00	2,014,000,000	26.75	17,959,950,000	0.92%
Middle East Specialized Cable Co.	Industry	320,000,000	32,000,000	9,600,000	46.00	441,600,000	83.75	2,680,000,000	0.14%
Saudi Printing & Packing Co.	Services	600,000,000	60,000,000	18,000,000	22.00	396,000,000	41.25	2,475,000,000	0.13%
United International Transportation Co.	Services	183,000,000	18,300,000	5,490,000	52.00	285,480,000	122.75	2,246,325,000	0.12%
Saudi Vitrified Clay Pipes Co.	Industry	150,000,000	15,000,000	4,500,000	45.00	202,500,000	109.00	1,635,000,000	0.08%
The Mediterranean & Gulf Insurance & Reinsurance Co.	Insurance	800,000,000	80,000,000	20,000,000	10.00	200,000,000	54.75	4,380,000,000	0.23%
Alkhaleej Training & Education Co.	Services	80,000,000	8,000,000	2,400,000	65.00	156,000,000	165.00	1,320,000,000	0.07%
Malath Cooperative Insurance & Reinsurance Co.	Insurance	300,000,000	30,000,000	14,244,465	10.00	142,444,650	152.75	4,582,500,000	0.24%
Trade Union Cooperative Insurance Co.	Insurance	250,000,000	25,000,000	10,500,000	10.00	105,000,000	Nont Listed	Not Listed	Not Listed
Gulf Union Cooperative Insurance Co.	Insurance	220,000,000	22,000,000	8,800,000	10.00	88,000,000	60.75	1,336,500,000	0.07%
Al Sagr Company for Cooperative Insurance	Insurance	200,000,000	20,000,000	8,400,000	10.00	84,000,000	Not Listed	Not Listed	Not Listed
Saudi United Cooperative Insurance Co.	Insurance	200,000,000	20,000,000	8,000,000	10.00	80,000,000	63.00	1,260,000,000	0.06%
Arabian Shield Cooperative Insurance Co.	Insurance	200,000,000	20,000,000	8,000,000	10.00	80,000,000	64.25	1,285,000,000	0.07%
Sanad Cooperative Insurance & Reinsurance Co.	Insurance	200,000,000	20,000,000	8,000,000	10.00	80,000,000	59.50	1,190,000,000	0.06%
Arabia Insurance Cooperative Co.	Insurance	200,000,000	20,000,000	8,000,000	10.00	80,000,000	Not Listed	Not Listed	Not Listed
Saudi IAIC Cooperative Insurance Co	Insurance	100,000,000	10,000,000	4,000,000	10.00	40,000,000	98.00	980,000,000	0.05%
Saudi Arabian Cooperative Insurance Co.	Insurance	100,000,000	10,000,000	4,000,000	10.00	40,000,000	140.75	1,407,500,000	0.07%
Saudi Indian Company for Co - operative Insurance	Insurance	100,000,000	10,000,000	4,000,000	10.00	40,000,000	106.75	1,067,500,000	0.05%
Al - Ahlia Insurance Co.	Insurance	100,000,000	10,000,000	4,000,000	10.00	40,000,000	119.00	1,190,000,000	0.06%
Allied Cooperative Insurance Group	Insurance	100,000,000	10,000,000	4,000,000	10.00	40,000,000	100.75	1,007,500,000	0.05%
SABB Takaful Co.	Insurance	100,000,000	10,000,000	3,500,000	10.00	35,000,000	116.50	1,165,000,000	0.06%
Saudi Fransi Cooperative insurance Co.	Insurance	100,000,000	10,000,000	3,100,000	10.00	31,000,000	115.50	1,155,000,000	0.06%
Al Ahli Takaful Co.	Insurance	100,000,000	10,000,000	2,645,000	10.00	26,450,000	145.25	1,452,500,000	0.07%
Total		94,817,000,000	9,481,700,000	1,414,033,465		18,035,648,650		209,215,275,000	10.75

^{*} Ranked by offering size.

New Listing - 2007

- On 20/01/2007 Advanced Polypropylene Co. (APPC) was listed (with a paid up capital of SR 1,413.75 million divided into 141.375 million shares). The company offered 66.375 million shares at a nominal value of SR 10 per share.
- On 03/02/2007 Al Abdullatif Industrial Investment Company was listed (with a paid up capital of SR 650 million divided into 65 million shares). The company offered 19.5 million shares at SR 42 per share.
- On 05/05/2007 Malath Cooperative Insurance and Reinsurance Co. was listed (with a paid up capital of SR 300 million divided into 30 million shares). The company offered 14,244,465 shares at a nominal value of SR 10 per share.
- On 07/05/2007 The Mediterranean and Gulf Insurance and Reinsurance Co. (MEDGULF) was listed (with a paid up capital of SR 800 million divided into 80 million shares). The company offered 20 million shares at a nominal value of SR 10 per share.
- On 26/05/2007 Saudi Vitrified Clay Pipes Co. (SVCP) was listed (with a paid up capital of SR 150 million divided into 15 million shares). The company offered 4.5 million shares at SR 45 per share.
- On 16/06/2007 SABB Takaful Co. was listed (with a paid up capital of SR 100 million divided into 10 million shares). The company offered 3.5 million shares at a nominal value of SR 10 per share.
- On 18/06/2007 Saudi IAIC Cooperative Insurance Co. (SALAMA) was listed (with a paid up capital of SR 100 million divided into 10 million shares).
 The company offered 4 million shares at a nominal value of SR 10 per share.

- On 23/06/2007 Saudi Kayan Petrochemical Co. was listed (with a paid up capital of SR 15 billion divided into 1.5 billion shares). The company offered 675 million shares at a nominal value of SR 10 per share.
- On 26/06/2007 Arabian Shield Cooperative Insurance Company Co. was listed (with a paid up capital of SR 200 million divided into 20 million shares). The company offered 8 million shares at a nominal value of SR 10 per share.
- On 15/07/2007 Saudi Printing & Packing Co. was listed (with a paid up capital of SR 600 million divided into 60 million shares). The company offered 18 million shares at SR 22 per share.
- On 17/07/2007 Saudi United Cooperative Insurance Co. (Walaa Insurance) was listed (with a paid up capital of SR 200 million divided into 20 million shares). The company offered 8 million shares at a nominal value of SR 10 per share.
- On 21/07/2007 Sanad Insurance & Reinsurance Cooperative Co. (SANAD) was listed (with a paid up capital of SR 200 million divided into 20 million shares). The company offered 8 million shares at a nominal value of SR 10 per share.
- On 23/07/2007 Saudi Fransi Cooperative Insurance Co. (ALLIANZ SF) was listed (with a paid up capital of SR 100 million divided into 10 million shares). The company offered 3.1 million shares at a nominal value of SR 10 per share.
- On 29/07/2007 Kingdom Holding Co. was listed (with a paid up capital of SR 63 billion divided into 6.3 billion shares). The company offered 315 million shares at SR 10.25 per share.

- On 18/08/2007 Al Ahli Takaful Co. was listed (with a paid up capital of SR 100 million divided into 10 million shares). The company offered 2.645 million shares at a nominal value of SR 10 per share.
- On 25/08/2007 Saudi Indian Company for Co - operative Insurance was listed (with a paid up capital of SR 100 million divided into 10 million shares). The company offered 4 million shares at a nominal value of SR 10 per share.
- On 27/08/2007 Allied Cooperative Insurance Group (ACIG) was listed (with a paid up capital of SR 100 million divided into 10 million shares). The company offered 4 million shares at a nominal value of SR 10 per share.
- On 01/09/2007 United International Transportation Co. (Budget) was listed (with a paid up capital of SR 183 million divided into 18.3 million shares). The company offered 5.49 million shares at SR 52 per share.
- On 03/09/2007 Saudi Arabian Cooperative Insurance Co. (SAICO) was listed (with a paid up capital of SR 100 million divided into 10 million shares). The company offered 4 million shares at a nominal value of SR 10 per share.
- On 11/09/2007 Gulf United Insurance Co. was listed (with a paid up capital of SR 220 million divided into 22 million shares). The company offered 8.8 million shares at a nominal value of SR 10 per share.

- On 06/10/2007 Al Ahlia Insurance Co. was listed (with a paid up capital of SR 100 million divided into 10 million shares). The company offered 4 million shares at a nominal value of SR 10 per share.
- On 01/12/2007 Jabal Omar Development Co. was listed (with a paid up capital of SR 6,714 million divided into 671.4 million shares). The company offered 201.4 million shares at a nominal value of SR 10 per share.
- On 08/12/2007 Middle East Specialized Cable Co. (MESC) was listed (with a paid up capital of SR 320 million divided into 32 million shares). The company offered 9.6 million shares at SR 46 per share.
- On 10/12/2007 Alkhaleej Training & Education Co. was listed (with a paid up capital of SR 80 million divided into 8 million shares). The company offered 2.4 million shares at SR 65 per share.
- On 29/12/2007 Dar Alarkan Real Estate Development Co. was listed (with a paid up capital of SR 5,400 million divided into 540 million shares). The company offered 59.454 million shares at SR 56 per share.

New Offering - 2007

Malath Cooperative Insurance & Reinsurance Co.

- Share Capital: SR 300 million divided into 30 million shares.
- Offer Shares: 14,244,465 shares (47.48% of its issued shares).
- Offer Price: SR 10 per share (Nominal Value).
- Offer Period: From 03/02/2007 to 12/02/2007.

The Mediterranean & Gulf Insurance & Reinsurance Co.

- Share Capital: SR 800 million divided into 80 million shares.
- Offer Shares: 20 million shares (25% of its issued shares).
- Offer Price: SR 10 per share (Nominal Value).
- Offer Period: From 17/02/2007 to 26/02/2007.

Saudi United Cooperative Insurance Co. (Wala'a Insurance)

- Share Capital: SR 200 million divided into 20 million shares.
- Offer Shares: 8 million shares (40% of its issued shares).
- Offer Price: SR 10 per share (Nominal Value).
- Offer Period: From 17/03/2007 to 26/03/2007.

Arabian Shield Cooperative Insurance Co.

- Share Capital: SR 200 million divided into 20 million shares.
- Offer Shares: 8 million shares (40% of its issued shares).
- Offer Price: SR 10 per share (Nominal Value).
- Offer Period: From 17/03/2007 to 26/03/2007.

Saudi IAIC Cooperative Insurance Co. (SALAMA)

- Share Capital: SR 100 million divided into 10 million shares.
- Offer Shares: 4 million shares (40% of its issued shares).
- Offer Price: SR 10 per share (Nominal Value).
- Offer Period: From 17/03/2007 to 26/03/2007.

SABB Takaful Co.

- Share Capital: SR 100 million divided into 10 million shares.
- Offer Shares: 3.5 million shares (35% of its issued shares).
- Offer Price: SR 10 per share (Nominal Value).
- Offer Period: From 17/03/2007 to 26/03/2007.

Saudi Fransi Cooperative Insurance Co.

- Share Capital: SR 100 million divided into 10 million shares.
- Offer Shares: 3.1 million shares (31% of its issued shares).
- Offer Price: SR 10 per share (Nominal Value).
- Offer Period: From 17/03/2007 to 26/03/2007

Saudi Kayan Petrochemical Company

- Share Capital: SR 15 billion divided into 1.5 billion shares.
- Offer Shares: 675 million shares (45% of its issued shares).
- Offer Price: SR 10 per share (Nominal Value).
- Offer Period: From 28/04/2007 to 07/05/2007.

Saudi Vitrified Clay Pipes Co. (SVCP)

- Share Capital: SR 150 million divided into 15 million shares.
- Offer Shares: 4.5 million shares (30% of its issued shares).
- Offer Price: SR 45 per share.
- Offer Period: From 08/05/2007 to 16/05/2007.

Sanad Cooperative Insurance & Reinsurance Co. (SANAD)

- Share Capital: SR 200 million divided into 20 million shares.
- Offer Shares: 8 million shares (40% of its issued shares).
- Offer Price: SR 10 per share (Nominal Value).
- Offer Period: From 19/05/2007 to 28/05/2007.

Saudi Arabian Cooperative Insurance Company (SAICO)

- Share Capital: SR 100 million divided into 10 million shares.
- Offer Shares: 4 million shares (40% of its issued shares).
- Offer Price: SR 10 per share (Nominal Value).
- Offer Period: From 19/05/2007 to 28/05/2007.

Saudi Indian Company for Co-operative Insurance

- Share Capital: SR 100 million divided into 10 million shares.
- Offer Shares: 4 million shares (40% of its issued shares).
- Offer Price: SR 10 per share (Nominal Value).
- Offer Period: From 19/05/2007 to 28/05/2007.

Gulf Union Cooperative Insurance Company

- Share Capital: SR 220 million divided into 22 million shares.
- Offer Shares: 8.8 million shares (40% of its issued shares).
- Offer Price: SR 10 per share (Nominal Value).
- Offer Period: From 19/05/2007 to 28/05/2007.

Al Ahli Takaful Company

- Share Capital: SR 100 million divided into 10 million shares.
- Offer Shares: 2.645 million shares (26.45% of its issued shares).
- Offer Price: SR 10 per share (Nominal Value).
- Offer Period: From 19/05/2007 to 28/05/2007.

Al-Ahlia Insurance Company

- Share Capital: SR 100 million divided into 10 million shares.
- Offer Shares: 4 million shares (40% of its issued shares).
- Offer Price: SR 10 per share (Nominal Value).
- Offer Period: From 19/05/2007 to 28/05/2007.

Allied Cooperative Insurance Group (ACIG)

- Share Capital: SR 100 million divided into 10 million shares.
- Offer Shares: 4 million shares (40% of its issued shares).
- Offer Price: SR 10 per share (Nominal Value).
- Offer Period: From 19/05/2007 to 28/05/2007.

Jabal Omar Development Company

- Share Capital: SR 6,714 million divided into 671.4 million shares.
- Offer Shares: 201.4 million shares (30% of its issued shares).
- Offer Price: SR 10 per share (Nominal Value).
- Offer Period: From 09/06/2007 to 18/06/2007.

United International Transportation Company (Budget)

- Share Capital: SR 183 million divided into 18.3 million shares.
- Offer Shares: 5.49 million shares (30% of its issued shares).
- Offer Price: SR 52 per share.
- Offer Period: From 23/06/2007 to 27/06/2007.

Saudi Printing & Packing Company

- Share Capital: SR 600 million divided into 60 million shares.
- Offer Shares: 18 million shares (30% of its issued shares).
- Offer Price: SR 22 per share.
- Offer Period: From 30/06/2007 to 04/07/2007.

Kingdom Holding Co.

- Share Capital: SR 63 billion divided into 6.3 billion shares.
- Offer Shares: 315 million shares (5% of its issued shares).
- Offer Price: SR 10.25 per share.
- Offer Period: From 10/07/2007 to 18/07/2007.

Arabia Insurance Cooperative Co.

- Share Capital: SR 200 million divided into 20 million shares.
- Offer Shares: 8 million shares (40% of its issued shares).
- Offer Price: SR 10 per share (Nominal Value).
- Offer Period: From 27/10/2007 to 03/11/2007.

Al Sagr Company for Cooperative Insurance

- Share Capital: SR 200 million divided into 20 million shares.
- Offer Shares: 8.4 million shares (42% of its issued shares).
- Offer Price: SR 10 per share (Nominal Value).
- Offer Period: From 27/10/2007 to 03/11/2007.

Trade Union Cooperative Insurance Co.

- Share Capital: SR 250 million divided into 25 million shares.
- Offer Shares: 10.5 million shares (42% of its issued shares).
- Offer Price: SR 10 per share (Nominal Value).
- Offer Period: From 27/10/2007 to 03/11/2007.

Alkhaleej Training & Education Co.

- Share Capital: SR 80 million divided into 8 million shares.
- Offer Shares: 2.4 million shares (30% of its issued shares).
- Offer Price: SR 65 per share.
- Offer Period: From 05/11/2007 to 12/11/2007.

Middle East Specialized Cable Co. (MESC)

- Share Capital: SR 320 million divided into 32 million shares.
- Offer Shares: 9.6 million shares (30% of its issued shares).
- Offer Price: SR 46 per share.
- Offer Period: From 05/11/2007 to 12/11/2007.

Dar AlArkan Real Estate Development Co.

- Share Capital: SR 5,400 million divided into 540 million shares.
- Offer Shares: 59.454 million shares (11.01% of its issued shares).
- Offer Price: SR 56 per share.
- Offer Period: From 01/12/2007 to 08/12/2007.

New Inclusion in TASI - 2007

- Al-Babtain Power & Telecommunication Co. and Fawaz Abdulaziz Al Hokair Co. were included in Tadawul all share Index (TASI) as the stocks close price on Tuesday 23/01/2007.
- Advanced Polypropylene Co. (APPC) was included in Tadawul all share Index (TASI) as the stock close price on Saturday 17/02/2007.
- Al Abdullatif Industrial Investment Company was included in Tadawul all share Index (TASI) as the stock close price on Saturday 03/03/2007.
- Malath Cooperative Insurance & Reinsurance Co. and The Mediterranean & Gulf Insurance & Reinsurance Co. were included in Tadawul all share Index (TASI) as the stocks close price on Tuesday 05/06/2007.
- Saudi Vitrified Clay Pipes Company, SABB Takaful Co. and Saudi IAIC Cooperative Insurance Co. (SAIAMA) were included in Tadawul All Share Index (TASI) as the stocks close price on Saturday 30/06/2007.
- Saudi Kayan Petrochemical Co. and Arabian Shield Cooperative Insurance Co. were included in Tadawul All Share Index (TASI) as the stocks close price on Sunday 01/07/2007.
- Saudi Printing & Packing Co. was included in Tadawul All Share Index (TASI) as the stock close price on Monday 06/08/2007.

- Saudi United Cooperative Insurance Co. (Walla Insurance), Sanad Cooperative Insurance & Reinsurance Co. (SANAD) and Saudi Fransi Cooperative Insurance Co. (ALLIANZ SF) were included in Tadawul All Share Index (TASI) as the stocks close price on Sunday 30/09/2007.
- Al Ahli Takaful Company and Saudi Indian Company for Co - operative Insurance were included in Tadawul All Share Index (TASI) as the stocks close price on Wednesday 03/10/2007.
- Allied Cooperative Insurance Group (ACIG) was included in Tadawul All Share Index (TASI) as the stock close price on Saturday 10/11/2007.
- United International Transportation Co. (Budget) and Saudi Arabian Cooperative Insurance Co. (SAICO) were included in Tadawul All Share Index (TASI) as the stocks close price on Saturday 17/11/2007.
- Gulf Union Cooperative Insurance Co. was included in Tadawul All Share Index (TASI) as the stock close price on Sunday 25/11/2007.
- Al-Ahlia Insurance Co. was included in Tadawul All Share Index (TASI) as the stock close price on Monday 31/12/2007.

Stocks Suspension / Resumption - 2007

- With reference to CMA resolution number (1-3-2007) dated 23/12/1427 H, the stocks of Bishah Agriculture Development Company were suspended from trading starting from Saturday 23/12/1427 H Corresponding to 13/01/2007.
- With reference to CMA resolution number (1-5-2007) dated 28/12/1427 H, the stocks of Anaam International Holding Group Co. were suspended from trading starting from Saturday 01/01/1428 H Corresponding to 20/01/2007.
 - CMA Board issued the resolution no. dated (1-60-2007)21/12/1428H corresponding to 31/12/2007 allowing the trading of Anaam shares shares in The Saudi Stock Exchange provided that trading should be outside the continuous automatic trading system and according to certain controls to be proposed by The Saudi Stock Exchange Co. (Tadawul) and approved by the CMA Board within one month from the date of this resolution. If the company makes profits from its main activities for two consecutive years, the CMA will consider trading of its shares on the continuous automatic trading system. The resolution obligated the company to submit a proposal to the CMA within one month from its date regarding the method of dealing with the fractions resulting from capital decrease. decision the The emphasizes that the company and its shareholders should continue to abide by the capital market law and its implementing regulations, including the listing rules and the market conduct regulations.
- Stocks of Al-Baha Investment & Development Co. were suspended from trading for a period of ten days (Starting from the end of trading of Wednesday 06/06/2007) to allow shareholders to settle the remaining value of their shares amounted to SR 2.5 per share.
- Trading in the stocks of Al-Baha Investment & Development Co. was resumed on Saturday 23/06/2007 for the fully paid shares.

Corporate Actions - 2007

- The National Co. for Glass Industries increased its paid up capital by issuing one bonus share for every four shares held, raising its total number of issued shares to 25 million. Effective 14/01/2007.
- Saudi Advanced Industries Co. increased its paid up capital by issuing 32.4 million new shares (Rights Issue) at a price of SR 20 per share (SR 10 as nominal value and SR 10 as a premium), raising its total number of issued shares to 43.2 million. Effective 17/01/2007.
- The Saudi Investment Bank increased its paid up capital by issuing one bonus share for every 1.6 shares held, raising its total number of issued shares to 391,016 thousand. Effective 28/02/2007.
- Al Rajhi Bank increased its paid up capital by issuing one bonus share for every one share held, raising its total number of issued shares to 1350 million. Effective 03/03/2007.
- Arab National Bank increased its paid up capital by issuing two bonus shares for every five shares held, raising its total number of issued shares to 455 million. Effective 18/03/2007.
- Saudi Hollandi Bank increased its paid up capital by issuing one bonus share for every five shares held, raising its total number of issued shares to 264.6 million, Effective 20/03/2007.
- Banque Saudi Fransi increased its paid up capital by issuing two bonus shares for every three shares held, raising its total number of issued shares to 562.5 million. Effective 24/03/2007.
- Tabuk Cement Co. increased its paid up capital by issuing two bonus shares for every seven shares held, raising its total number of issued shares to 90 million. Effective 27/03/2007.

- Almarai Co. increased its paid up capital by acquiring all partners' shares in the Western Bakeries Co. and International Bakeries Services Company against issuing of 9 million new shares to the share holders of these companies, raising its total number of issued shares to 109 million. Effective 27/03/2007.
- Saudi Arabia Refineries Co. increased its paid up capital by issuing one bonus share for every two shares held, raising its total number of issued shares to 6 million. Effective 31/03/2007.
- National Gypsum Company increased its paid up capital by issuing one bonus share for every three shares held, raising its total number of issued shares to 31,666,667. Effective 01/04/2007.
- Aseer Company increased its paid up capital by issuing 45,138,889 new shares (Rights Issue) at a price of SR 27 per share (SR 10 as nominal value and SR 17 as a premium), raising its total number of issued shares to 126,388,889. Effective 11/04/2007.
- National Industrialization Company increased its paid up capital by issuing one bonus share for every two shares held, raising its total number of issued shares to 349,573,575. Effective 11/04/2007.
- Saudi Industrial Export Company increased its paid up capital by issuing one bonus share for every two shares held, raising its total number of issued shares to 10.8 million. Effective 18/04/2007.
- Saudi Public Transport Company increased its paid up capital by issuing one bonus share for every four shares held, raising its total number of issued shares to 125 million. Effective 24/04/2007.

- Bank Al Jazira increased its paid up capital by issuing one bonus share for every one share held, raising its total number of issued shares to 225 million. Effective 30/04/2007.
- Taibah Investment & Real Estate Co. Increased its paid up capital by issuing 7 bonus shares for every 32 shares held, raising its total number of issued shares to 150 million. Effective 2/05/2007.
- Saudi International Petrochemical Co. "Sipchem" Increased its paid up capital by issuing one bonus share for every Three shares held, raising its total number of issued shares to 200 million. Effective 12/05/2007.
- Nama Chemicals Co. Increased its paid up capital by issuing one bonus share for every eight shares held, raising its total number of issued shares to 76.5 million. Effective 02/06/2007.

- Fawaz Abdulaziz Al Hokair Co. Increased its paid up capital by issuing three bonus share for every four shares held, raising its total number of issued shares to 70 million. Effective 23/06/2007.
- Sahara Petrochemical Co. Increased its paid up capital by issuing one bonus share for every four shares held, raising its total number of issued shares to 187.5 million. Effective 17/07/2007.
- Arabian Cement Company Co. increased its paid up capital to SR 800 million divided into 80 million shares. The increment will be covered by offering 10 million shares (Right Issue) at a price of SR 50 per share (SR 10 as a nominal value and SR 40 as a premium) and issuing on bonus share for every six shares held. Effective 04/12/2007.

New Members (Brokers) - 2007

The following members (Brokers) joined the Saudi Stock Exchange to provide financial brokerage services:

- Falcom Financial Services, effective 24/02/2007.
- EFG Hermes KSA, effective 04/03/2007.
- Jadwa Investment, effective 10/03/2007.
- Rana Investment Company, effective 21/03/2007.

- Saudi Swiss Securities, effective 23/04/2007.
- Audi Saudi Arabia, effective 27/11/2007.
- Almal Securities Saudi, effective 17/12/2007.

At the end of 2007, there were 21 brokerage firms active in the market

Complete Equality Between the Citizen of GCC States - Owning & Trading Shares

To implement the resolution of the Council of Ministers No. (267)dated 14/8/1428H regarding cancellation of paragraph (A) of the Council of Ministers' resolution No. (49) dated 25/2/1426H and authorization of the Capital Market Authority (CMA) to do what is required to execute the decision of the Supreme Council of the GCC States which was issued in its 23rd session related to applying complete equality between the citizens of the GCC States with regards to owning and trading of shares. CMA Board of Commissioners decided the following:

- 1- The Saudi Stock Exchange (Tadawul) has to ensure complete equality between the citizens of the GCC States and the citizens of Saudi Arabia with regards to owning and trading of listed shares.
- 2- Citizens of the GCC States shall be subject to the same provisions and terms as citizens of Saudi Arabia with regards to owning and trading of listed shares.
- **3-** For the purposes of implementing this decision, the phrase "citizens of the GCC States" means the natural persons who enjoy the nationality of one of the GCCStates, and authorized entities the majority of whose capital is owned by citizens from the GCC States or their governments and enjoy the nationality of one of the GCC States, as per the definition stated in the decision of the Supreme Council of the GCC States which was issued in its 15th session and approved by the resolution of the Council of Ministers No. (16) dated 20/1/1418H.
- **4-**This decision nullifies any previous instructions that conflict with it.
- **5-** This decision shall be implemented as of the date of its issuance.

New Trading System (NewGen)

On 20/10/2007, the Saudi Stock Exchange (Tadawul) successfully launched a new electronic trading platform provided by OMX (NewGen). The new trading solution is designed to support the current and future requirements for the Saudi market.

Formation of Saudi Stock Exchange (Tadawul) Company

Council of Ministers Approval for the Formation of the Company

The Council of Ministers approved at its cabinet meeting, chaired by The Custodian of the Two Holy Mosques and held on Monday the 29th of Safar 1428 (which corresponds to the 19th of March 2007), the formation of The Saudi Stock Exchange (Tadawul) Company . This announcement is the enablement of the Royal Decree number (M/30) dated 4/6/1424 converting Tadawul into a joint stock company with a capital of SR 1.2 billion and fully owned by the state owned Public Investment Fund.

The company will play a greater and more effective role in the management and development of the Saudi Stock Exchange (Tadawul) by setting out necessary rules and regulations and carrying out the requirements for listing on the market. On formation the new joint stock company will have 120 million shares with equal value. Part of the company's shares will be floated for public subscription at a time to be fixed by an extraordinary meeting of its general assembly.

Saudi Stock Exchange (Tadawul) (Board of Directors)

On 9/11/1428 H Corresponding to 19/11/2007 The Council of Ministers approved the board of directors of the Saudi Stock Exchange (Tadawul) for a three-year term, the board members are:

Three members from The Government:

- **1-** Mansour Al-Maiman from the Ministry of Finance.
- **2-** Abdullah A. Al Hamoudi from the Ministry of Commerce and Industry.
- **3-** Dr. Abdulrahman Al-Hamidy from the Saudi Arabian Monetary Agency.

Two members from listed joint stock companies:

- 1- Eng. Saud M. Al-Daweesh.
- 2- Taha A. Al-Kuwaiz

Four members from licensed brokers:

- 1- Dr. Fahad Al-Mubarak.
- 2- Ahmed Al-Khateeb.
- **3-** Ahmed Farid Al-Aulaqi.
- 4- Abdulrahman Yahya Al-Yahya.

Tadawul Board of Directors (Chairman & Vice Chairman) and the CEO

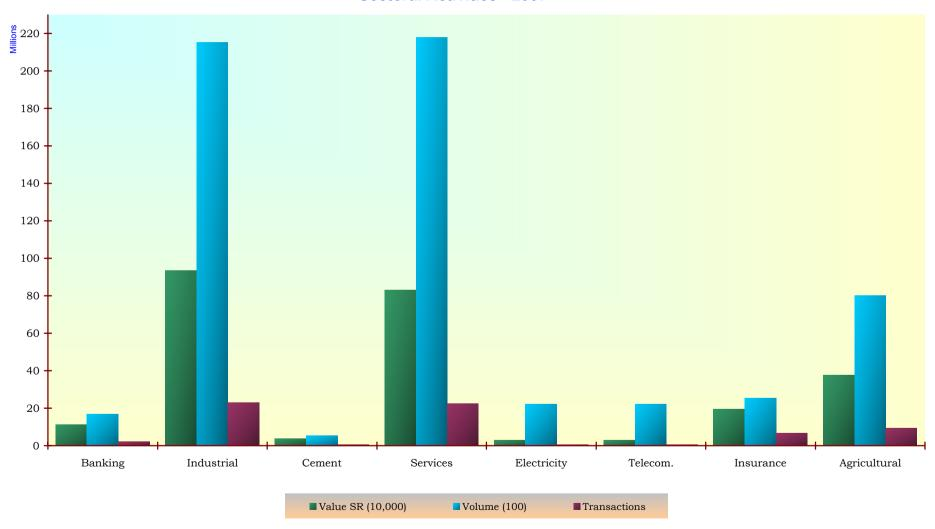
The Board of Directors of the Saudi Stock Exchange (Tadawul), held its first meeting on Monday 3rd December 2007. The Board elected Dr. Fahad Almubarak as Chairman and Mr. Taha Al-kuwaiz as Vice Chairman.

The Board appointed Mr. Abdullah Al Suweilmy as Chief Executive Officer (CEO).

Sectoral Activities - 2007

Sectors	Value Traded (SR)	% To Market	Shares Traded	% To Market	Transactions	% To Market
Banking	112,946,571,976.50	4.42%	1,689,030,062	2.87%	2,249,453	3.43%
Industrial	934,660,880,262.00	36.54%	21,531,736,512	36.58%	22,874,003	34.83%
Cement	37,658,728,908.50	1.47%	527,355,450	0.90%	678,858	1.03%
Services	831,655,630,686.25	32.52%	21,797,734,536	37.03%	22,494,502	34.26%
Electricity	29,548,005,806.50	1.16%	2,205,185,499	3.75%	517,191	0.79%
Telecom.	38,090,458,445.25	1.49%	563,512,953	0.96%	636,438	0.97%
Insurance	194,855,936,960.75	7.62%	2,528,144,853	4.30%	6,747,629	10.28%
Agricultural	378,296,316,457.00	14.79%	8,019,303,816	13.62%	9,467,426	14.42%
Market	2,557,712,529,502.75	100.00%	58,862,003,681	100.00%	65,665,500	100.00%

Sectoral Activities - 2007



Market Activities - Monthly Comparison (2007 - 2006)

Month	Value of Sh	ares Traded	% Change	Number of Sh	nares Traded	% Change	Transa	actions	%Change
IIIOITEI	2007	2006	70 Onlange	2007	2006	70 Onlange	2007	2006	//oriungo
January	183,083,186,748.25	630,920,824,949.25	-70.98%	4,977,409,292	6,400,601,837	-22.24%	5,424,818	6,587,148	-17.65%
Febraury	260,453,391,052.25	828,427,600,933.25	-68.56%	6,277,876,581	7,906,423,234	-20.60%	6,600,491	9,572,134	-31.04%
March	410,968,847,906.50	346,380,616,162.00	18.65%	8,349,967,668	3,662,735,970	127.97%	9,418,965	4,419,577	113.12%
April	263,497,815,790.25	365,453,073,593.00	-27.90%	6,035,857,792	5,027,298,577	20.06%	6,769,980	7,011,436	-3.44%
May	242,503,006,333.50	389,413,021,401.50	-37.73%	5,043,146,447	7,241,187,492	-30.35%	6,412,112	9,239,543	-30.60%
June	127,833,570,344.00	577,885,962,742.25	-77.88%	3,010,419,443	9,134,862,925	-67.04%	4,323,227	12,105,358	-64.29%
July	170,759,098,007.00	428,991,519,502.75	-60.20%	3,949,887,827	6,611,567,871	-40.26%	5,084,740	9,027,051	-43.67%
August	196,692,215,255.75	464,554,607,582.25	-57.66%	3,960,185,855	6,771,319,375	-41.52%	4,952,651	9,173,864	-46.01%
September	148,506,939,330.50	511,729,106,643.00	-70.98%	3,123,866,933	6,590,631,458	-52.60%	4,418,023	9,593,386	-53.95%
October	108,491,275,572.00	288,927,480,971.25	-62.45%	2,715,051,681	3,913,517,531	-30.62%	2,729,274	6,839,857	-60.10%
November	189,354,105,730.00	225,752,342,218.50	-16.12%	4,905,963,658	4,718,671,583	3.97%	3,790,894	6,595,717	-42.52%
December	255,569,077,432.75	203,415,190,516.25	25.64%	6,512,370,504	5,459,870,227	19.28%	5,740,325	5,930,849	-3.21%
Annual	2,557,712,529,502.75	5,261,851,347,215.25	-51.39%	58,862,003,681	73,438,688,080	-19.85%	65,665,500	96,095,920	-31.67%

Comparing Trading Statistics (2007/2006)

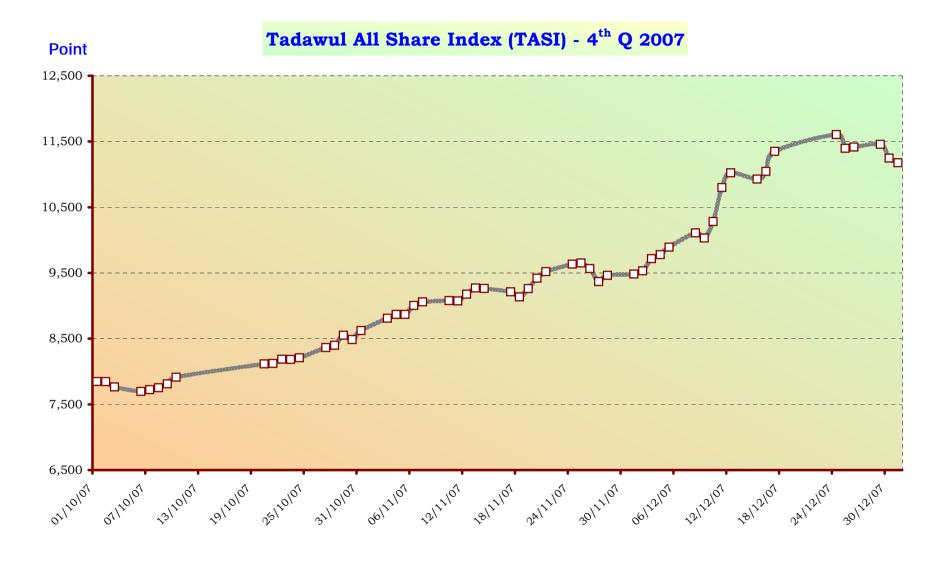
Trading Information	1 st Quarter 2007	2 nd Quarter 2007	3 rd Quarter 2007	4 th Quarter	Year 2007	Year 2006	% Change
Transactions	21,444,274	17,505,319	14,455,414	12,260,493	65,665,500	96,095,920	-31.67%
Shares Traded	19,605,253,541	14,089,423,682	11,033,940,615	14,133,385,843	58,862,003,681	73,438,688,080	-19.85%
Value Traded (SR)	854,505,425,707.00	633,834,392,467.75	515,958,252,593.25	553,414,458,734.75	2,557,712,529,502.75	5,261,851,347,215.25	-51.39%
Number of Trading Days	61	65	65	57	248	265	-
Daily Average of Transactions	351,545	269,313	222,391	215,096	264,780	362,626	-26.98%
Daily Average of Shares Traded	321,397,599	216,760,364	169,752,933	247,954,138	237,346,789	277,127,125	-14.35%
Daily Average of Values (SR)	14,008,285,667	9,751,298,346	7,937,819,271	9,709,025,592	10,313,356,974	19,856,042,820	-48.06%
Market Capitalization (SR biln)	1,193.92	1,112.63	1,329.82	1,946.35	1,946.35	1,225.86	58.77%
All Share Index (TASI)	7,666.11	6,969.72	7,833.42	11,175.96	11,175.96	7933.29	40.87%

Performance of Sectoral Indices

Sectoral Indices	2007	2006	% change
Banking Sector	30,611.69	23,367.16	31.00%
Industrial Sector	28,683.26	16,043.64	78.78%
Cement Sector	7,158.81	5,696.92	25.66%
Services Sector	2,397.36	2,044.32	17.27%
Electricity Sector	1,502.17	1,323.94	13.46%
Telecom. Sector	3,322.62	3,115.25	6.66%
Insurance Sector	2,354.58	1,456.89	61.62%
Agricultural Sector	3,979.69	3,345.90	18.94%

Tadawul All Share Index - December 2007



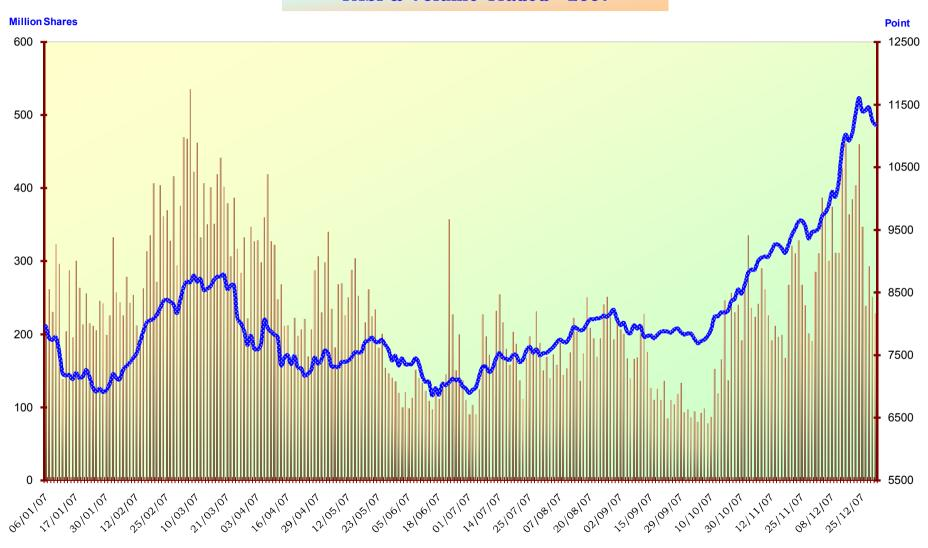


Tadawul All Share Index (TASI) - 2007





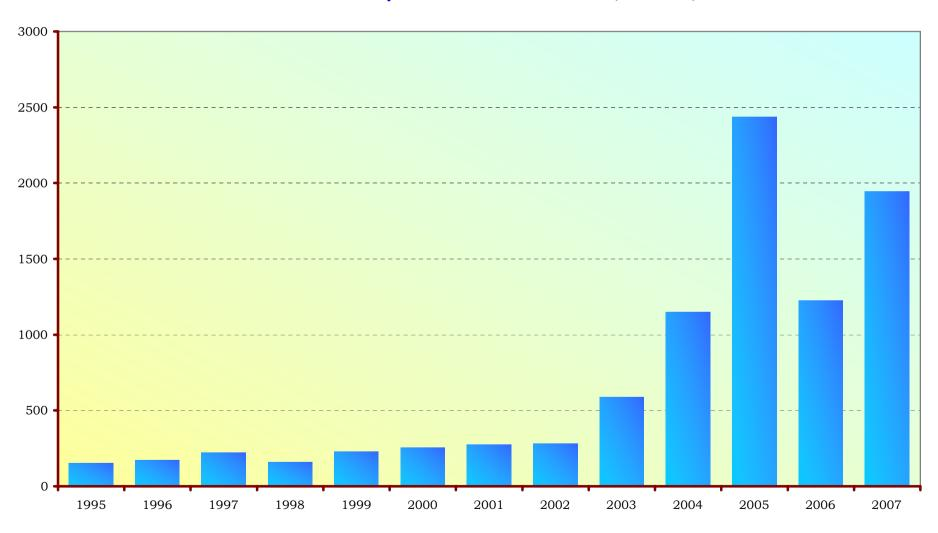
TASI & Volume Traded - 2007



Market Capitalization & Tadawul All Share Index (TASI) 1995 - 2007

Year	Market Capitalization (SR billion)	% Change	TASI	% Change
1995	153.39		1,367.60	
1996	171.98	12.12%	1,531.00	11.95%
1997	222.70	29.49%	1,957.80	27.88%
1998	159.91	-28.19%	1,413.10	-27.82%
1999	228.59	42.95%	2,028.53	43.55%
2000	254.46	11.32%	2,258.29	11.33%
2001	274.53	7.89%	2,430.11	7.61%
2002	280.73	2.26%	2,518.08	3.62%
2003	589.93	110.14%	4,437.58	76.23%
2004	1,148.60	94.70%	8,206.23	84.93%
2005	2,438.20	112.28%	16,712.64	103.66%
2006	1,225.86	-49.72%	7,933.29	-52.53%
2007	1,946.35	58.77%	11,175.96	40.87%

Market Capitalisation 1995 - 2007 (SR billion)

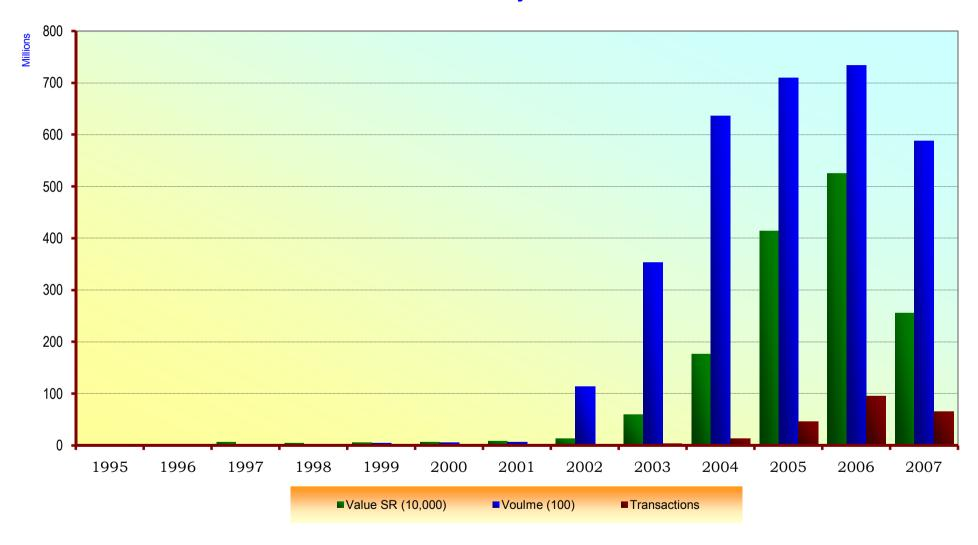


Market Activity 1995 - 2007

Years	Value Traded (SR)	% Change	Shares Traded*	% Change	Transactions	% Change
1995	23,226,589,738.00	-	116,617,939		291,742	-
1996	25,397,329,810.00	9.35%	137,832,560	18.19%	283,759	-2.74%
1997	62,060,355,885.00	144.36%	313,975,338	127.79%	460,056	62.13%
1998	51,509,159,079.00	-17.00%	294,637,204	-6.16%	376,617	-18.14%
1999	56,578,723,026.00	9.84%	527,505,706	79.04%	438,226	16.36%
2000	65,292,885,455.00	15.40%	554,913,443	5.20%	498,135	13.67%
2001	83,601,314,148.00	28.04%	691,828,307	24.67%	605,035	21.46%
2002	133,787,078,591.00	60.03%	11,430,449,001		1,033,669	70.84%
2003	596,510,039,348.50	345.87%	35,414,293,119	209.82%	3,763,403	264.08%
2004	1,773,859,050,285.50	197.37%	63,674,894,886	79.80%	13,319,523	253.92%
2005	4,138,695,670,040.50	133.32%	70,995,837,941	11.50%	46,607,951	249.92%
2006	5,261,851,347,215.25	27.14%	73,438,688,080	3.44%	96,095,920	106.18%
2007	2,557,712,529,502.75	-51.39%	58,862,003,681	-19.85%	65,665,500	-31.67%

*(1995 - 2001) not adjusted

Market Activity 1995 - 2007



Top Gainers

Company	31/12/2007	Offer Price	% Change
Malath Insurance	152.75	10.00	1427.50%
ATC	145.25	10.00	1352.50%
SAICO	140.75	10.00	1307.50%
Al - Ahlia	119.00	10.00	1090.00%
SABB Takaful	116.50	10.00	1065.00%

^{*} All were listed in 2007.

Top Losers

الشركة	31/12/2007	27/12/2006	نسبة التغير
SRMG	58.75	74.50	-21.14%
Saudi Fisheries	65.75	79.50	-17.30%
Anaam Holding	16.50	19.75	-16.46%
Aldrees	65.75	78.00	-15.71%
Al Ahsa for Dev.	33.50	34.00	-1.47%

Top Five Active Stocks - 2007

By number of transactions

Company	Transactions	% To Sector	% To Market
Al Baha	1,933,692	8.60%	2.94%
Saudi Fisheries	1,880,488	19.86%	2.86%
Emaar E.C	1,770,690	7.87%	2.70%
Thim'ar	1,555,588	6.92%	2.37%
Hail Agriculture	1,549,063	16.36%	2.36%

By number of shares traded

Company	Shares Traded	% To Sector	% To Market
Saudi Kayan	3,037,296,613	14.11%	5.16%
Saudi Electricity	2,205,185,499	100.00%	3.75%
Emaar E.C	2,046,642,213	9.39%	3.48%
Hail Agriculture	1,528,037,314	19.05%	2.60%
Qassim Agriculture	1,486,037,030	18.53%	2.52%

By value of Shares traded

Company	Value Traded - SR	% To Sector	% To Market
SABIC	78,400,379,411.75	8.39%	3.07%
Saudi Fisheries	73,433,508,980.50	19.41%	2.87%
Al Baha	67,974,609,139.50	8.17%	2.66%
Aldrees	64,576,069,108.00	7.76%	2.52%
Thim'ar	62,431,733,554.25	7.51%	2.44%

Market Activity - December 2007

Banking Sector	Transactions	Volume Traded	Value Traded
RIBL	8,454	7,009,255	640,299,722.50
BJAZ	34,965	32,688,432	2,178,732,538.50
SIBC	8,278	12,928,878	684,957,331.25
Saudi Hollandi	5,955	4,986,320	319,865,941.75
Saudi Fransi	5,218	5,583,482	576,082,583.25
SABB	3,817	2,267,592	319,866,037.50
Arab National	5,023	4,626,305	534,343,205.00
SAMBA	7,303	4,837,757	837,867,161.50
Al Rajhi	111,981	72,014,391	8,840,280,940.50
AL Bilad	81,418	98,477,878	4,023,717,302.75
Total	272,412	245,420,290	18,956,012,764.50
Industrial Sector	Transactions	Volume Traded	Value Traded
SABIC	83,963	68,786,221.00	12,865,731,619.25
SAFCO	17,506	13,793,902.00	2,614,656,867.25
SARCO	34,557	6,013,987.00	1,411,306,673.00
Ceramic	11,848	4,426,009.00	499,207,854.50
SAVOLA Group	51,735	96,318,098.00	4,437,009,849.75
Industrialization	25,133	66,059,101.00	3,202,192,246.00
Pharmaceutical	35,203	50,177,768.00	3,035,413,537.50
Gas&Industrialization	32,259	54,091,862.00	1,848,050,131.75
Gypsum	25,508	12,976,553.00	1,022,513,987.50
Food	28,505	18,345,429.00	744,559,918.00
Cables	26,444	41,340,187.00	2,149,571,743.00
Saudi Advanced	54,467	57,305,491.00	1,898,003,014.50
Saudi Industrial	35,485	42,873,690.00	1,157,468,910.75
Al Ahsa for Dev.	34,386	47,189,821.00	1,588,439,429.75
Glass	20,012	19,508,057.00	1,305,290,115.75
Amiantit	31,181	38,110,182.00	1,399,362,759.25
Alujain	15,612	23,817,409.00	1,109,060,775.00
FIPCO	31,021	12,378,979.00	1,139,661,980.00
SISCO	54,402	69,821,988.00	2,509,756,506.75
Pipes	9,618	7,433,058.00	584,668,897.25
Nama Chemicals	53,651	110,545,574.00	3,626,435,307.75
Maadaniyah	28,800	18,725,582.00	1,318,495,597.00
Saudi Chemical	32,956	64,857,932.00	2,301,222,573.00
Zamil Industrial	27,805	11,322,111.00	1,127,532,089.75
SIIG	22,645	39,553,730.00	2,364,681,090.50
Sahara Petrochemical	25,363	31,995,040.00	1,335,510,724.75
SADAFCO	36,143	28,460,627.00	1,369,715,971.00
Almarai	28,306	12,734,694.00	1,531,116,635.50
YANSAB	75,729	63,571,962.00	3,114,890,452.00
SPM Singham	17,154	8,795,663.00	652,510,346.50
Sipchem AL Babtain	82,358 31,100	50,529,740.00 6,224,302.00	2,919,311,232.00 526,106,835.75
AL Babtain APPC	21,190 30,970	23,600,284.00	1,130,672,056.75
AIAbdullatif	35,380	29,107,454.00	1,960,715,266.00
Saudi Kayan	257,809	918,061,673.00	21,427,497,950.75
SVCP	33,373	13,002,297.00	1,436,949,203.50
MESC	309,198	66,349,439.00	5,668,775,518.75
Total	1,777,675	2,248,205,896	100,334,065,667.75
Cement Sector	Transactions	Volume Traded	Value Traded
Arab Cement	6,606	2,842,196.00	252,249,167.75
Yamamah Cement	18,207	17,912,910.00	1,682,612,031.75
Saudi Cement	3,549	2,882,881.00	344,617,539.75
Qassim Cement	5,812	3,004,445.00	504,608,928.50
Southern Cement	3,809	3,237,587.00	280,768,099.50
Yanbu Cement	5,949	4,611,321.00	431,195,381.75
Eastern Cement	7,510	7,044,731.00	628,150,463.25
Tabuk Cement	22,003	29,811,357.00	1,193,654,589.00
Total	73,445	71,347,428	5,317,856,201.25
. V.W.	. 0,0	,0 , 120	0,0,000,201120

Services Sector	Transactions	Volume Traded	Value Traded
Hotels	26,938	33,083,803.00	1,346,549,895.50
Real Estate	12,922	17,344,432.00	821,172,548.00
Shipping	49,549	206,253,056.00	4,930,074,575.75
SAPTCO	85,919	194,377,100.00	3,651,986,352.75
SASCO	43,203	55,956,421.00	1,537,447,469.25
Anaam Holding	0.00	0.00	0.00
Tihama	15,730	14,985,988.00	654,895,596.25
Assir	26,632	51,102,860.00	2,166,855,783.50
Taiba	34,163	65,635,843.00	2,280,028,603.25
Makkah	52,044	89,931,206.00	3,957,831,833.75
Mubarrad	29,420	22,735,031.00	994,955,596.75
Al Baha Saudi Export	40,861 25,835	26,003,687.00 18,369,893.00	1,026,194,571.00 1,330,935,754.75
Arriyadh Development	43,275	108,106,097.00	2,653,131,617.00
Thim'ar	49,157	25,012,644.00	1,558,394,334.25
Shams	31,344	15,781,833.00	872,815,393.00
Fitaihi	33,672	29,895,988.00	1,394,700,203.00
Jarir	4,702	2,289,746.00	357,783,864.25
Aldrees	45,649	33,426,885.00	2,247,358,088.00
SRMG	14,639	13,424,073.00	732,481,670.75
Emaar E .C	159,418	272,270,113.00	6,094,409,196.50
Red Sea	33,896	8,925,061.00	643,969,396.25
AlHokair	34,477	20,427,293.00	1,187,106,016.50
Jabal Omar	1,102,282	1,105,508,164.00	26,553,933,098.50
Budget Saudi	32,667	9,226,773.00	1,119,114,574.50
SPPC	31,576	32,808,719.00	1,358,691,200.00
kingdom	117,279	399,802,901.00	5,027,453,188.00
Alkhaleej Trng	222,805	18,968,073.00	3,414,364,174.75
Dar Al Arkan	264,635	126,025,675.00	9,230,488,948.75
Total	2,664,689.00	3,017,679,358	89,145,123,544.50
Electricity Sector	Transactions	Volume Traded	Value Traded
Saudi Electricity	67,937	385,727,215	5,844,465,114.00
Total	67,937.00	385,727,215	5,844,465,114.00
Talanam Cantan	Transactions	Volume Traded	Value Traded
Telecom. Sector		Volume maded	
STC	37,701	64,562,542	5,254,910,571.00
STC Etihad Etisalat	37,701 26,824	64,562,542 21,293,310	5,254,910,571.00 1,546,308,916.25
STC Etihad Etisalat Total	37,701 26,824 64,525.00	64,562,542 21,293,310 85,855,852	5,254,910,571.00 1,546,308,916.25 6,801,219,487.25
STC Etihad Etisalat Total Insurance Sector	37,701 26,824 64,525.00 Transactions	64,562,542 21,293,310 85,855,852 Volume Traded	5,254,910,571.00 1,546,308,916.25 6,801,219,487.25 Value Traded
STC Etihad Etisalat Total Insurance Sector NCCI	37,701 26,824 64,525.00 Transactions 6,047	64,562,542 21,293,310 85,855,852 Volume Traded 4,187,574	5,254,910,571.00 1,546,308,916.25 6,801,219,487.25 Value Traded 642,708,208.00
STC Etihad Etisalat Total Insurance Sector NCCI Malath Insurance	37,701 26,824 64,525.00 Transactions 6,047 47,690	64,562,542 21,293,310 85,855,852 Volume Traded 4,187,574 12,728,183	5,254,910,571.00 1,546,308,916.25 6,801,219,487.25 Value Traded 642,708,208.00 2,039,209,919.75
STC Etihad Etisalat Total Insurance Sector NCCI Malath Insurance MEDGULF	37,701 26,824 64,525.00 Transactions 6,047 47,690 65,619	64,562,542 21,293,310 85,855,852 Volume Traded 4,187,574 12,728,183 43,454,686	5,254,910,571.00 1,546,308,916.25 6,801,219,487.25 Value Traded 642,708,208.00 2,039,209,919.75 2,508,842,540.00
STC Etihad Etisalat Total Insurance Sector NCCI Malath Insurance MEDGULF ALLIANZ SF	37,701 26,824 64,525.00 Transactions 6,047 47,690 65,619 28,764	64,562,542 21,293,310 85,855,852 Volume Traded 4,187,574 12,728,183 43,454,686 6,828,743	5,254,910,571.00 1,546,308,916.25 6,801,219,487.25 Value Traded 642,708,208.00 2,039,209,919.75 2,508,842,540.00 870,265,207.50
STC Etihad Etisalat Total Insurance Sector NCCI Malath Insurance MEDGULF	37,701 26,824 64,525.00 Transactions 6,047 47,690 65,619	64,562,542 21,293,310 85,855,852 Volume Traded 4,187,574 12,728,183 43,454,686	5,254,910,571.00 1,546,308,916.25 6,801,219,487.25 Value Traded 642,708,208.00 2,039,209,919.75 2,508,842,540.00
STC Etihad Etisalat Total Insurance Sector NCCI Malath Insurance MEDGULF ALLIANZ SF SALAMA	37,701 26,824 64,525.00 Transactions 6,047 47,690 65,619 28,764 23,870	64,562,542 21,293,310 85,855,852 Volume Traded 4,187,574 12,728,183 43,454,686 6,828,743 7,804,019	5,254,910,571.00 1,546,308,916.25 6,801,219,487.25 Value Traded 642,708,208.00 2,039,209,919.75 2,508,842,540.00 870,265,207.50 881,897,394.00
STC Etihad Etisalat Total Insurance Sector NCCI Malath Insurance MEDGULF ALLIANZ SF SALAMA Walaa Insurance	37,701 26,824 64,525.00 Transactions 6,047 47,690 65,619 28,764 23,870 26,555	64,562,542 21,293,310 85,855,852 Volume Traded 4,187,574 12,728,183 43,454,686 6,828,743 7,804,019 10,086,743 8,579,924 7,267,470	5,254,910,571.00 1,546,308,916.25 6,801,219,487.25 Value Traded 642,708,208.00 2,039,209,919.75 2,508,842,540.00 870,265,207.50 881,897,394.00 689,787,253.25
STC Etihad Etisalat Total Insurance Sector NCCI Malath Insurance MEDGULF ALLIANZ SF SALAMA Walaa Insurance Arabian Shield SABB Takaful SANAD	37,701 26,824 64,525.00 Transactions 6,047 47,690 65,619 28,764 23,870 26,555 17,746 26,080 27,578	64,562,542 21,293,310 85,855,852 Volume Traded 4,187,574 12,728,183 43,454,686 6,828,743 7,804,019 10,086,743 8,579,924 7,267,470 13,263,521	5,254,910,571.00 1,546,308,916.25 6,801,219,487.25 Value Traded 642,708,208.00 2,039,209,919.75 2,508,842,540.00 870,265,207.50 881,897,394.00 689,787,253.25 576,904,952.50 941,031,916.00 864,176,000.75
STC Etihad Etisalat Total Insurance Sector NCCI Malath Insurance MEDGULF ALLIANZ SF SALAMA Walaa Insurance Arabian Shield SABB Takaful SANAD SAICO	37,701 26,824 64,525.00 Transactions 6,047 47,690 65,619 28,764 23,870 26,555 17,746 26,080 27,578 47,594	64,562,542 21,293,310 85,855,852 Volume Traded 4,187,574 12,728,183 43,454,686 6,828,743 7,804,019 10,086,743 8,579,924 7,267,470 13,263,521 10,279,391	5,254,910,571.00 1,546,308,916.25 6,801,219,487.25 Value Traded 642,708,208.00 2,039,209,919.75 2,508,842,540.00 870,265,207.50 881,897,394.00 689,787,253.25 576,904,952.50 941,031,916.00 864,176,000.75 1,561,351,660
STC Etihad Etisalat Total Insurance Sector NCCI Malath Insurance MEDGULF ALLIANZ SF SALAMA Walaa Insurance Arabian Shield SABB Takaful SANAD SAICO Saudi Indian	37,701 26,824 64,525.00 Transactions 6,047 47,690 65,619 28,764 23,870 26,555 17,746 26,080 27,578 47,594 42,511	64,562,542 21,293,310 85,855,852 Volume Traded 4,187,574 12,728,183 43,454,686 6,828,743 7,804,019 10,086,743 8,579,924 7,267,470 13,263,521 10,279,391 11,103,191	5,254,910,571.00 1,546,308,916.25 6,801,219,487.25 Value Traded 642,708,208.00 2,039,209,919.75 2,508,842,540.00 870,265,207.50 881,897,394.00 689,787,253.25 576,904,952.50 941,031,916.00 864,176,000.75 1,561,351,660 1,224,730,477.75
STC Etihad Etisalat Total Insurance Sector NCCI Malath Insurance MEDGULF ALLIANZ SF SALAMA Walaa Insurance Arabian Shield SABB Takaful SANAD SAICO Saudi Indian Gulf Union	37,701 26,824 64,525.00 Transactions 6,047 47,690 65,619 28,764 23,870 26,555 17,746 26,080 27,578 47,594 42,511 43,805	64,562,542 21,293,310 85,855,852 Volume Traded 4,187,574 12,728,183 43,454,686 6,828,743 7,804,019 10,086,743 8,579,924 7,267,470 13,263,521 10,279,391 11,103,191 19,778,022	5,254,910,571.00 1,546,308,916.25 6,801,219,487.25 Value Traded 642,708,208.00 2,039,209,919.75 2,508,842,540.00 870,265,207.50 881,897,394.00 689,787,253.25 576,904,952.50 941,031,916.00 864,176,000.75 1,561,351,660 1,224,730,477.75 1,341,181,108.50
STC Etihad Etisalat Total Insurance Sector NCCI Malath Insurance MEDGULF ALLIANZ SF SALAMA Walaa Insurance Arabian Shield SABB Takaful SANAD SAICO Saudi Indian Gulf Union ATC	37,701 26,824 64,525.00 Transactions 6,047 47,690 65,619 28,764 23,870 26,555 17,746 26,080 27,578 47,594 42,511 43,805 20,807	64,562,542 21,293,310 85,855,852 Volume Traded 4,187,574 12,728,183 43,454,686 6,828,743 7,804,019 10,086,743 8,579,924 7,267,470 13,263,521 10,279,391 11,103,191 19,778,022 3,879,343	5,254,910,571.00 1,546,308,916.25 6,801,219,487.25 Value Traded 642,708,208.00 2,039,209,919.75 2,508,842,540.00 870,265,207.50 881,897,394.00 689,787,253.25 576,904,952.50 941,031,916.00 864,176,000.75 1,561,351,660 1,224,730,477.75 1,341,181,108.50 624,068,255.50
STC Etihad Etisalat Total Insurance Sector NCCI Malath Insurance MEDGULF ALLIANZ SF SALAMA Walaa Insurance Arabian Shield SABB Takaful SANAD SAICO Saudi Indian Gulf Union ATC AI - Ahlia	37,701 26,824 64,525.00 Transactions 6,047 47,690 65,619 28,764 23,870 26,555 17,746 26,080 27,578 47,594 42,511 43,805 20,807 52,101	64,562,542 21,293,310 85,855,852 Volume Traded 4,187,574 12,728,183 43,454,686 6,828,743 7,804,019 10,086,743 8,579,924 7,267,470 13,263,521 10,279,391 11,103,191 19,778,022 3,879,343 18,625,833	5,254,910,571.00 1,546,308,916.25 6,801,219,487.25 Value Traded 642,708,208.00 2,039,209,919.75 2,508,842,540.00 870,265,207.50 881,897,394.00 689,787,253.25 576,904,952.50 941,031,916.00 864,176,000.75 1,561,351,660 1,224,730,477.75 1,341,181,108.50 624,068,255.50 2,308,117,670.75
STC Etihad Etisalat Total Insurance Sector NCCI Malath Insurance MEDGULF ALLIANZ SF SALAMA Walaa Insurance Arabian Shield SABB Takaful SANAD SAICO Saudi Indian Gulf Union ATC AI - Ahlia ACIG	37,701 26,824 64,525.00 Transactions 6,047 47,690 65,619 28,764 23,870 26,555 17,746 26,080 27,578 47,594 42,511 43,805 20,807 52,101 51,507	64,562,542 21,293,310 85,855,852 Volume Traded 4,187,574 12,728,183 43,454,686 6,828,743 7,804,019 10,086,743 8,579,924 7,267,470 13,263,521 10,279,391 11,103,191 19,778,022 3,879,343 18,625,833 14,493,872	5,254,910,571.00 1,546,308,916.25 6,801,219,487.25 Value Traded 642,708,208.00 2,039,209,919.75 2,508,842,540.00 870,265,207.50 881,897,394.00 689,787,253.25 576,904,952.50 941,031,916.00 864,176,000.75 1,561,351,660 1,224,730,477.75 1,341,181,108.50 624,068,255.50 2,308,117,670.75 1,588,870,512.50
STC Etihad Etisalat Total Insurance Sector NCCI Malath Insurance MEDGULF ALLIANZ SF SALAMA Walaa Insurance Arabian Shield SABB Takaful SANAD SAICO Saudi Indian Gulf Union ATC AI - Ahlia	37,701 26,824 64,525.00 Transactions 6,047 47,690 65,619 28,764 23,870 26,555 17,746 26,080 27,578 47,594 42,511 43,805 20,807 52,101	64,562,542 21,293,310 85,855,852 Volume Traded 4,187,574 12,728,183 43,454,686 6,828,743 7,804,019 10,086,743 8,579,924 7,267,470 13,263,521 10,279,391 11,103,191 19,778,022 3,879,343 18,625,833	5,254,910,571.00 1,546,308,916.25 6,801,219,487.25 Value Traded 642,708,208.00 2,039,209,919.75 2,508,842,540.00 870,265,207.50 881,897,394.00 689,787,253.25 576,904,952.50 941,031,916.00 864,176,000.75 1,561,351,660 1,224,730,477.75 1,341,181,108.50 624,068,255.50 2,308,117,670.75
STC Etihad Etisalat Total Insurance Sector NCCI Malath Insurance MEDGULF ALLIANZ SF SALAMA Walaa Insurance Arabian Shield SABB Takaful SANAD SAICO Saudi Indian Gulf Union ATC AI - Ahlia ACIG Total Agricultural Sector	37,701 26,824 64,525.00 Transactions 6,047 47,690 65,619 28,764 23,870 26,555 17,746 26,080 27,578 47,594 42,511 43,805 20,807 52,101 51,507 528,274.00 Transactions	64,562,542 21,293,310 85,855,852 Volume Traded 4,187,574 12,728,183 43,454,686 6,828,743 7,804,019 10,086,743 8,579,924 7,267,470 13,263,521 10,279,391 11,103,191 19,778,022 3,879,343 18,625,833 14,493,872 192,360,515	5,254,910,571.00 1,546,308,916.25 6,801,219,487.25 Value Traded 642,708,208.00 2,039,209,919.75 2,508,842,540.00 870,265,207.50 881,897,394.00 689,787,253.25 576,904,952.50 941,031,916.00 864,176,000.75 1,561,351,660 1,224,730,477.75 1,341,181,108.50 624,068,255.50 2,308,117,670.75 1,588,870,512.50 18,663,143,076.25 Value Traded
STC Etihad Etisalat Total Insurance Sector NCCI Malath Insurance MEDGULF ALLIANZ SF SALAMA Walaa Insurance Arabian Shield SABB Takaful SANAD SAICO Saudi Indian Gulf Union ATC AI - Ahlia ACIG Total Agricultural Sector NADEC	37,701 26,824 64,525.00 Transactions 6,047 47,690 65,619 28,764 23,870 26,555 17,746 26,080 27,578 47,594 42,511 43,805 20,807 52,101 51,507 528,274.00 Transactions 21,543	64,562,542 21,293,310 85,855,852 Volume Traded 4,187,574 12,728,183 43,454,686 6,828,743 7,804,019 10,086,743 8,579,924 7,267,470 13,263,521 10,279,391 11,103,191 19,778,022 3,879,343 18,625,833 14,493,872 192,360,515 Volume Traded 20,326,816	5,254,910,571.00 1,546,308,916.25 6,801,219,487.25 Value Traded 642,708,208.00 2,039,209,919.75 2,508,842,540.00 870,265,207.50 881,897,394.00 689,787,253.25 576,904,952.50 941,031,916.00 864,176,000.75 1,561,351,660 1,224,730,477.75 1,341,181,108.50 624,068,255.50 2,308,117,670.75 1,588,870,512.50 18,663,143,076.25 Value Traded 1,377,338,563.00
STC Etihad Etisalat Total Insurance Sector NCCI Malath Insurance MEDGULF ALLIANZ SF SALAMA Walaa Insurance Arabian Shield SABB Takaful SANAD SAICO Saudi Indian Gulf Union ATC AI - Ahlia ACIG Total Agricultural Sector NADEC Qassim Agriculture	37,701 26,824 64,525.00 Transactions 6,047 47,690 65,619 28,764 23,870 26,555 17,746 26,080 27,578 47,594 42,511 43,805 20,807 52,101 51,507 528,274.00 Transactions 21,543 63,077	64,562,542 21,293,310 85,855,852 Volume Traded 4,187,574 12,728,183 43,454,686 6,828,743 7,804,019 10,086,743 8,579,924 7,267,470 13,263,521 10,279,391 11,103,191 19,778,022 3,879,343 18,625,833 14,493,872 192,360,515 Volume Traded 20,326,816 75,221,992	5,254,910,571.00 1,546,308,916.25 6,801,219,487.25 Value Traded 642,708,208.00 2,039,209,919.75 2,508,842,540.00 870,265,207.50 881,897,394.00 689,787,253.25 576,904,952.50 941,031,916.00 864,176,000.75 1,561,351,660 1,224,730,477.75 1,341,181,108.50 624,068,255.50 2,308,117,670.75 1,588,870,512.50 18,663,143,076.25 Value Traded 1,377,338,563.00 1,799,320,448.00
STC Etihad Etisalat Total Insurance Sector NCCI Malath Insurance MEDGULF ALLIANZ SF SALAMA Walaa Insurance Arabian Shield SABB Takaful SANAD SAICO Saudi Indian Gulf Union ATC AI - Ahlia ACIG Total Agricultural Sector NADEC Qassim Agriculture Hail Agriculture	37,701 26,824 64,525.00 Transactions 6,047 47,690 65,619 28,764 23,870 26,555 17,746 26,080 27,578 47,594 42,511 43,805 20,807 52,101 51,507 528,274.00 Transactions 21,543 63,077 39,221	64,562,542 21,293,310 85,855,852 Volume Traded 4,187,574 12,728,183 43,454,686 6,828,743 7,804,019 10,086,743 8,579,924 7,267,470 13,263,521 10,279,391 11,103,191 19,778,022 3,879,343 18,625,833 14,493,872 192,360,515 Volume Traded 20,326,816 75,221,992 37,377,503	5,254,910,571.00 1,546,308,916.25 6,801,219,487.25 Value Traded 642,708,208.00 2,039,209,919.75 2,508,842,540.00 870,265,207.50 881,897,394.00 689,787,253.25 576,904,952.50 941,031,916.00 864,176,000.75 1,561,351,660 1,224,730,477.75 1,341,181,108.50 624,068,255.50 2,308,117,670.75 1,588,870,512.50 18,663,143,076.25 Value Traded 1,377,338,563.00 1,799,320,448.00 1,358,365,968.75
STC Etihad Etisalat Total Insurance Sector NCCI Malath Insurance MEDGULF ALLIANZ SF SALAMA Walaa Insurance Arabian Shield SABB Takaful SANAD SAICO Saudi Indian Gulf Union ATC AI - Ahlia ACIG Total Agricultural Sector NADEC Qassim Agriculture Hail Agriculture Tabuk Agriculture	37,701 26,824 64,525.00 Transactions 6,047 47,690 65,619 28,764 23,870 26,555 17,746 26,080 27,578 47,594 42,511 43,805 20,807 52,101 51,507 528,274.00 Transactions 21,543 63,077 39,221 47,716	64,562,542 21,293,310 85,855,852 Volume Traded 4,187,574 12,728,183 43,454,686 6,828,743 7,804,019 10,086,743 8,579,924 7,267,470 13,263,521 10,279,391 11,103,191 19,778,022 3,879,343 18,625,833 14,493,872 192,360,515 Volume Traded 20,326,816 75,221,992 37,377,503 24,771,151	5,254,910,571.00 1,546,308,916.25 6,801,219,487.25 Value Traded 642,708,208.00 2,039,209,919.75 2,508,842,540.00 870,265,207.50 881,897,394.00 689,787,253.25 576,904,952.50 941,031,916.00 864,176,000.75 1,561,351,660 1,224,730,477.75 1,341,181,108.50 624,068,255.50 2,308,117,670.75 1,588,870,512.50 18,663,143,076.25 Value Traded 1,377,338,563.00 1,799,320,448.00 1,358,365,968.75 1,554,731,464.00
STC Etihad Etisalat Total Insurance Sector NCCI Malath Insurance MEDGULF ALLIANZ SF SALAMA Walaa Insurance Arabian Shield SABB Takaful SANAD SAICO Saudi Indian Gulf Union ATC AI - Ahlia ACIG Total Agricultural Sector NADEC Qassim Agriculture Hail Agriculture Saudi Fisheries	37,701 26,824 64,525.00 Transactions 6,047 47,690 65,619 28,764 23,870 26,555 17,746 26,080 27,578 47,594 42,511 43,805 20,807 52,101 51,507 528,274.00 Transactions 21,543 63,077 39,221 47,716 20,451	64,562,542 21,293,310 85,855,852 Volume Traded 4,187,574 12,728,183 43,454,686 6,828,743 7,804,019 10,086,743 8,579,924 7,267,470 13,263,521 10,279,391 11,103,191 19,778,022 3,879,343 18,625,833 14,493,872 192,360,515 Volume Traded 20,326,816 75,221,992 37,377,503 24,771,151 6,804,411	5,254,910,571.00 1,546,308,916.25 6,801,219,487.25 Value Traded 642,708,208.00 2,039,209,919.75 2,508,842,540.00 870,265,207.50 881,897,394.00 689,787,253.25 576,904,952.50 941,031,916.00 864,176,000.75 1,561,351,660 1,224,730,477.75 1,341,181,108.50 624,068,255.50 2,308,117,670.75 1,588,870,512.50 18,663,143,076.25 Value Traded 1,377,338,563.00 1,799,320,448.00 1,358,365,968.75 1,554,731,464.00 476,389,990.50
STC Etihad Etisalat Total Insurance Sector NCCI Malath Insurance MEDGULF ALLIANZ SF SALAMA Walaa Insurance Arabian Shield SABB Takaful SANAD SAICO Saudi Indian Gulf Union ATC AI - Ahlia ACIG Total Agricultural Sector NADEC Qassim Agriculture Hail Agriculture Saudi Fisheries Eastern Agriculture	37,701 26,824 64,525.00 Transactions 6,047 47,690 65,619 28,764 23,870 26,555 17,746 26,080 27,578 47,594 42,511 43,805 20,807 52,101 51,507 528,274.00 Transactions 21,543 63,077 39,221 47,716 20,451 30,928	64,562,542 21,293,310 85,855,852 Volume Traded 4,187,574 12,728,183 43,454,686 6,828,743 7,804,019 10,086,743 8,579,924 7,267,470 13,263,521 10,279,391 11,103,191 19,778,022 3,879,343 18,625,833 14,493,872 192,360,515 Volume Traded 20,326,816 75,221,992 37,377,503 24,771,151 6,804,411 15,291,385	5,254,910,571.00 1,546,308,916.25 6,801,219,487.25 Value Traded 642,708,208.00 2,039,209,919.75 2,508,842,540.00 870,265,207.50 881,897,394.00 689,787,253.25 576,904,952.50 941,031,916.00 864,176,000.75 1,561,351,660 1,224,730,477.75 1,341,181,108.50 624,068,255.50 2,308,117,670.75 1,588,870,512.50 18,663,143,076.25 Value Traded 1,377,338,563.00 1,799,320,448.00 1,358,365,968.75 1,554,731,464.00 476,389,990.50 1,074,909,291.25
STC Etihad Etisalat Total Insurance Sector NCCI Malath Insurance MEDGULF ALLIANZ SF SALAMA Walaa Insurance Arabian Shield SABB Takaful SANAD SAICO Saudi Indian Gulf Union ATC AI - Ahlia ACIG Total Agricultural Sector NADEC Qassim Agriculture Hail Agriculture Saudi Fisheries Eastern Agriculture Jouff Agriculture	37,701 26,824 64,525.00 Transactions 6,047 47,690 65,619 28,764 23,870 26,555 17,746 26,080 27,578 47,594 42,511 43,805 20,807 52,101 51,507 528,274.00 Transactions 21,543 63,077 39,221 47,716 20,451 30,928 30,144	64,562,542 21,293,310 85,855,852 Volume Traded 4,187,574 12,728,183 43,454,686 6,828,743 7,804,019 10,086,743 8,579,924 7,267,470 13,263,521 10,279,391 11,103,191 19,778,022 3,879,343 18,625,833 14,493,872 192,360,515 Volume Traded 20,326,816 75,221,992 37,377,503 24,771,151 6,804,411 15,291,385 27,720,805	5,254,910,571.00 1,546,308,916.25 6,801,219,487.25 Value Traded 642,708,208.00 2,039,209,919.75 2,508,842,540.00 870,265,207.50 881,897,394.00 689,787,253.25 576,904,952.50 941,031,916.00 864,176,000.75 1,561,351,660 1,224,730,477.75 1,341,181,108.50 624,068,255.50 2,308,117,670.75 1,588,870,512.50 18,663,143,076.25 Value Traded 1,377,338,563.00 1,799,320,448.00 1,358,365,968.75 1,554,731,464.00 476,389,990.50 1,074,909,291.25 1,290,330,599.00
STC Etihad Etisalat Total Insurance Sector NCCI Malath Insurance MEDGULF ALLIANZ SF SALAMA Walaa Insurance Arabian Shield SABB Takaful SANAD SAICO Saudi Indian Gulf Union ATC AI - Ahlia ACIG Total Agricultural Sector NADEC Qassim Agriculture Hail Agriculture Saudi Fisheries Eastern Agriculture Jouff Agriculture Bishah Agriculture	37,701 26,824 64,525.00 Transactions 6,047 47,690 65,619 28,764 23,870 26,555 17,746 26,080 27,578 47,594 42,511 43,805 20,807 52,101 51,507 528,274.00 Transactions 21,543 63,077 39,221 47,716 20,451 30,928 30,144 0.00	64,562,542 21,293,310 85,855,852 Volume Traded 4,187,574 12,728,183 43,454,686 6,828,743 7,804,019 10,086,743 8,579,924 7,267,470 13,263,521 10,279,391 11,103,191 19,778,022 3,879,343 18,625,833 14,493,872 192,360,515 Volume Traded 20,326,816 75,221,992 37,377,503 24,771,151 6,804,411 15,291,385 27,720,805 0.00	5,254,910,571.00 1,546,308,916.25 6,801,219,487.25 Value Traded 642,708,208.00 2,039,209,919.75 2,508,842,540.00 870,265,207.50 881,897,394.00 689,787,253.25 576,904,952.50 941,031,916.00 864,176,000.75 1,561,351,660 1,224,730,477.75 1,341,181,108.50 624,068,255.50 2,308,117,670.75 1,588,870,512.50 18,663,143,076.25 Value Traded 1,377,338,563.00 1,799,320,448.00 1,358,365,968.75 1,554,731,464.00 476,389,990.50 1,074,909,291.25 1,290,330,599.00 0.00
STC Etihad Etisalat Total Insurance Sector NCCI Malath Insurance MEDGULF ALLIANZ SF SALAMA Walaa Insurance Arabian Shield SABB Takaful SANAD SAICO Saudi Indian Gulf Union ATC AI - Ahlia ACIG Total Agricultural Sector NADEC Qassim Agriculture Hail Agriculture Saudi Fisheries Eastern Agriculture Jouff Agriculture Jouff Agriculture Jazan Development	37,701 26,824 64,525.00 Transactions 6,047 47,690 65,619 28,764 23,870 26,555 17,746 26,080 27,578 47,594 42,511 43,805 20,807 52,101 51,507 528,274.00 Transactions 21,543 63,077 39,221 47,716 20,451 30,928 30,144 0.00 38,288	64,562,542 21,293,310 85,855,852 Volume Traded 4,187,574 12,728,183 43,454,686 6,828,743 7,804,019 10,086,743 8,579,924 7,267,470 13,263,521 10,279,391 11,103,191 19,778,022 3,879,343 18,625,833 14,493,872 192,360,515 Volume Traded 20,326,816 75,221,992 37,377,503 24,771,151 6,804,411 15,291,385 27,720,805 0.00 58,259,887	5,254,910,571.00 1,546,308,916.25 6,801,219,487.25 Value Traded 642,708,208.00 2,039,209,919.75 2,508,842,540.00 870,265,207.50 881,897,394.00 689,787,253.25 576,904,952.50 941,031,916.00 864,176,000.75 1,561,351,660 1,224,730,477.75 1,341,181,108.50 624,068,255.50 2,308,117,670.75 1,588,870,512.50 18,663,143,076.25 Value Traded 1,377,338,563.00 1,799,320,448.00 1,358,365,968.75 1,554,731,464.00 476,389,990.50 1,074,909,291.25 1,290,330,599.00 0.00 1,575,805,252.75
STC Etihad Etisalat Total Insurance Sector NCCI Malath Insurance MEDGULF ALLIANZ SF SALAMA Walaa Insurance Arabian Shield SABB Takaful SANAD SAICO Saudi Indian Gulf Union ATC AI - Ahlia ACIG Total Agricultural Sector NADEC Qassim Agriculture Hail Agriculture Tabuk Agriculture Saudi Fisheries Eastern Agriculture Jouff Agriculture Jouff Agriculture Bishah Agriculture	37,701 26,824 64,525.00 Transactions 6,047 47,690 65,619 28,764 23,870 26,555 17,746 26,080 27,578 47,594 42,511 43,805 20,807 52,101 51,507 528,274.00 Transactions 21,543 63,077 39,221 47,716 20,451 30,928 30,144 0.00	64,562,542 21,293,310 85,855,852 Volume Traded 4,187,574 12,728,183 43,454,686 6,828,743 7,804,019 10,086,743 8,579,924 7,267,470 13,263,521 10,279,391 11,103,191 19,778,022 3,879,343 18,625,833 14,493,872 192,360,515 Volume Traded 20,326,816 75,221,992 37,377,503 24,771,151 6,804,411 15,291,385 27,720,805 0.00	5,254,910,571.00 1,546,308,916.25 6,801,219,487.25 Value Traded 642,708,208.00 2,039,209,919.75 2,508,842,540.00 870,265,207.50 881,897,394.00 689,787,253.25 576,904,952.50 941,031,916.00 864,176,000.75 1,561,351,660 1,224,730,477.75 1,341,181,108.50 624,068,255.50 2,308,117,670.75 1,588,870,512.50 18,663,143,076.25 Value Traded 1,377,338,563.00 1,799,320,448.00 1,358,365,968.75 1,554,731,464.00 476,389,990.50 1,074,909,291.25 1,290,330,599.00 0.00

Market Activity - 4th Quarter 2007

Banking Sector	Transactions	Volume Traded	Value Traded
RIBL	15,398	13,448,040	1,069,237,519.25
BJAZ	88,347	105,510,367	6,012,806,499.75
SIBC	15,771	26,346,672	1,255,169,808.25
Saudi Hollandi	11,638	10,414,399	614,945,248.75
Saudi Fransi	10,072	10,295,753	946,815,216.50
SABB	8,009	4,982,489	629,834,826.25
Arab National	8,912	9,339,869	959,573,419.25
SAMBA	13,990	9,537,119	1,475,504,993.25
Al Rajhi	219,995	162,659,169	17,746,332,243.75
AL Bilad	149,334	164,312,273	6,375,186,939.00
Total	541,466	516,846,150	37,085,406,714.00
Industrial Sector	Transactions	Volume Traded	Value Traded
SABIC	220,996	182,467,119.00	30,115,220,832.50
SAFCO	36,469	32,657,460.00	5,514,853,986.25
SARCO	82,910	14,244,770.00	3,328,212,748.75
Ceramic	29,106	11,724,430.00	1,215,684,725.25
SAVOLA Group	99,326	164,199,586.00	7,145,942,374.25
Industrialization	58,000	158,188,339.00	6,608,937,309.75
Pharmaceutical	70,195	101,369,022.00	5,694,200,864.25
Gas&Industrialization	70,829	112,508,116.00	3,634,201,004.00
Gypsum	69,474	36,534,277.00	2,702,650,769.50
Food	80,800	57,047,280.00	2,329,028,424.00
Cables	63,824	104,984,727.00	4,995,797,745.25
Saudi Advanced	156,228	170,601,618.00	5,471,722,689.50
Saudi Industrial	126,299	171,616,387.00	4,348,191,678.75
Al Ahsa for Dev.	87,080	119,051,237.00	3,902,852,988.50
Glass	55,248	53,141,895.00	3,308,285,989.75
Amiantit	105,639	135,092,164.00	4,762,317,340.75
Alujain	49,846	77,115,536.00	3,146,386,829.25
FIPCO	80,198	32,432,324.00	2,922,846,546.00
SISCO	134,700	171,805,665.00	5,921,978,311.00
Pipes	23,798	17,905,409.00	1,397,321,242.75
Nama Chemicals	151,557	305,520,250.00	9,327,552,963.00
Maadaniyah	108,425	72,421,377.00	5,070,895,504.75
Saudi Chemical	79,164	150,568,235.00	5,072,476,030.25
Zamil Industrial	44,691	21,522,768.00	2,005,290,248.75
SIIG	36,460	66,337,828.00	3,643,550,115.75
Sahara Petrochemical	69,901	88,468,387.00	3,293,519,024.25
SADAFCO Almoroi	95,395 57,479	71,765,355.00	3,395,182,600.50
Almarai YANSAB	57,478 166,877	24,213,346.00	2,725,874,072.00 5,400,301,377,25
SPM	166,877 46,906	122,280,736.00 24,149,720.00	5,499,391,377.25 1,700,468,711.75
Sipchem	46,906 194,058	148,293,666.00	7,310,726,931.25
AL Babtain	65,087	27,396,203.00	2,070,894,833.50
AL Babiairi APPC	105,371	84,893,376.00	3,788,012,353.75
AlAbdullatif	86,365	73,538,338.00	4,795,914,806.50
Saudi Kayan	553,243	2,060,237,044.00	40,423,696,636.00
SVCP	81,259	28,794,426.00	3,199,414,961.25
MESC	309,198	66,349,439.00	5,668,775,518.75
Total	3,952,400	5,361,437,855	217,458,271,089.25
Cement Sector	Transactions	Volume Traded	Value Traded
Arab Cement	13,856	7,595,994.00	596,401,034.25
Yamamah Cement	33,766	33,040,943.00	2,886,292,564.25
Saudi Cement	7,754	6,680,015.00	716,947,232.00
Qassim Cement	16,551	8,627,460.00	1,326,918,066.50
Southern Cement	7,951	7,029,786.00	572,190,098.25
Yanbu Cement	10,993	8,908,493.00	784,139,078.25
Eastern Cement	15,249	15,507,883.00	1,319,126,420.50
Tabuk Cement	38,933	55,851,392.00	2,093,503,618.50
Total	145,053	143,241,966	10,295,518,112.50
	-,	, ,	, .,,

Services Sector	Transactions	Volume Traded	Value Traded
Hotels	73,240	86,435,711.00	3,406,539,307.75
Real Estate	36,281	54,793,274.00	2,371,036,910.75
Shipping	96,139	408,564,415.00	8,732,891,271.00
SAPTCO	166,818	407,355,382.00	7,063,300,240.50
SASCO	122,850	152,218,363.00	4,110,671,279.50
Anaam Holding	0.00	0.00	0.00
Tihama	52,345	59,985,402.00	2,609,327,601.25
Assir	65,103	127,993,664.00	4,886,367,911.00
Taiba	95,165	166,723,321.00	5,401,234,689.50
Makkah Mubarrad	143,067 100,875	230,379,592.00 80,019,141.00	9,708,234,683.75 3,442,808,988.00
Al Baha	147,236	106,736,712.00	4,282,482,350.75
Saudi Export	73,716	53,149,727.00	3,904,695,304.00
Arriyadh Development	112,589	338,515,333.00	7,107,667,733.50
Thim'ar	163,729	91,663,972.00	5,593,928,380.50
Shams	122,821	71,261,632.00	3,923,968,569.00
Fitaihi	96,641	79,787,101.00	3,617,102,006.50
Jarir	10,153	4,787,560.00	736,793,801.25
Aldrees	99,834	65,805,209.00	4,302,685,528.25
SRMG	28,585	22,803,219.00	1,216,841,431.25
Emaar E .C	326,524	565,922,700.00	11,586,558,031.00
Red Sea	86,014	27,724,716.00	1,871,206,345.00
AlHokair	78,801	46,083,216.00	2,438,834,935.75
Jabal Omar	1,102,282	1,105,508,164.00	26,553,933,098.50
Budget Saudi	131,970	39,191,907.00	4,525,831,454.25
SPPC	96,219	91,530,386.00	3,764,174,450.50
kingdom	248,779	833,524,541.00	9,840,979,538.25
Alkhaleej Trng	222,805 264,635	18,968,073.00	3,414,364,174.75
Dar Al Arkan Total	4,365,216.00	126,025,675.00 5,463,458,108	9,230,488,948.75 159,644,948,964.75
Electricity Sector	Transactions	Volume Traded	Value Traded
·			
Saudi Electricity	131,374	829,337,442	11,551,649,277.50
Total	131,374.00	829,337,442	11,551,649,277.50
Telecom. Sector	Transactions	Volume Traded	Value Traded
STC	97,628	Volume Traded 157,024,420	11,929,953,572.25
STC Etihad Etisalat	97,628 56,623	Volume Traded 157,024,420 37,639,667	11,929,953,572.25 2,738,661,692.75
STC	97,628 56,623 154,251.00	Volume Traded 157,024,420	11,929,953,572.25
STC Etihad Etisalat Total Insurance Sector	97,628 56,623 154,251.00 Transactions	Volume Traded 157,024,420 37,639,667 194,664,087 Volume Traded	11,929,953,572.25 2,738,661,692.75 14,668,615,265.00 Value Traded
STC Etihad Etisalat Total Insurance Sector NCCI	97,628 56,623 154,251.00 Transactions 15,176	Volume Traded 157,024,420 37,639,667 194,664,087 Volume Traded 9,345,440	11,929,953,572.25 2,738,661,692.75 14,668,615,265.00 Value Traded 1,317,084,210.75
STC Etihad Etisalat Total Insurance Sector NCCI Malath Insurance	97,628 56,623 154,251.00 Transactions 15,176 148,038	Volume Traded 157,024,420 37,639,667 194,664,087 Volume Traded 9,345,440 39,908,217	11,929,953,572.25 2,738,661,692.75 14,668,615,265.00 Value Traded 1,317,084,210.75 5,584,006,695.50
STC Etihad Etisalat Total Insurance Sector NCCI Malath Insurance MEDGULF	97,628 56,623 154,251.00 Transactions 15,176 148,038 228,270	Volume Traded 157,024,420 37,639,667 194,664,087 Volume Traded 9,345,440 39,908,217 146,653,613	11,929,953,572.25 2,738,661,692.75 14,668,615,265.00 Value Traded 1,317,084,210.75 5,584,006,695.50 7,902,283,927.25
STC Etihad Etisalat Total Insurance Sector NCCI Malath Insurance	97,628 56,623 154,251.00 Transactions 15,176 148,038	Volume Traded 157,024,420 37,639,667 194,664,087 Volume Traded 9,345,440 39,908,217 146,653,613 21,008,422	11,929,953,572.25 2,738,661,692.75 14,668,615,265.00 Value Traded 1,317,084,210.75 5,584,006,695.50
STC Etihad Etisalat Total Insurance Sector NCCI Malath Insurance MEDGULF ALLIANZ SF	97,628 56,623 154,251.00 Transactions 15,176 148,038 228,270 85,984	Volume Traded 157,024,420 37,639,667 194,664,087 Volume Traded 9,345,440 39,908,217 146,653,613 21,008,422 33,144,361 43,484,758	11,929,953,572.25 2,738,661,692.75 14,668,615,265.00 Value Traded 1,317,084,210.75 5,584,006,695.50 7,902,283,927.25 2,541,723,260.00
STC Etihad Etisalat Total Insurance Sector NCCI Malath Insurance MEDGULF ALLIANZ SF SALAMA Walaa Insurance Arabian Shield	97,628 56,623 154,251.00 Transactions 15,176 148,038 228,270 85,984 98,949 99,424 85,597	Volume Traded 157,024,420 37,639,667 194,664,087 Volume Traded 9,345,440 39,908,217 146,653,613 21,008,422 33,144,361 43,484,758 42,186,004	11,929,953,572.25 2,738,661,692.75 14,668,615,265.00 Value Traded 1,317,084,210.75 5,584,006,695.50 7,902,283,927.25 2,541,723,260.00 3,767,948,995.00 2,927,365,900.75 2,590,454,910.25
STC Etihad Etisalat Total Insurance Sector NCCI Malath Insurance MEDGULF ALLIANZ SF SALAMA Walaa Insurance Arabian Shield SABB Takaful	97,628 56,623 154,251.00 Transactions 15,176 148,038 228,270 85,984 98,949 99,424 85,597 142,474	Volume Traded 157,024,420 37,639,667 194,664,087 Volume Traded 9,345,440 39,908,217 146,653,613 21,008,422 33,144,361 43,484,758 42,186,004 38,081,333	11,929,953,572.25 2,738,661,692.75 14,668,615,265.00 Value Traded 1,317,084,210.75 5,584,006,695.50 7,902,283,927.25 2,541,723,260.00 3,767,948,995.00 2,927,365,900.75 2,590,454,910.25 5,310,218,074.00
STC Etihad Etisalat Total Insurance Sector NCCI Malath Insurance MEDGULF ALLIANZ SF SALAMA Walaa Insurance Arabian Shield SABB Takaful SANAD	97,628 56,623 154,251.00 Transactions 15,176 148,038 228,270 85,984 98,949 99,424 85,597 142,474 108,317	Volume Traded 157,024,420 37,639,667 194,664,087 Volume Traded 9,345,440 39,908,217 146,653,613 21,008,422 33,144,361 43,484,758 42,186,004 38,081,333 52,428,994	11,929,953,572.25 2,738,661,692.75 14,668,615,265.00 Value Traded 1,317,084,210.75 5,584,006,695.50 7,902,283,927.25 2,541,723,260.00 3,767,948,995.00 2,927,365,900.75 2,590,454,910.25 5,310,218,074.00 3,227,524,812.00
STC Etihad Etisalat Total Insurance Sector NCCI Malath Insurance MEDGULF ALLIANZ SF SALAMA Walaa Insurance Arabian Shield SABB Takaful SANAD SAICO	97,628 56,623 154,251.00 Transactions 15,176 148,038 228,270 85,984 98,949 99,424 85,597 142,474 108,317 171,361	Volume Traded 157,024,420 37,639,667 194,664,087 Volume Traded 9,345,440 39,908,217 146,653,613 21,008,422 33,144,361 43,484,758 42,186,004 38,081,333 52,428,994 53,968,834	11,929,953,572.25 2,738,661,692.75 14,668,615,265.00 Value Traded 1,317,084,210.75 5,584,006,695.50 7,902,283,927.25 2,541,723,260.00 3,767,948,995.00 2,927,365,900.75 2,590,454,910.25 5,310,218,074.00 3,227,524,812.00 5,930,968,853
STC Etihad Etisalat Total Insurance Sector NCCI Malath Insurance MEDGULF ALLIANZ SF SALAMA Walaa Insurance Arabian Shield SABB Takaful SANAD SAICO Saudi Indian	97,628 56,623 154,251.00 Transactions 15,176 148,038 228,270 85,984 98,949 99,424 85,597 142,474 108,317 171,361 151,011	Volume Traded 157,024,420 37,639,667 194,664,087 Volume Traded 9,345,440 39,908,217 146,653,613 21,008,422 33,144,361 43,484,758 42,186,004 38,081,333 52,428,994 53,968,834 45,253,921	11,929,953,572.25 2,738,661,692.75 14,668,615,265.00 Value Traded 1,317,084,210.75 5,584,006,695.50 7,902,283,927.25 2,541,723,260.00 3,767,948,995.00 2,927,365,900.75 2,590,454,910.25 5,310,218,074.00 3,227,524,812.00 5,930,968,853 4,418,602,585.50
STC Etihad Etisalat Total Insurance Sector NCCI Malath Insurance MEDGULF ALLIANZ SF SALAMA Walaa Insurance Arabian Shield SABB Takaful SANAD SAICO Saudi Indian Gulf Union	97,628 56,623 154,251.00 Transactions 15,176 148,038 228,270 85,984 98,949 99,424 85,597 142,474 108,317 171,361 151,011 176,979	Volume Traded 157,024,420 37,639,667 194,664,087 Volume Traded 9,345,440 39,908,217 146,653,613 21,008,422 33,144,361 43,484,758 42,186,004 38,081,333 52,428,994 53,968,834 45,253,921 81,226,448	11,929,953,572.25 2,738,661,692.75 14,668,615,265.00 Value Traded 1,317,084,210.75 5,584,006,695.50 7,902,283,927.25 2,541,723,260.00 3,767,948,995.00 2,927,365,900.75 2,590,454,910.25 5,310,218,074.00 3,227,524,812.00 5,930,968,853 4,418,602,585.50 4,919,967,573.75
STC Etihad Etisalat Total Insurance Sector NCCI Malath Insurance MEDGULF ALLIANZ SF SALAMA Walaa Insurance Arabian Shield SABB Takaful SANAD SAICO Saudi Indian Gulf Union ATC	97,628 56,623 154,251.00 Transactions 15,176 148,038 228,270 85,984 98,949 99,424 85,597 142,474 108,317 171,361 151,011 176,979 87,005	Volume Traded 157,024,420 37,639,667 194,664,087 Volume Traded 9,345,440 39,908,217 146,653,613 21,008,422 33,144,361 43,484,758 42,186,004 38,081,333 52,428,994 53,968,834 45,253,921 81,226,448 15,882,778	11,929,953,572.25 2,738,661,692.75 14,668,615,265.00 Value Traded 1,317,084,210.75 5,584,006,695.50 7,902,283,927.25 2,541,723,260.00 3,767,948,995.00 2,927,365,900.75 2,590,454,910.25 5,310,218,074.00 3,227,524,812.00 5,930,968,853 4,418,602,585.50 4,919,967,573.75 2,624,747,228.50
STC Etihad Etisalat Total Insurance Sector NCCI Malath Insurance MEDGULF ALLIANZ SF SALAMA Walaa Insurance Arabian Shield SABB Takaful SANAD SAICO Saudi Indian Gulf Union ATC AI - Ahlia	97,628 56,623 154,251.00 Transactions 15,176 148,038 228,270 85,984 98,949 99,424 85,597 142,474 108,317 171,361 151,011 176,979 87,005 274,547	Volume Traded 157,024,420 37,639,667 194,664,087 Volume Traded 9,345,440 39,908,217 146,653,613 21,008,422 33,144,361 43,484,758 42,186,004 38,081,333 52,428,994 53,968,834 45,253,921 81,226,448 15,882,778 82,733,510	11,929,953,572.25 2,738,661,692.75 14,668,615,265.00 Value Traded 1,317,084,210.75 5,584,006,695.50 7,902,283,927.25 2,541,723,260.00 3,767,948,995.00 2,927,365,900.75 2,590,454,910.25 5,310,218,074.00 3,227,524,812.00 5,930,968,853 4,418,602,585.50 4,919,967,573.75 2,624,747,228.50 8,126,098,026.75
STC Etihad Etisalat Total Insurance Sector NCCI Malath Insurance MEDGULF ALLIANZ SF SALAMA Walaa Insurance Arabian Shield SABB Takaful SANAD SAICO Saudi Indian Gulf Union ATC AI - Ahlia ACIG	97,628 56,623 154,251.00 Transactions 15,176 148,038 228,270 85,984 98,949 99,424 85,597 142,474 108,317 171,361 151,011 176,979 87,005 274,547 202,095	Volume Traded 157,024,420 37,639,667 194,664,087 Volume Traded 9,345,440 39,908,217 146,653,613 21,008,422 33,144,361 43,484,758 42,186,004 38,081,333 52,428,994 53,968,834 45,253,921 81,226,448 15,882,778 82,733,510 58,394,799	11,929,953,572.25 2,738,661,692.75 14,668,615,265.00 Value Traded 1,317,084,210.75 5,584,006,695.50 7,902,283,927.25 2,541,723,260.00 3,767,948,995.00 2,927,365,900.75 2,590,454,910.25 5,310,218,074.00 3,227,524,812.00 5,930,968,853 4,418,602,585.50 4,919,967,573.75 2,624,747,228.50 8,126,098,026.75 6,001,938,394.50
STC Etihad Etisalat Total Insurance Sector NCCI Malath Insurance MEDGULF ALLIANZ SF SALAMA Walaa Insurance Arabian Shield SABB Takaful SANAD SAICO Saudi Indian Gulf Union ATC AI - Ahlia ACIG Total	97,628 56,623 154,251.00 Transactions 15,176 148,038 228,270 85,984 98,949 99,424 85,597 142,474 108,317 171,361 151,011 176,979 87,005 274,547 202,095 2,075,227.00	Volume Traded 157,024,420 37,639,667 194,664,087 Volume Traded 9,345,440 39,908,217 146,653,613 21,008,422 33,144,361 43,484,758 42,186,004 38,081,333 52,428,994 53,968,834 45,253,921 81,226,448 15,882,778 82,733,510 58,394,799 763,701,432	11,929,953,572.25 2,738,661,692.75 14,668,615,265.00 Value Traded 1,317,084,210.75 5,584,006,695.50 7,902,283,927.25 2,541,723,260.00 3,767,948,995.00 2,927,365,900.75 2,590,454,910.25 5,310,218,074.00 3,227,524,812.00 5,930,968,853 4,418,602,585.50 4,919,967,573.75 2,624,747,228.50 8,126,098,026.75 6,001,938,394.50 67,190,933,447.25
STC Etihad Etisalat Total Insurance Sector NCCI Malath Insurance MEDGULF ALLIANZ SF SALAMA Walaa Insurance Arabian Shield SABB Takaful SANAD SAICO Saudi Indian Gulf Union ATC AI - Ahlia ACIG Total Agricultural Sector	97,628 56,623 154,251.00 Transactions 15,176 148,038 228,270 85,984 98,949 99,424 85,597 142,474 108,317 171,361 151,011 176,979 87,005 274,547 202,095 2,075,227.00 Transactions	Volume Traded 157,024,420 37,639,667 194,664,087 Volume Traded 9,345,440 39,908,217 146,653,613 21,008,422 33,144,361 43,484,758 42,186,004 38,081,333 52,428,994 53,968,834 45,253,921 81,226,448 15,882,778 82,733,510 58,394,799 763,701,432 Volume Traded	11,929,953,572.25 2,738,661,692.75 14,668,615,265.00 Value Traded 1,317,084,210.75 5,584,006,695.50 7,902,283,927.25 2,541,723,260.00 3,767,948,995.00 2,927,365,900.75 2,590,454,910.25 5,310,218,074.00 3,227,524,812.00 5,930,968,853 4,418,602,585.50 4,919,967,573.75 2,624,747,228.50 8,126,098,026.75 6,001,938,394.50 67,190,933,447.25 Value Traded
STC Etihad Etisalat Total Insurance Sector NCCI Malath Insurance MEDGULF ALLIANZ SF SALAMA Walaa Insurance Arabian Shield SABB Takaful SANAD SAICO Saudi Indian Gulf Union ATC AI - Ahlia ACIG Total Agricultural Sector NADEC	97,628 56,623 154,251.00 Transactions 15,176 148,038 228,270 85,984 98,949 99,424 85,597 142,474 108,317 171,361 151,011 176,979 87,005 274,547 202,095 2,075,227.00 Transactions 70,568	Volume Traded 157,024,420 37,639,667 194,664,087 Volume Traded 9,345,440 39,908,217 146,653,613 21,008,422 33,144,361 43,484,758 42,186,004 38,081,333 52,428,994 53,968,834 45,253,921 81,226,448 15,882,778 82,733,510 58,394,799 763,701,432 Volume Traded 77,773,109	11,929,953,572.25 2,738,661,692.75 14,668,615,265.00 Value Traded 1,317,084,210.75 5,584,006,695.50 7,902,283,927.25 2,541,723,260.00 3,767,948,995.00 2,927,365,900.75 2,590,454,910.25 5,310,218,074.00 3,227,524,812.00 5,930,968,853 4,418,602,585.50 4,919,967,573.75 2,624,747,228.50 8,126,098,026.75 6,001,938,394.50 67,190,933,447.25 Value Traded 5,041,626,769.00
STC Etihad Etisalat Total Insurance Sector NCCI Malath Insurance MEDGULF ALLIANZ SF SALAMA Walaa Insurance Arabian Shield SABB Takaful SANAD SAICO Saudi Indian Gulf Union ATC AI - Ahlia ACIG Total Agricultural Sector NADEC Qassim Agriculture	97,628 56,623 154,251.00 Transactions 15,176 148,038 228,270 85,984 98,949 99,424 85,597 142,474 108,317 171,361 151,011 176,979 87,005 274,547 202,095 2,075,227.00 Transactions 70,568 155,209	Volume Traded 157,024,420 37,639,667 194,664,087 Volume Traded 9,345,440 39,908,217 146,653,613 21,008,422 33,144,361 43,484,758 42,186,004 38,081,333 52,428,994 53,968,834 45,253,921 81,226,448 15,882,778 82,733,510 58,394,799 763,701,432 Volume Traded 77,773,109 201,675,008	11,929,953,572.25 2,738,661,692.75 14,668,615,265.00 Value Traded 1,317,084,210.75 5,584,006,695.50 7,902,283,927.25 2,541,723,260.00 3,767,948,995.00 2,927,365,900.75 2,590,454,910.25 5,310,218,074.00 3,227,524,812.00 5,930,968,853 4,418,602,585.50 4,919,967,573.75 2,624,747,228.50 8,126,098,026.75 6,001,938,394.50 67,190,933,447.25 Value Traded 5,041,626,769.00 4,661,405,633.50
STC Etihad Etisalat Total Insurance Sector NCCI Malath Insurance MEDGULF ALLIANZ SF SALAMA Walaa Insurance Arabian Shield SABB Takaful SANAD SAICO Saudi Indian Gulf Union ATC AI - Ahlia ACIG Total Agricultural Sector NADEC Qassim Agriculture Hail Agriculture	97,628 56,623 154,251.00 Transactions 15,176 148,038 228,270 85,984 98,949 99,424 85,597 142,474 108,317 171,361 151,011 176,979 87,005 274,547 202,095 2,075,227.00 Transactions 70,568 155,209 137,019	Volume Traded 157,024,420 37,639,667 194,664,087 Volume Traded 9,345,440 39,908,217 146,653,613 21,008,422 33,144,361 43,484,758 42,186,004 38,081,333 52,428,994 53,968,834 45,253,921 81,226,448 15,882,778 82,733,510 58,394,799 763,701,432 Volume Traded 77,773,109 201,675,008 148,660,547	11,929,953,572.25 2,738,661,692.75 14,668,615,265.00 Value Traded 1,317,084,210.75 5,584,006,695.50 7,902,283,927.25 2,541,723,260.00 3,767,948,995.00 2,927,365,900.75 2,590,454,910.25 5,310,218,074.00 3,227,524,812.00 5,930,968,853 4,418,602,585.50 4,919,967,573.75 2,624,747,228.50 8,126,098,026.75 6,001,938,394.50 67,190,933,447.25 Value Traded 5,041,626,769.00 4,661,405,633.50 5,302,018,112.75
STC Etihad Etisalat Total Insurance Sector NCCI Malath Insurance MEDGULF ALLIANZ SF SALAMA Walaa Insurance Arabian Shield SABB Takaful SANAD SAICO Saudi Indian Gulf Union ATC AI - Ahlia ACIG Total Agricultural Sector NADEC Qassim Agriculture Hail Agriculture Tabuk Agriculture	97,628 56,623 154,251.00 Transactions 15,176 148,038 228,270 85,984 98,949 99,424 85,597 142,474 108,317 171,361 151,011 176,979 87,005 274,547 202,095 2,075,227.00 Transactions 70,568 155,209 137,019 183,314	Volume Traded 157,024,420 37,639,667 194,664,087 Volume Traded 9,345,440 39,908,217 146,653,613 21,008,422 33,144,361 43,484,758 42,186,004 38,081,333 52,428,994 53,968,834 45,253,921 81,226,448 15,882,778 82,733,510 58,394,799 763,701,432 Volume Traded 77,773,109 201,675,008 148,660,547 117,501,933	11,929,953,572.25 2,738,661,692.75 14,668,615,265.00 Value Traded 1,317,084,210.75 5,584,006,695.50 7,902,283,927.25 2,541,723,260.00 3,767,948,995.00 2,927,365,900.75 2,590,454,910.25 5,310,218,074.00 3,227,524,812.00 5,930,968,853 4,418,602,585.50 4,919,967,573.75 2,624,747,228.50 8,126,098,026.75 6,001,938,394.50 67,190,933,447.25 Value Traded 5,041,626,769.00 4,661,405,633.50 5,302,018,112.75 7,681,469,946.50
STC Etihad Etisalat Total Insurance Sector NCCI Malath Insurance MEDGULF ALLIANZ SF SALAMA Walaa Insurance Arabian Shield SABB Takaful SANAD SAICO Saudi Indian Gulf Union ATC AI - Ahlia ACIG Total Agricultural Sector NADEC Qassim Agriculture Hail Agriculture Saudi Fisheries	97,628 56,623 154,251.00 Transactions 15,176 148,038 228,270 85,984 98,949 99,424 85,597 142,474 108,317 171,361 151,011 176,979 87,005 274,547 202,095 2,075,227.00 Transactions 70,568 155,209 137,019 183,314 65,409	Volume Traded 157,024,420 37,639,667 194,664,087 Volume Traded 9,345,440 39,908,217 146,653,613 21,008,422 33,144,361 43,484,758 42,186,004 38,081,333 52,428,994 53,968,834 45,253,921 81,226,448 15,882,778 82,733,510 58,394,799 763,701,432 Volume Traded 77,773,109 201,675,008 148,660,547 117,501,933 21,348,582	11,929,953,572.25 2,738,661,692.75 14,668,615,265.00 Value Traded 1,317,084,210.75 5,584,006,695.50 7,902,283,927.25 2,541,723,260.00 3,767,948,995.00 2,927,365,900.75 2,590,454,910.25 5,310,218,074.00 3,227,524,812.00 5,930,968,853 4,418,602,585.50 4,919,967,573.75 2,624,747,228.50 8,126,098,026.75 6,001,938,394.50 67,190,933,447.25 Value Traded 5,041,626,769.00 4,661,405,633.50 5,302,018,112.75 7,681,469,946.50 1,538,271,030.50
STC Etihad Etisalat Total Insurance Sector NCCI Malath Insurance MEDGULF ALLIANZ SF SALAMA Walaa Insurance Arabian Shield SABB Takaful SANAD SAICO Saudi Indian Gulf Union ATC AI - Ahlia ACIG Total Agricultural Sector NADEC Qassim Agriculture Hail Agriculture Saudi Fisheries Eastern Agriculture	97,628 56,623 154,251.00 Transactions 15,176 148,038 228,270 85,984 98,949 99,424 85,597 142,474 108,317 171,361 151,011 176,979 87,005 274,547 202,095 2,075,227.00 Transactions 70,568 155,209 137,019 183,314 65,409 82,331	Volume Traded 157,024,420 37,639,667 194,664,087 Volume Traded 9,345,440 39,908,217 146,653,613 21,008,422 33,144,361 43,484,758 42,186,004 38,081,333 52,428,994 53,968,834 45,253,921 81,226,448 15,882,778 82,733,510 58,394,799 763,701,432 Volume Traded 77,773,109 201,675,008 148,660,547 117,501,933 21,348,582 40,543,350	11,929,953,572.25 2,738,661,692.75 14,668,615,265.00 Value Traded 1,317,084,210.75 5,584,006,695.50 7,902,283,927.25 2,541,723,260.00 3,767,948,995.00 2,927,365,900.75 2,590,454,910.25 5,310,218,074.00 3,227,524,812.00 5,930,968,853 4,418,602,585.50 4,919,967,573.75 2,624,747,228.50 8,126,098,026.75 6,001,938,394.50 67,190,933,447.25 Value Traded 5,041,626,769.00 4,661,405,633.50 5,302,018,112.75 7,681,469,946.50 1,538,271,030.50 2,910,437,577.75
STC Etihad Etisalat Total Insurance Sector NCCI Malath Insurance MEDGULF ALLIANZ SF SALAMA Walaa Insurance Arabian Shield SABB Takaful SANAD SAICO Saudi Indian Gulf Union ATC AI - Ahlia ACIG Total Agricultural Sector NADEC Qassim Agriculture Hail Agriculture Saudi Fisheries Eastern Agriculture Jouff Agriculture	97,628 56,623 154,251.00 Transactions 15,176 148,038 228,270 85,984 98,949 99,424 85,597 142,474 108,317 171,361 151,011 176,979 87,005 274,547 202,095 2,075,227.00 Transactions 70,568 155,209 137,019 183,314 65,409 82,331 89,765	Volume Traded 157,024,420 37,639,667 194,664,087 Volume Traded 9,345,440 39,908,217 146,653,613 21,008,422 33,144,361 43,484,758 42,186,004 38,081,333 52,428,994 53,968,834 45,253,921 81,226,448 15,882,778 82,733,510 58,394,799 763,701,432 Volume Traded 77,773,109 201,675,008 148,660,547 117,501,933 21,348,582 40,543,350 94,961,493	11,929,953,572.25 2,738,661,692.75 14,668,615,265.00 Value Traded 1,317,084,210.75 5,584,006,695.50 7,902,283,927.25 2,541,723,260.00 3,767,948,995.00 2,927,365,900.75 2,590,454,910.25 5,310,218,074.00 3,227,524,812.00 5,930,968,853 4,418,602,585.50 4,919,967,573.75 2,624,747,228.50 8,126,098,026.75 6,001,938,394.50 67,190,933,447.25 Value Traded 5,041,626,769.00 4,661,405,633.50 5,302,018,112.75 7,681,469,946.50 1,538,271,030.50 2,910,437,577.75 4,218,720,365.50
STC Etihad Etisalat Total Insurance Sector NCCI Malath Insurance MEDGULF ALLIANZ SF SALAMA Walaa Insurance Arabian Shield SABB Takaful SANAD SAICO Saudi Indian Gulf Union ATC AI - Ahlia ACIG Total Agricultural Sector NADEC Qassim Agriculture Hail Agriculture Tabuk Agriculture Saudi Fisheries Eastern Agriculture Jouff Agriculture Jouff Agriculture Bishah Agriculture	97,628 56,623 154,251.00 Transactions 15,176 148,038 228,270 85,984 98,949 99,424 85,597 142,474 108,317 171,361 151,011 176,979 87,005 274,547 202,095 2,075,227.00 Transactions 70,568 155,209 137,019 183,314 65,409 82,331 89,765 0.00	Volume Traded 157,024,420 37,639,667 194,664,087 Volume Traded 9,345,440 39,908,217 146,653,613 21,008,422 33,144,361 43,484,758 42,186,004 38,081,333 52,428,994 53,968,834 45,253,921 81,226,448 15,882,778 82,733,510 58,394,799 763,701,432 Volume Traded 77,773,109 201,675,008 148,660,547 117,501,933 21,348,582 40,543,350 94,961,493 0.00	11,929,953,572.25 2,738,661,692.75 14,668,615,265.00 Value Traded 1,317,084,210.75 5,584,006,695.50 7,902,283,927.25 2,541,723,260.00 3,767,948,995.00 2,927,365,900.75 2,590,454,910.25 5,310,218,074.00 3,227,524,812.00 5,930,968,853 4,418,602,585.50 4,919,967,573.75 2,624,747,228.50 8,126,098,026.75 6,001,938,394.50 67,190,933,447.25 Value Traded 5,041,626,769.00 4,661,405,633.50 5,302,018,112.75 7,681,469,946.50 1,538,271,030.50 2,910,437,577.75 4,218,720,365.50 0.00
STC Etihad Etisalat Total Insurance Sector NCCI Malath Insurance MEDGULF ALLIANZ SF SALAMA Walaa Insurance Arabian Shield SABB Takaful SANAD SAICO Saudi Indian Gulf Union ATC AI - Ahlia ACIG Total Agricultural Sector NADEC Qassim Agriculture Hail Agriculture Saudi Fisheries Eastern Agriculture Jouff Agriculture	97,628 56,623 154,251.00 Transactions 15,176 148,038 228,270 85,984 98,949 99,424 85,597 142,474 108,317 171,361 151,011 176,979 87,005 274,547 202,095 2,075,227.00 Transactions 70,568 155,209 137,019 183,314 65,409 82,331 89,765	Volume Traded 157,024,420 37,639,667 194,664,087 Volume Traded 9,345,440 39,908,217 146,653,613 21,008,422 33,144,361 43,484,758 42,186,004 38,081,333 52,428,994 53,968,834 45,253,921 81,226,448 15,882,778 82,733,510 58,394,799 763,701,432 Volume Traded 77,773,109 201,675,008 148,660,547 117,501,933 21,348,582 40,543,350 94,961,493	11,929,953,572.25 2,738,661,692.75 14,668,615,265.00 Value Traded 1,317,084,210.75 5,584,006,695.50 7,902,283,927.25 2,541,723,260.00 3,767,948,995.00 2,927,365,900.75 2,590,454,910.25 5,310,218,074.00 3,227,524,812.00 5,930,968,853 4,418,602,585.50 4,919,967,573.75 2,624,747,228.50 8,126,098,026.75 6,001,938,394.50 67,190,933,447.25 Value Traded 5,041,626,769.00 4,661,405,633.50 5,302,018,112.75 7,681,469,946.50 1,538,271,030.50 2,910,437,577.75 4,218,720,365.50
STC Etihad Etisalat Total Insurance Sector NCCI Malath Insurance MEDGULF ALLIANZ SF SALAMA Walaa Insurance Arabian Shield SABB Takaful SANAD SAICO Saudi Indian Gulf Union ATC AI - Ahlia ACIG Total Agricultural Sector NADEC Qassim Agriculture Hail Agriculture Tabuk Agriculture Saudi Fisheries Eastern Agriculture Jouff Agriculture Jouff Agriculture Jazan Development	97,628 56,623 154,251.00 Transactions 15,176 148,038 228,270 85,984 98,949 99,424 85,597 142,474 108,317 171,361 151,011 176,979 87,005 274,547 202,095 2,075,227.00 Transactions 70,568 155,209 137,019 183,314 65,409 82,331 89,765 0.00 111,891	Volume Traded 157,024,420 37,639,667 194,664,087 Volume Traded 9,345,440 39,908,217 146,653,613 21,008,422 33,144,361 43,484,758 42,186,004 38,081,333 52,428,994 53,968,834 45,253,921 81,226,448 15,882,778 82,733,510 58,394,799 763,701,432 Volume Traded 77,773,109 201,675,008 148,660,547 117,501,933 21,348,582 40,543,350 94,961,493 0.00 158,234,781	11,929,953,572.25 2,738,661,692.75 14,668,615,265.00 Value Traded 1,317,084,210.75 5,584,006,695.50 7,902,283,927.25 2,541,723,260.00 3,767,948,995.00 2,927,365,900.75 2,590,454,910.25 5,310,218,074.00 3,227,524,812.00 5,930,968,853 4,418,602,585.50 4,919,967,573.75 2,624,747,228.50 8,126,098,026.75 6,001,938,394.50 67,190,933,447.25 Value Traded 5,041,626,769.00 4,661,405,633.50 5,302,018,112.75 7,681,469,946.50 1,538,271,030.50 2,910,437,577.75 4,218,720,365.50 0.00 4,165,166,429.00

Market Activity - 2007

Banking Sector	Transactions	Volume Traded	Value Traded
RIBL BJAZ	48,199 338,861	40,649,515 350,854,546	2,584,544,348.00 20,310,775,514.75
SIBC	57,643	71,028,898	3,148,078,226.75
Saudi Hollandi	36,416	25,010,361	1,334,133,303.25
Saudi Fransi	36,629	36,549,695	2,737,787,144.50
SABB	27,016	14,215,415	1,562,819,638.25
Arab National	28,078	24,491,322	2,055,480,839.00
SAMBA	80,021	46,129,177	6,396,186,898.25
Al Rajhi	961,798	567,918,777	54,364,081,509.50
AL Bilad	634,792	512,182,356	18,452,684,554.25
Total	2,249,453	1,689,030,062	112,946,571,976.50
Industrial Sector	Transactions	Volume Traded	Value Traded
SABIC	828,096	585,728,825.00	78,400,379,411.75
SAFCO	108,617	91,365,831.00	13,075,876,887.75
SARCO	496,134	76,541,891.00	18,818,078,210.00
Ceramic	281,144	164,429,642.00	12,067,913,923.75
SAVOLA Group	420,115	465,967,186.00	20,316,967,484.25
Industrialization	235,644	485,501,020.00	18,209,622,963.00
Pharmaceutical	394,665	436,928,008.00	23,873,383,898.75
Gas&Industrialization	457,073	579,185,877.00	19,232,859,771.25
Gypsum	374,255	169,540,786.00	13,692,678,995.00
Food	1,360,686	1,061,303,218.00	49,298,558,884.25
Cables	279,025	424,909,887.00	16,881,029,526.00
Saudi Advanced	1,078,883	965,269,027.00	34,960,771,273.50
Saudi Industrial	764,918	945,863,271.00	21,894,817,212.25
Al Ahsa for Dev.	681,521	814,618,447.00	28,328,328,259.75
Glass Amiantit	425,985	413,390,974.00	19,957,155,772.00
Alujain	428,383 386,626	555,318,462.00 636,286,454.00	15,365,870,702.50 16,653,811,150.75
FIPCO	815,573	353,490,361.00	31,649,705,211.50
SISCO	1,131,220	1,109,452,763.00	40,082,894,263.50
Pipes	326,822	300,023,958.00	18,070,474,127.00
Nama Chemicals	908,856	1,444,578,534.00	36,086,498,235.75
Maadaniyah	856,114	545,530,974.00	36,062,448,275.00
Saudi Chemical	345,487	577,726,329.00	18,802,438,958.75
Zamil Industrial	144,456	71,089,968.00	5,932,761,333.25
SIIG	130,516	209,010,730.00	9,083,180,975.00
Sahara Petrochemical	267,892	308,135,080.00	9,362,447,938.50
SADAFCO	767,079	625,484,204.00	28,070,198,361.00
Almarai	257,743	114,128,592.00	10,293,111,310.75
YANSAB	627,667	328,383,155.00	11,499,777,871.25
SPM	528,937	252,329,114.00	18,120,299,881.25
Sipchem	1,126,249	595,362,853.00	26,053,339,830.00
AL Babtain	955,227	478,067,321.00	39,284,617,117.00
APPC AlAbdullatif	1,356,869 1,065,021	1,193,050,919.00 835,028,776.00	30,429,636,309.50 57,522,504,421.00
Saudi Kayan	1,311,603	3,037,296,613.00	52,454,697,161.00
SVCP	639,704	215,068,023.00	29,102,968,835.75
MESC	309,198	66,349,439.00	5,668,775,518.75
Total	22,874,003	21,531,736,512	934,660,880,262.00
Cement Sector	Transactions	Volume Traded	Value Traded
Arab Cement	103,085	70,964,390.00	4,767,563,397.75
Yamamah Cement	124,552	102,851,313.00	8,626,147,173.00
Saudi Cement	39,729	26,093,590.00	2,469,897,726.75
Qassim Cement	132,911	50,065,777.00	7,216,819,734.00
Southern Cement	31,463	25,856,639.00	1,968,025,476.75
Yanbu Cement	50,709	34,566,465.00	2,643,985,648.50
Eastern Cement	59,975	49,965,989.00	3,876,889,002.00
Tabuk Cement	136,434	166,991,287.00	6,089,400,749.75
Total	678,858	527,355,450	37,658,728,908.50

Services Sector	Transactions	Volume Traded	Value Traded
Hotels	825,805	843,310,385.00	31,774,515,364.75
Real Estate	506,712	617,252,166.00	23,913,546,529.50
Shipping	358,549	1,067,846,678.00	21,386,755,076.00
SAPTCO	607,616	1,152,478,555.00	19,432,245,800.00
SASCO	968,168	1,010,302,939.00	26,282,820,583.25
Anaam Holding	137,227.00	222,891,800.00	4,680,234,350.75
Tihama Assir	813,401 445,167	808,402,746.00 621,317,393.00	38,915,643,345.00 24,329,402,317.00
Taiba	445,916	635,314,306.00	17,050,642,395.25
Makkah	692,852	812,035,502.00	33,091,963,473.25
Mubarrad	1,418,602	1,173,638,567.00	53,412,934,897.50
Al Baha	1,933,692	1,450,866,205.00	67,974,609,139.50
Saudi Export	640,948	510,482,685.00	31,859,547,158.50
Arriyadh Development	623,392	1,135,382,697.00	22,439,307,170.75
Thim'ar	1,555,588	957,703,109.00	62,431,733,554.25
Shams	1,452,693	1,041,725,042.00	61,838,706,818.75
Fitaihi	746,113	812,384,024.00	27,999,002,678.25
Jarir	51,186	17,448,614.00	2,573,778,109.00
Aldrees SRMG	1,286,291	806,755,204.00	64,576,069,108.00
SRIVIG Emaar E .C	188,957 1,770,690	123,701,999.00 2,046,642,213.00	7,251,031,342.00 37,656,695,414.50
Red Sea	930,879	420,358,091.00	30,717,258,423.25
AlHokair	966,211	729,379,327.00	40,701,479,580.25
Jabal Omar	1,102,282	1,105,508,164.00	26,553,933,098.50
Budget Saudi	454,234	87,546,865.00	11,709,641,830.00
SPPC	580,351	330,195,305.00	15,334,058,300.75
kingdom	503,540	1,111,870,207.00	13,123,221,704.25
Alkhaleej Trng	222,805	18,968,073.00	3,414,364,174.75
Dar Al Arkan	264,635	126,025,675.00	9,230,488,948.75
Total	22,494,502.00	21,797,734,536	831,655,630,686.25
Electricity Sector	Transactions	Volume Traded	Value Traded
Saudi Electricity	517,191	2,205,185,499	29,548,005,806.50
Total	517,191.00	2,205,185,499	29,548,005,806.50
Telecom. Sector	Transactions	Volume Traded	Value Traded
STC	358,252	Volume Traded 401,155,929 162,357,024	Value Traded 28,569,865,457.00 9,520,592,988.25
		401,155,929	28,569,865,457.00
STC Etihad Etisalat	358,252 278,186	401,155,929 162,357,024	28,569,865,457.00 9,520,592,988.25
STC Etihad Etisalat Total	358,252 278,186 636,438.00	401,155,929 162,357,024 563,512,953	28,569,865,457.00 9,520,592,988.25 38,090,458,445.25
STC Etihad Etisalat Total Insurance Sector	358,252 278,186 636,438.00 Transactions 62,584 734,379	401,155,929 162,357,024 563,512,953 Volume Traded 37,270,907 287,219,061	28,569,865,457.00 9,520,592,988.25 38,090,458,445.25 Value Traded 4,523,160,404.75 19,415,660,797.25
STC Etihad Etisalat Total Insurance Sector NCCI Malath Insurance MEDGULF	358,252 278,186 636,438.00 Transactions 62,584 734,379 1,024,873	401,155,929 162,357,024 563,512,953 Volume Traded 37,270,907 287,219,061 580,401,787	28,569,865,457.00 9,520,592,988.25 38,090,458,445.25 Value Traded 4,523,160,404.75 19,415,660,797.25 26,390,728,227.50
STC Etihad Etisalat Total Insurance Sector NCCI Malath Insurance MEDGULF ALLIANZ SF	358,252 278,186 636,438.00 Transactions 62,584 734,379 1,024,873 353,651	401,155,929 162,357,024 563,512,953 Volume Traded 37,270,907 287,219,061 580,401,787 74,528,563	28,569,865,457.00 9,520,592,988.25 38,090,458,445.25 Value Traded 4,523,160,404.75 19,415,660,797.25 26,390,728,227.50 11,483,873,905.25
STC Etihad Etisalat Total Insurance Sector NCCI Malath Insurance MEDGULF ALLIANZ SF SALAMA	358,252 278,186 636,438.00 Transactions 62,584 734,379 1,024,873 353,651 558,312	401,155,929 162,357,024 563,512,953 Volume Traded 37,270,907 287,219,061 580,401,787 74,528,563 249,677,313	28,569,865,457.00 9,520,592,988.25 38,090,458,445.25 Value Traded 4,523,160,404.75 19,415,660,797.25 26,390,728,227.50 11,483,873,905.25 24,195,933,581.50
STC Etihad Etisalat Total Insurance Sector NCCI Malath Insurance MEDGULF ALLIANZ SF SALAMA Walaa Insurance	358,252 278,186 636,438.00 Transactions 62,584 734,379 1,024,873 353,651 558,312 455,808	401,155,929 162,357,024 563,512,953 Volume Traded 37,270,907 287,219,061 580,401,787 74,528,563 249,677,313 212,630,591	28,569,865,457.00 9,520,592,988.25 38,090,458,445.25 Value Traded 4,523,160,404.75 19,415,660,797.25 26,390,728,227.50 11,483,873,905.25 24,195,933,581.50 13,367,506,033.75
STC Etihad Etisalat Total Insurance Sector NCCI Malath Insurance MEDGULF ALLIANZ SF SALAMA Walaa Insurance Arabian Shield	358,252 278,186 636,438.00 Transactions 62,584 734,379 1,024,873 353,651 558,312 455,808 584,194	401,155,929 162,357,024 563,512,953 Volume Traded 37,270,907 287,219,061 580,401,787 74,528,563 249,677,313 212,630,591 264,690,506	28,569,865,457.00 9,520,592,988.25 38,090,458,445.25 Value Traded 4,523,160,404.75 19,415,660,797.25 26,390,728,227.50 11,483,873,905.25 24,195,933,581.50 13,367,506,033.75 17,091,874,120.75
STC Etihad Etisalat Total Insurance Sector NCCI Malath Insurance MEDGULF ALLIANZ SF SALAMA Walaa Insurance Arabian Shield SABB Takaful	358,252 278,186 636,438.00 Transactions 62,584 734,379 1,024,873 353,651 558,312 455,808 584,194 527,461	401,155,929 162,357,024 563,512,953 Volume Traded 37,270,907 287,219,061 580,401,787 74,528,563 249,677,313 212,630,591 264,690,506 123,685,307	28,569,865,457.00 9,520,592,988.25 38,090,458,445.25 Value Traded 4,523,160,404.75 19,415,660,797.25 26,390,728,227.50 11,483,873,905.25 24,195,933,581.50 13,367,506,033.75 17,091,874,120.75 16,719,228,659.00
STC Etihad Etisalat Total Insurance Sector NCCI Malath Insurance MEDGULF ALLIANZ SF SALAMA Walaa Insurance Arabian Shield SABB Takaful SANAD	358,252 278,186 636,438.00 Transactions 62,584 734,379 1,024,873 353,651 558,312 455,808 584,194 527,461 493,634	401,155,929 162,357,024 563,512,953 Volume Traded 37,270,907 287,219,061 580,401,787 74,528,563 249,677,313 212,630,591 264,690,506 123,685,307 210,218,814	28,569,865,457.00 9,520,592,988.25 38,090,458,445.25 Value Traded 4,523,160,404.75 19,415,660,797.25 26,390,728,227.50 11,483,873,905.25 24,195,933,581.50 13,367,506,033.75 17,091,874,120.75 16,719,228,659.00 12,937,517,087.75
STC Etihad Etisalat Total Insurance Sector NCCI Malath Insurance MEDGULF ALLIANZ SF SALAMA Walaa Insurance Arabian Shield SABB Takaful SANAD SAICO	358,252 278,186 636,438.00 Transactions 62,584 734,379 1,024,873 353,651 558,312 455,808 584,194 527,461 493,634 341,301	401,155,929 162,357,024 563,512,953 Volume Traded 37,270,907 287,219,061 580,401,787 74,528,563 249,677,313 212,630,591 264,690,506 123,685,307 210,218,814 77,111,280	28,569,865,457.00 9,520,592,988.25 38,090,458,445.25 Value Traded 4,523,160,404.75 19,415,660,797.25 26,390,728,227.50 11,483,873,905.25 24,195,933,581.50 13,367,506,033.75 17,091,874,120.75 16,719,228,659.00 12,937,517,087.75 8,519,406,065
STC Etihad Etisalat Total Insurance Sector NCCI Malath Insurance MEDGULF ALLIANZ SF SALAMA Walaa Insurance Arabian Shield SABB Takaful SANAD	358,252 278,186 636,438.00 Transactions 62,584 734,379 1,024,873 353,651 558,312 455,808 584,194 527,461 493,634	401,155,929 162,357,024 563,512,953 Volume Traded 37,270,907 287,219,061 580,401,787 74,528,563 249,677,313 212,630,591 264,690,506 123,685,307 210,218,814	28,569,865,457.00 9,520,592,988.25 38,090,458,445.25 Value Traded 4,523,160,404.75 19,415,660,797.25 26,390,728,227.50 11,483,873,905.25 24,195,933,581.50 13,367,506,033.75 17,091,874,120.75 16,719,228,659.00 12,937,517,087.75
STC Etihad Etisalat Total Insurance Sector NCCI Malath Insurance MEDGULF ALLIANZ SF SALAMA Walaa Insurance Arabian Shield SABB Takaful SANAD SAICO Saudi Indian	358,252 278,186 636,438.00 Transactions 62,584 734,379 1,024,873 353,651 558,312 455,808 584,194 527,461 493,634 341,301 324,128	401,155,929 162,357,024 563,512,953 Volume Traded 37,270,907 287,219,061 580,401,787 74,528,563 249,677,313 212,630,591 264,690,506 123,685,307 210,218,814 77,111,280 72,027,968	28,569,865,457.00 9,520,592,988.25 38,090,458,445.25 Value Traded 4,523,160,404.75 19,415,660,797.25 26,390,728,227.50 11,483,873,905.25 24,195,933,581.50 13,367,506,033.75 17,091,874,120.75 16,719,228,659.00 12,937,517,087.75 8,519,406,065 7,447,764,008.75
STC Etihad Etisalat Total Insurance Sector NCCI Malath Insurance MEDGULF ALLIANZ SF SALAMA Walaa Insurance Arabian Shield SABB Takaful SANAD SAICO Saudi Indian Gulf Union ATC AI - Ahlia	358,252 278,186 636,438.00 Transactions 62,584 734,379 1,024,873 353,651 558,312 455,808 584,194 527,461 493,634 341,301 324,128 379,179 256,336 274,547	401,155,929 162,357,024 563,512,953 Volume Traded 37,270,907 287,219,061 580,401,787 74,528,563 249,677,313 212,630,591 264,690,506 123,685,307 210,218,814 77,111,280 72,027,968 129,635,335 35,105,152 82,733,510	28,569,865,457.00 9,520,592,988.25 38,090,458,445.25 Value Traded 4,523,160,404.75 19,415,660,797.25 26,390,728,227.50 11,483,873,905.25 24,195,933,581.50 13,367,506,033.75 17,091,874,120.75 16,719,228,659.00 12,937,517,087.75 8,519,406,065 7,447,764,008.75 8,384,336,113.00 6,551,585,184.50 8,126,098,026.75
STC Etihad Etisalat Total Insurance Sector NCCI Malath Insurance MEDGULF ALLIANZ SF SALAMA Walaa Insurance Arabian Shield SABB Takaful SANAD SAICO Saudi Indian Gulf Union ATC AI - Ahlia ACIG	358,252 278,186 636,438.00 Transactions 62,584 734,379 1,024,873 353,651 558,312 455,808 584,194 527,461 493,634 341,301 324,128 379,179 256,336 274,547 377,242	401,155,929 162,357,024 563,512,953 Volume Traded 37,270,907 287,219,061 580,401,787 74,528,563 249,677,313 212,630,591 264,690,506 123,685,307 210,218,814 77,111,280 72,027,968 129,635,335 35,105,152 82,733,510 91,208,759	28,569,865,457.00 9,520,592,988.25 38,090,458,445.25 Value Traded 4,523,160,404.75 19,415,660,797.25 26,390,728,227.50 11,483,873,905.25 24,195,933,581.50 13,367,506,033.75 17,091,874,120.75 16,719,228,659.00 12,937,517,087.75 8,519,406,065 7,447,764,008.75 8,384,336,113.00 6,551,585,184.50 8,126,098,026.75 9,701,264,745.75
STC Etihad Etisalat Total Insurance Sector NCCI Malath Insurance MEDGULF ALLIANZ SF SALAMA Walaa Insurance Arabian Shield SABB Takaful SANAD SAICO Saudi Indian Gulf Union ATC AI - Ahlia	358,252 278,186 636,438.00 Transactions 62,584 734,379 1,024,873 353,651 558,312 455,808 584,194 527,461 493,634 341,301 324,128 379,179 256,336 274,547	401,155,929 162,357,024 563,512,953 Volume Traded 37,270,907 287,219,061 580,401,787 74,528,563 249,677,313 212,630,591 264,690,506 123,685,307 210,218,814 77,111,280 72,027,968 129,635,335 35,105,152 82,733,510	28,569,865,457.00 9,520,592,988.25 38,090,458,445.25 Value Traded 4,523,160,404.75 19,415,660,797.25 26,390,728,227.50 11,483,873,905.25 24,195,933,581.50 13,367,506,033.75 17,091,874,120.75 16,719,228,659.00 12,937,517,087.75 8,519,406,065 7,447,764,008.75 8,384,336,113.00 6,551,585,184.50 8,126,098,026.75
STC Etihad Etisalat Total Insurance Sector NCCI Malath Insurance MEDGULF ALLIANZ SF SALAMA Walaa Insurance Arabian Shield SABB Takaful SANAD SAICO Saudi Indian Gulf Union ATC AI - Ahlia ACIG	358,252 278,186 636,438.00 Transactions 62,584 734,379 1,024,873 353,651 558,312 455,808 584,194 527,461 493,634 341,301 324,128 379,179 256,336 274,547 377,242	401,155,929 162,357,024 563,512,953 Volume Traded 37,270,907 287,219,061 580,401,787 74,528,563 249,677,313 212,630,591 264,690,506 123,685,307 210,218,814 77,111,280 72,027,968 129,635,335 35,105,152 82,733,510 91,208,759	28,569,865,457.00 9,520,592,988.25 38,090,458,445.25 Value Traded 4,523,160,404.75 19,415,660,797.25 26,390,728,227.50 11,483,873,905.25 24,195,933,581.50 13,367,506,033.75 17,091,874,120.75 16,719,228,659.00 12,937,517,087.75 8,519,406,065 7,447,764,008.75 8,384,336,113.00 6,551,585,184.50 8,126,098,026.75 9,701,264,745.75
STC Etihad Etisalat Total Insurance Sector NCCI Malath Insurance MEDGULF ALLIANZ SF SALAMA Walaa Insurance Arabian Shield SABB Takaful SANAD SAICO Saudi Indian Gulf Union ATC AI - Ahlia ACIG Total	358,252 278,186 636,438.00 Transactions 62,584 734,379 1,024,873 353,651 558,312 455,808 584,194 527,461 493,634 341,301 324,128 379,179 256,336 274,547 377,242 6,747,629.00	401,155,929 162,357,024 563,512,953 Volume Traded 37,270,907 287,219,061 580,401,787 74,528,563 249,677,313 212,630,591 264,690,506 123,685,307 210,218,814 77,111,280 72,027,968 129,635,335 35,105,152 82,733,510 91,208,759 2,528,144,853	28,569,865,457.00 9,520,592,988.25 38,090,458,445.25 Value Traded 4,523,160,404.75 19,415,660,797.25 26,390,728,227.50 11,483,873,905.25 24,195,933,581.50 13,367,506,033.75 17,091,874,120.75 16,719,228,659.00 12,937,517,087.75 8,519,406,065 7,447,764,008.75 8,384,336,113.00 6,551,585,184.50 8,126,098,026.75 9,701,264,745.75
STC Etihad Etisalat Total Insurance Sector NCCI Malath Insurance MEDGULF ALLIANZ SF SALAMA Walaa Insurance Arabian Shield SABB Takaful SANAD SAICO Saudi Indian Gulf Union ATC AI - Ahlia ACIG Total Agricultural Sector	358,252 278,186 636,438.00 Transactions 62,584 734,379 1,024,873 353,651 558,312 455,808 584,194 527,461 493,634 341,301 324,128 379,179 256,336 274,547 377,242 6,747,629.00 Transactions	401,155,929 162,357,024 563,512,953 Volume Traded 37,270,907 287,219,061 580,401,787 74,528,563 249,677,313 212,630,591 264,690,506 123,685,307 210,218,814 77,111,280 72,027,968 129,635,335 35,105,152 82,733,510 91,208,759 2,528,144,853 Volume Traded	28,569,865,457.00 9,520,592,988.25 38,090,458,445.25 Value Traded 4,523,160,404.75 19,415,660,797.25 26,390,728,227.50 11,483,873,905.25 24,195,933,581.50 13,367,506,033.75 17,091,874,120.75 16,719,228,659.00 12,937,517,087.75 8,519,406,065 7,447,764,008.75 8,384,336,113.00 6,551,585,184.50 8,126,098,026.75 9,701,264,745.75 194,855,936,960.75 Value Traded
STC Etihad Etisalat Total Insurance Sector NCCI Malath Insurance MEDGULF ALLIANZ SF SALAMA Walaa Insurance Arabian Shield SABB Takaful SANAD SAICO Saudi Indian Gulf Union ATC AI - Ahlia ACIG Total Agricultural Sector NADEC Qassim Agriculture Hail Agriculture	358,252 278,186 636,438.00 Transactions 62,584 734,379 1,024,873 353,651 558,312 455,808 584,194 527,461 493,634 341,301 324,128 379,179 256,336 274,547 377,242 6,747,629.00 Transactions	401,155,929 162,357,024 563,512,953 Volume Traded 37,270,907 287,219,061 580,401,787 74,528,563 249,677,313 212,630,591 264,690,506 123,685,307 210,218,814 77,111,280 72,027,968 129,635,335 35,105,152 82,733,510 91,208,759 2,528,144,853 Volume Traded 471,947,938	28,569,865,457.00 9,520,592,988.25 38,090,458,445.25 Value Traded 4,523,160,404.75 19,415,660,797.25 26,390,728,227.50 11,483,873,905.25 24,195,933,581.50 13,367,506,033.75 17,091,874,120.75 16,719,228,659.00 12,937,517,087.75 8,519,406,065 7,447,764,008.75 8,384,336,113.00 6,551,585,184.50 8,126,098,026.75 9,701,264,745.75 194,855,936,960.75 Value Traded 25,564,454,675.00
STC Etihad Etisalat Total Insurance Sector NCCI Malath Insurance MEDGULF ALLIANZ SF SALAMA Walaa Insurance Arabian Shield SABB Takaful SANAD SAICO Saudi Indian Gulf Union ATC AI - Ahlia ACIG Total Agricultural Sector NADEC Qassim Agriculture Hail Agriculture Tabuk Agriculture	358,252 278,186 636,438.00 Transactions 62,584 734,379 1,024,873 353,651 558,312 455,808 584,194 527,461 493,634 341,301 324,128 379,179 256,336 274,547 377,242 6,747,629.00 Transactions 469,332 1,177,718 1,549,063 1,215,020	401,155,929 162,357,024 563,512,953 Volume Traded 37,270,907 287,219,061 580,401,787 74,528,563 249,677,313 212,630,591 264,690,506 123,685,307 210,218,814 77,111,280 72,027,968 129,635,335 35,105,152 82,733,510 91,208,759 2,528,144,853 Volume Traded 471,947,938 1,486,037,030 1,528,037,314 842,335,225	28,569,865,457.00 9,520,592,988.25 38,090,458,445.25 Value Traded 4,523,160,404.75 19,415,660,797.25 26,390,728,227.50 11,483,873,905.25 24,195,933,581.50 13,367,506,033.75 17,091,874,120.75 16,719,228,659.00 12,937,517,087.75 8,519,406,065 7,447,764,008.75 8,384,336,113.00 6,551,585,184.50 8,126,098,026.75 9,701,264,745.75 194,855,936,960.75 Value Traded 25,564,454,675.00 33,813,175,756.75 59,785,858,433.50 48,464,288,133.25
STC Etihad Etisalat Total Insurance Sector NCCI Malath Insurance MEDGULF ALLIANZ SF SALAMA Walaa Insurance Arabian Shield SABB Takaful SANAD SAICO Saudi Indian Gulf Union ATC AI - Ahlia ACIG Total Agricultural Sector NADEC Qassim Agriculture Hail Agriculture Saudi Fisheries	358,252 278,186 636,438.00 Transactions 62,584 734,379 1,024,873 353,651 558,312 455,808 584,194 527,461 493,634 341,301 324,128 379,179 256,336 274,547 377,242 6,747,629.00 Transactions 469,332 1,177,718 1,549,063 1,215,020 1,880,488	401,155,929 162,357,024 563,512,953 Volume Traded 37,270,907 287,219,061 580,401,787 74,528,563 249,677,313 212,630,591 264,690,506 123,685,307 210,218,814 77,111,280 72,027,968 129,635,335 35,105,152 82,733,510 91,208,759 2,528,144,853 Volume Traded 471,947,938 1,486,037,030 1,528,037,314 842,335,225 736,028,121	28,569,865,457.00 9,520,592,988.25 38,090,458,445.25 Value Traded 4,523,160,404.75 19,415,660,797.25 26,390,728,227.50 11,483,873,905.25 24,195,933,581.50 13,367,506,033.75 17,091,874,120.75 16,719,228,659.00 12,937,517,087.75 8,519,406,065 7,447,764,008.75 8,384,336,113.00 6,551,585,184.50 8,126,098,026.75 9,701,264,745.75 194,855,936,960.75 Value Traded 25,564,454,675.00 33,813,175,756.75 59,785,858,433.50 48,464,288,133.25 73,433,508,980.50
STC Etihad Etisalat Total Insurance Sector NCCI Malath Insurance MEDGULF ALLIANZ SF SALAMA Walaa Insurance Arabian Shield SABB Takaful SANAD SAICO Saudi Indian Gulf Union ATC AI - Ahlia ACIG Total Agricultural Sector NADEC Qassim Agriculture Hail Agriculture Saudi Fisheries Eastern Agriculture	358,252 278,186 636,438.00 Transactions 62,584 734,379 1,024,873 353,651 558,312 455,808 584,194 527,461 493,634 341,301 324,128 379,179 256,336 274,547 377,242 6,747,629.00 Transactions 469,332 1,177,718 1,549,063 1,215,020 1,880,488 1,235,723	401,155,929 162,357,024 563,512,953 Volume Traded 37,270,907 287,219,061 580,401,787 74,528,563 249,677,313 212,630,591 264,690,506 123,685,307 210,218,814 77,111,280 72,027,968 129,635,335 35,105,152 82,733,510 91,208,759 2,528,144,853 Volume Traded 471,947,938 1,486,037,030 1,528,037,314 842,335,225 736,028,121 730,346,273	28,569,865,457.00 9,520,592,988.25 38,090,458,445.25 Value Traded 4,523,160,404.75 19,415,660,797.25 26,390,728,227.50 11,483,873,905.25 24,195,933,581.50 13,367,506,033.75 17,091,874,120.75 16,719,228,659.00 12,937,517,087.75 8,519,406,065 7,447,764,008.75 8,384,336,113.00 6,551,585,184.50 8,126,098,026.75 9,701,264,745.75 194,855,936,960.75 Value Traded 25,564,454,675.00 33,813,175,756.75 59,785,858,433.50 48,464,288,133.25 73,433,508,980.50 54,928,311,513.75
STC Etihad Etisalat Total Insurance Sector NCCI Malath Insurance MEDGULF ALLIANZ SF SALAMA Walaa Insurance Arabian Shield SABB Takaful SANAD SAICO Saudi Indian Gulf Union ATC AI - Ahlia ACIG Total Agricultural Sector NADEC Qassim Agriculture Hail Agriculture Saudi Fisheries Eastern Agriculture Jouff Agriculture	358,252 278,186 636,438.00 Transactions 62,584 734,379 1,024,873 353,651 558,312 455,808 584,194 527,461 493,634 341,301 324,128 379,179 256,336 274,547 377,242 6,747,629.00 Transactions 469,332 1,177,718 1,549,063 1,215,020 1,880,488 1,235,723 1,176,839	401,155,929 162,357,024 563,512,953 Volume Traded 37,270,907 287,219,061 580,401,787 74,528,563 249,677,313 212,630,591 264,690,506 123,685,307 210,218,814 77,111,280 72,027,968 129,635,335 35,105,152 82,733,510 91,208,759 2,528,144,853 Volume Traded 471,947,938 1,486,037,030 1,528,037,314 842,335,225 736,028,121 730,346,273 1,199,883,406	28,569,865,457.00 9,520,592,988.25 38,090,458,445.25 Value Traded 4,523,160,404.75 19,415,660,797.25 26,390,728,227.50 11,483,873,905.25 24,195,933,581.50 13,367,506,033.75 17,091,874,120.75 16,719,228,659.00 12,937,517,087.75 8,519,406,065 7,447,764,008.75 8,384,336,113.00 6,551,585,184.50 8,126,098,026.75 9,701,264,745.75 194,855,936,960.75 Value Traded 25,564,454,675.00 33,813,175,756.75 59,785,858,433.50 48,464,288,133.25 73,433,508,980.50 54,928,311,513.75 54,290,498,452.50
STC Etihad Etisalat Total Insurance Sector NCCI Malath Insurance MEDGULF ALLIANZ SF SALAMA Walaa Insurance Arabian Shield SABB Takaful SANAD SAICO Saudi Indian Gulf Union ATC AI - Ahlia ACIG Total Agricultural Sector NADEC Qassim Agriculture Hail Agriculture Saudi Fisheries Eastern Agriculture Jouff Agriculture Jouff Agriculture Bishah Agriculture	358,252 278,186 636,438.00 Transactions 62,584 734,379 1,024,873 353,651 558,312 455,808 584,194 527,461 493,634 341,301 324,128 379,179 256,336 274,547 377,242 6,747,629.00 Transactions 469,332 1,177,718 1,549,063 1,215,020 1,880,488 1,235,723 1,176,839 33,654.00	401,155,929 162,357,024 563,512,953 Volume Traded 37,270,907 287,219,061 580,401,787 74,528,563 249,677,313 212,630,591 264,690,506 123,685,307 210,218,814 77,111,280 72,027,968 129,635,335 35,105,152 82,733,510 91,208,759 2,528,144,853 Volume Traded 471,947,938 1,486,037,030 1,528,037,314 842,335,225 736,028,121 730,346,273 1,199,883,406 15,919,737.00	28,569,865,457.00 9,520,592,988.25 38,090,458,445.25 Value Traded 4,523,160,404.75 19,415,660,797.25 26,390,728,227.50 11,483,873,905.25 24,195,933,581.50 13,367,506,033.75 17,091,874,120.75 16,719,228,659.00 12,937,517,087.75 8,519,406,065 7,447,764,008.75 8,384,336,113.00 6,551,585,184.50 8,126,098,026.75 9,701,264,745.75 194,855,936,960.75 Value Traded 25,564,454,675.00 33,813,175,756.75 59,785,858,433.50 48,464,288,133.25 73,433,508,980.50 54,928,311,513.75 54,290,498,452.50 1,140,048,300.25
STC Etihad Etisalat Total Insurance Sector NCCI Malath Insurance MEDGULF ALLIANZ SF SALAMA Walaa Insurance Arabian Shield SABB Takaful SANAD SAICO Saudi Indian Gulf Union ATC AI - Ahlia ACIG Total Agricultural Sector NADEC Qassim Agriculture Hail Agriculture Tabuk Agriculture Saudi Fisheries Eastern Agriculture Jouff Agriculture Jouff Agriculture Jazan Development	358,252 278,186 636,438.00 Transactions 62,584 734,379 1,024,873 353,651 558,312 455,808 584,194 527,461 493,634 341,301 324,128 379,179 256,336 274,547 377,242 6,747,629.00 Transactions 469,332 1,177,718 1,549,063 1,215,020 1,880,488 1,235,723 1,176,839 33,654.00 729,589	401,155,929 162,357,024 563,512,953 Volume Traded 37,270,907 287,219,061 580,401,787 74,528,563 249,677,313 212,630,591 264,690,506 123,685,307 210,218,814 77,111,280 72,027,968 129,635,335 35,105,152 82,733,510 91,208,759 2,528,144,853 Volume Traded 471,947,938 1,486,037,030 1,528,037,314 842,335,225 736,028,121 730,346,273 1,199,883,406 15,919,737.00 1,008,768,772	28,569,865,457.00 9,520,592,988.25 38,090,458,445.25 Value Traded 4,523,160,404.75 19,415,660,797.25 26,390,728,227.50 11,483,873,905.25 24,195,933,581.50 13,367,506,033.75 17,091,874,120.75 16,719,228,659.00 12,937,517,087.75 8,519,406,065 7,447,764,008.75 8,384,336,113.00 6,551,585,184.50 8,126,098,026.75 9,701,264,745.75 194,855,936,960.75 Value Traded 25,564,454,675.00 33,813,175,756.75 59,785,858,433.50 48,464,288,133.25 73,433,508,980.50 54,928,311,513.75 54,290,498,452.50 1,140,048,300.25 26,876,172,211.50
STC Etihad Etisalat Total Insurance Sector NCCI Malath Insurance MEDGULF ALLIANZ SF SALAMA Walaa Insurance Arabian Shield SABB Takaful SANAD SAICO Saudi Indian Gulf Union ATC AI - Ahlia ACIG Total Agricultural Sector NADEC Qassim Agriculture Hail Agriculture Saudi Fisheries Eastern Agriculture Jouff Agriculture Jouff Agriculture Bishah Agriculture	358,252 278,186 636,438.00 Transactions 62,584 734,379 1,024,873 353,651 558,312 455,808 584,194 527,461 493,634 341,301 324,128 379,179 256,336 274,547 377,242 6,747,629.00 Transactions 469,332 1,177,718 1,549,063 1,215,020 1,880,488 1,235,723 1,176,839 33,654.00	401,155,929 162,357,024 563,512,953 Volume Traded 37,270,907 287,219,061 580,401,787 74,528,563 249,677,313 212,630,591 264,690,506 123,685,307 210,218,814 77,111,280 72,027,968 129,635,335 35,105,152 82,733,510 91,208,759 2,528,144,853 Volume Traded 471,947,938 1,486,037,030 1,528,037,314 842,335,225 736,028,121 730,346,273 1,199,883,406 15,919,737.00	28,569,865,457.00 9,520,592,988.25 38,090,458,445.25 Value Traded 4,523,160,404.75 19,415,660,797.25 26,390,728,227.50 11,483,873,905.25 24,195,933,581.50 13,367,506,033.75 17,091,874,120.75 16,719,228,659.00 12,937,517,087.75 8,519,406,065 7,447,764,008.75 8,384,336,113.00 6,551,585,184.50 8,126,098,026.75 9,701,264,745.75 194,855,936,960.75 Value Traded 25,564,454,675.00 33,813,175,756.75 59,785,858,433.50 48,464,288,133.25 73,433,508,980.50 54,928,311,513.75 54,290,498,452.50 1,140,048,300.25

Market Capitalization as on 31/12/2007

Banking Sector	Issued Shares	Close price	Market Capitalization - SR	% To Sector	% To Market
RIBL	625,000,000	95.00	59,375,000,000	10.18	3.05
BJAZ	225,000,000	65.50	14,737,500,000	2.53	0.76
SIBC	391,016,000	58.75	22,972,190,000	3.94	1.18
Saudi Hollandi	264,600,000	62.50	16,537,500,000	2.84	0.85
Saudi Fransi	562,500,000	115.75	65,109,375,000	11.16	3.35
SABB	375,000,000	143.00	53,625,000,000	9.19	2.76
Arab National	455,000,000	121.00	55,055,000,000	9.44	2.83
SAMBA	600,000,000	180.00	108,000,000,000	18.51	5.55
Al Rajhi	1,350,000,000	130.25	175,837,500,000	30.14	9.03
AL Bilad	300,000,000	40.25	12,075,000,000	2.07	0.62
Total	5,148,116,000		583,324,065,000	-	29.97

Industrial Sector	Issued Shares	Close price	Market Capitalization - SR	% To Sector	% To Market
SABIC	2,500,000,000	198.50	496,250,000,000	65.74	25.50
SAFCO	200,000,000	198.50	39,700,000,000	5.26	2.04
SARCO	6,000,000	237.50	1,425,000,000	0.19	0.07
Ceramic	25,000,000	108.50	2,712,500,000	0.36	0.14
SAVOLA Group	375,000,000	47.75	17,906,250,000	2.37	0.92
Industrialization	349,573,575	50.00	17,478,678,750	2.32	0.90
Pharmaceutical	60,000,000	61.00	3,660,000,000	0.48	0.19
Gas&Industrialization	75,000,000	34.50	2,587,500,000	0.34	0.13
Gypsum	31,666,667	76.00	2,406,666,692	0.32	0.12
Food	20,000,000	38.75	775,000,000	0.10	0.04
Cables	76,000,000	57.00	4,332,000,000	0.57	0.22
Saudi Advanced	43,200,000	33.00	1,425,600,000	0.19	0.07
Saudi Industrial	40,000,000	25.25	1,010,000,000	0.13	0.05
Al Ahsa for Dev.	42,875,000	33.50	1,436,312,500	0.19	0.07
Glass	25,000,000	64.50	1,612,500,000	0.21	0.08
Amiantit	115,500,000	34.00	3,927,000,000	0.52	0.20
Alujain	69,200,000	47.50	3,287,000,000	0.44	0.17
FIPCO	6,875,000	87.25	599,843,750	0.08	0.03
SISCO	40,000,000	34.75	1,390,000,000	0.18	0.07
Pipes	31,500,000	80.00	2,520,000,000	0.33	0.13
Nama Chemicals	76,500,000	32.25	2,467,125,000	0.33	0.13
Maadaniyah	16,356,125	67.50	1,104,038,438	0.15	0.06
Saudi Chemical	63,240,000	36.25	2,292,450,000	0.30	0.12
Zamil Industrial	45,000,000	91.50	4,117,500,000	0.55	0.21
SIIG	225,000,000	67.25	15,131,250,000	2.00	0.78
Sahara Petrochemical	187,500,000	43.25	8,109,375,000	1.07	0.42
SADAFCO	32,500,000	46.25	1,503,125,000	0.20	0.08
Almarai	109,000,000	119.75	13,052,750,000	1.73	0.67
YANSAB	562,500,000	52.75	29,671,875,000	3.93	1.52
SPM	24,000,000	76.00	1,824,000,000	0.24	0.09
Sipchem	200,000,000	62.00	12,400,000,000	1.64	0.64
AL Babtain	27,000,000	81.00	2,187,000,000	0.29	0.11
APPC	141,375,000	48.25	6,821,343,750	0.90	0.35
AlAbdullatif	65,000,000	68.50	4,452,500,000	0.59	0.23
Saudi Kayan	1,500,000,000	26.00	39,000,000,000	5.17	2.00
SVCP	15,000,000	109.00	1,635,000,000	0.22	0.08
MESC	32,000,000	83.75	2,680,000,000	0.36	0.14
Total	7,454,361,367		754,891,183,880	-0.36	38.79

Cement Sector	Issued Shares	Close price	Market Capitalization - SR	% To Sector	% To Market
Arab Cement	80,000,000	96.00	7,680,000,000	10.23	0.39
Yamamah Cement	135,000,000	94.25	12,723,750,000	16.95	0.65
Saudi Cement	102,000,000	127.00	12,954,000,000	17.26	0.67
Qassim Cement	45,000,000	181.00	8,145,000,000	10.85	0.42
Southern Cement	140,000,000	87.25	12,215,000,000	16.28	0.63
Yanbu Cement	105,000,000	94.25	9,896,250,000	13.19	0.51
Eastern Cement	86,000,000	89.00	7,654,000,000	10.20	0.39
Tabuk Cement	90,000,000	42.00	3,780,000,000	5.04	0.19
Total	783,000,000		75,048,000,000	-	3.86

Services Sector	Issued Shares	Close price	Market Capitalization - SR	% To Sector	% To Market
Hotels	50,000,000	39.75	1,987,500,000	0.88	0.10
Real Estate	120,000,000	51.25	6,150,000,000	2.72	0.32
Shipping	315,000,000	25.00	7,875,000,000	3.48	0.40
SAPTCO	125,000,000	17.50	2,187,500,000	0.97	0.11
SASCO	45,000,000	26.75	1,203,750,000	0.53	0.06
Anaam Holding	120,000,000	16.50	1,980,000,000	0.87	0.10
Tihama	15,000,000	42.25	633,750,000	0.28	0.03
Assir	126,388,889	42.25	5,339,930,560	2.36	0.27
Taiba	150,000,000	35.75	5,362,500,000	2.37	0.28
Makkah	164,816,240	44.50	7,334,322,680	3.24	0.38
Mubarrad	18,000,000	41.75	751,500,000	0.33	0.04
Al Baha	15,000,000	35.50	532,500,000	0.24	0.03
Saudi Export	10,800,000	67.00	723,600,000	0.32	0.04
Arriyadh Development	100,000,000	24.50	2,450,000,000	1.08	0.13
Thim'ar	10,000,000	53.50	535,000,000	0.24	0.03
Shams	10,150,000	48.50	492,275,000	0.22	0.03
Fitaihi	38,500,000	46.00	1,771,000,000	0.78	0.09
Jarir	30,000,000	157.50	4,725,000,000	2.09	0.24
Aldrees	20,000,000	65.75	1,315,000,000	0.58	0.07
SRMG	80,000,000	58.75	4,700,000,000	2.08	0.24
Emaar E .C	850,000,000	22.75	19,337,500,000	8.54	0.99
Red Sea	30,000,000	68.75	2,062,500,000	0.91	0.11
AlHokair	70,000,000	63.25	4,427,500,000	1.96	0.23
Jabal Omar	671,400,000	26.75	17,959,950,000	7.94	0.92
Budget Saudi	18,300,000	122.75	2,246,325,000	0.99	0.12
SPPC	60,000,000	41.25	2,475,000,000	1.09	0.13
kingdom	6,300,000,000	12.50	78,750,000,000	34.80	4.05
Alkhaleej Trng	8,000,000	165.00	1,320,000,000	0.58	0.07
Dar Al Arkan	540,000,000	73.50	39,690,000,000	17.54	2.04
Total	10,111,355,129		226,318,903,240	-	11.63
Electricity Sector	Issued Shares	Close price	Market Capitalization - SR	% To Sector	% To Market
Saudi Electricity	4,166,593,815	14.75	61,457,258,771	100.00	3.16
Saudi Electricity Total	4,166,593,815 4,166,593,815	14.75	61,457,258,771 61,457,258,771	100.00	3.16 3.16
-		14.75		100.00	
-		14.75 Close price		100.00 - % To Sector	
Total	4,166,593,815		61,457,258,771	-	3.16
Total Telecom.	4,166,593,815 Issued Shares	Close price	61,457,258,771 Market Capitalization - SR	- % To Sector	3.16 % To Market
Total Telecom. STC	4,166,593,815 Issued Shares 2,000,000,000	Close price 83.75	61,457,258,771 Market Capitalization - SR 167,500,000,000	% To Sector 82.01	3.16 % To Market 8.61
Total Telecom. STC Etihad Etisalat	4,166,593,815 Issued Shares 2,000,000,000 500,000,000	Close price 83.75	61,457,258,771 Market Capitalization - SR 167,500,000,000 36,750,000,000	% To Sector 82.01	3.16 % To Market 8.61 1.89
Total Telecom. STC Etihad Etisalat	4,166,593,815 Issued Shares 2,000,000,000 500,000,000	Close price 83.75	61,457,258,771 Market Capitalization - SR 167,500,000,000 36,750,000,000	% To Sector 82.01	3.16 % To Market 8.61 1.89
Total Telecom. STC Etihad Etisalat Total	4,166,593,815 Issued Shares 2,000,000,000 500,000,000 2,500,000,000	Close price 83.75 73.50	61,457,258,771 Market Capitalization - SR 167,500,000,000 36,750,000,000 204,250,000,000	% To Sector 82.01 17.99	3.16 % To Market 8.61 1.89 10.49
Total Telecom. STC Etihad Etisalat Total Insurance Sector	4,166,593,815 Issued Shares 2,000,000,000 500,000,000 2,500,000,000 Issued Shares	Close price 83.75 73.50 Close price	61,457,258,771 Market Capitalization - SR 167,500,000,000 36,750,000,000 204,250,000,000 Market Capitalization - SR	- % To Sector 82.01 17.99 % To Sector	3.16 % To Market 8.61 1.89 10.49 % To Market
Total Telecom. STC Etihad Etisalat Total Insurance Sector NCCI	4,166,593,815 Issued Shares 2,000,000,000 500,000,000 2,500,000,000 Issued Shares 50,000,000	Close price 83.75 73.50 Close price 150.25	61,457,258,771 Market Capitalization - SR 167,500,000,000 36,750,000,000 204,250,000,000 Market Capitalization - SR 7,512,500,000	% To Sector 82.01 17.99 - % To Sector 24.26	3.16 % To Market 8.61 1.89 10.49 % To Market 0.39
Total Telecom. STC Etihad Etisalat Total Insurance Sector NCCI Malath Insurance	4,166,593,815 Issued Shares 2,000,000,000 500,000,000 2,500,000,000 Issued Shares 50,000,000 30,000,000	Close price 83.75 73.50 Close price 150.25 152.75	61,457,258,771 Market Capitalization - SR 167,500,000,000 36,750,000,000 204,250,000,000 Market Capitalization - SR 7,512,500,000 4,582,500,000	% To Sector 82.01 17.99 - % To Sector 24.26 14.80	3.16 % To Market 8.61 1.89 10.49 % To Market 0.39 0.24
Total Telecom. STC Etihad Etisalat Total Insurance Sector NCCI Malath Insurance MEDGULF	4,166,593,815 Issued Shares 2,000,000,000 500,000,000 2,500,000,000 Issued Shares 50,000,000 30,000,000 80,000,000	Close price 83.75 73.50 Close price 150.25 152.75 54.75	61,457,258,771 Market Capitalization - SR 167,500,000,000 36,750,000,000 204,250,000,000 Market Capitalization - SR 7,512,500,000 4,582,500,000 4,380,000,000	% To Sector 82.01 17.99 - % To Sector 24.26 14.80 14.14	3.16 % To Market 8.61 1.89 10.49 % To Market 0.39 0.24 0.23
Total Telecom. STC Etihad Etisalat Total Insurance Sector NCCI Malath Insurance MEDGULF ALLIANZ SF	4,166,593,815 Issued Shares 2,000,000,000 500,000,000 2,500,000,000 Issued Shares 50,000,000 30,000,000 80,000,000 10,000,000	Close price 83.75 73.50 Close price 150.25 152.75 54.75 115.50	61,457,258,771 Market Capitalization - SR 167,500,000,000 36,750,000,000 204,250,000,000 Market Capitalization - SR 7,512,500,000 4,582,500,000 4,380,000,000 1,155,000,000	% To Sector 82.01 17.99 - % To Sector 24.26 14.80 14.14 3.73	3.16 % To Market 8.61 1.89 10.49 % To Market 0.39 0.24 0.23 0.06
Total Telecom. STC Etihad Etisalat Total Insurance Sector NCCI Malath Insurance MEDGULF ALLIANZ SF SALAMA	4,166,593,815 Issued Shares 2,000,000,000 500,000,000 2,500,000,000 Issued Shares 50,000,000 30,000,000 80,000,000 10,000,000 10,000,000	Close price 83.75 73.50 Close price 150.25 152.75 54.75 115.50 98.00	61,457,258,771 Market Capitalization - SR 167,500,000,000 36,750,000,000 204,250,000,000 Market Capitalization - SR 7,512,500,000 4,582,500,000 4,380,000,000 1,155,000,000 980,000,000	% To Sector 82.01 17.99 - % To Sector 24.26 14.80 14.14 3.73 3.16	3.16 % To Market 8.61 1.89 10.49 % To Market 0.39 0.24 0.23 0.06 0.05
Total Telecom. STC Etihad Etisalat Total Insurance Sector NCCI Malath Insurance MEDGULF ALLIANZ SF SALAMA Walaa Insurance	4,166,593,815 Issued Shares 2,000,000,000 500,000,000 2,500,000,000 Issued Shares 50,000,000 30,000,000 80,000,000 10,000,000 10,000,000 20,000,000	Close price 83.75 73.50 Close price 150.25 152.75 54.75 115.50 98.00 63.00	61,457,258,771 Market Capitalization - SR 167,500,000,000 36,750,000,000 204,250,000,000 Market Capitalization - SR 7,512,500,000 4,582,500,000 4,380,000,000 1,155,000,000 980,000,000 1,260,000,000	% To Sector 82.01 17.99 - % To Sector 24.26 14.80 14.14 3.73 3.16 4.07	3.16 % To Market 8.61 1.89 10.49 % To Market 0.39 0.24 0.23 0.06 0.05 0.06
Total Telecom. STC Etihad Etisalat Total Insurance Sector NCCI Malath Insurance MEDGULF ALLIANZ SF SALAMA Walaa Insurance Arabian Shield	4,166,593,815 Issued Shares 2,000,000,000 500,000,000 2,500,000,000 Issued Shares 50,000,000 30,000,000 80,000,000 10,000,000 10,000,000 20,000,000 20,000,000	Close price 83.75 73.50 Close price 150.25 152.75 54.75 115.50 98.00 63.00 64.25	61,457,258,771 Market Capitalization - SR 167,500,000,000 36,750,000,000 204,250,000,000 Market Capitalization - SR 7,512,500,000 4,582,500,000 4,380,000,000 1,155,000,000 980,000,000 1,260,000,000 1,285,000,000	% To Sector 82.01 17.99 - % To Sector 24.26 14.80 14.14 3.73 3.16 4.07 4.15	3.16 % To Market 8.61 1.89 10.49 % To Market 0.39 0.24 0.23 0.06 0.05 0.06 0.07
Total Telecom. STC Etihad Etisalat Total Insurance Sector NCCI Malath Insurance MEDGULF ALLIANZ SF SALAMA Walaa Insurance Arabian Shield SABB Takaful SANAD SAICO	4,166,593,815 Issued Shares 2,000,000,000 500,000,000 2,500,000,000 Issued Shares 50,000,000 30,000,000 10,000,000 10,000,000 20,000,000 20,000,000 10,000,000 10,000,000	Close price 83.75 73.50 Close price 150.25 152.75 54.75 115.50 98.00 63.00 64.25 116.50 59.50 140.75	61,457,258,771 Market Capitalization - SR 167,500,000,000 36,750,000,000 204,250,000,000 Market Capitalization - SR 7,512,500,000 4,582,500,000 4,380,000,000 1,155,000,000 980,000,000 1,260,000,000 1,285,000,000 1,165,000,000	% To Sector 82.01 17.99 - % To Sector 24.26 14.80 14.14 3.73 3.16 4.07 4.15 3.76	3.16 % To Market 8.61 1.89 10.49 % To Market 0.39 0.24 0.23 0.06 0.05 0.06 0.07 0.06
Total Telecom. STC Etihad Etisalat Total Insurance Sector NCCI Malath Insurance MEDGULF ALLIANZ SF SALAMA Walaa Insurance Arabian Shield SABB Takaful SANAD SAICO Saudi Indian	4,166,593,815 Issued Shares 2,000,000,000 500,000,000 2,500,000,000 Issued Shares 50,000,000 30,000,000 10,000,000 10,000,000 20,000,000 20,000,000 10,000,000 20,000,000 20,000,000 20,000,00	Close price 83.75 73.50 Close price 150.25 152.75 54.75 115.50 98.00 63.00 64.25 116.50 59.50 140.75 106.75	61,457,258,771 Market Capitalization - SR 167,500,000,000 36,750,000,000 204,250,000,000 Market Capitalization - SR 7,512,500,000 4,582,500,000 4,380,000,000 1,155,000,000 980,000,000 1,260,000,000 1,285,000,000 1,165,000,000 1,190,000,000 1,190,000,000	% To Sector 82.01 17.99 - % To Sector 24.26 14.80 14.14 3.73 3.16 4.07 4.15 3.76 3.84	3.16 % To Market 8.61 1.89 10.49 % To Market 0.39 0.24 0.23 0.06 0.05 0.06 0.07 0.06 0.06
Telecom. STC Etihad Etisalat Total Insurance Sector NCCI Malath Insurance MEDGULF ALLIANZ SF SALAMA Walaa Insurance Arabian Shield SABB Takaful SANAD SAICO Saudi Indian Gulf Union	4,166,593,815 Issued Shares 2,000,000,000 500,000,000 2,500,000,000 Issued Shares 50,000,000 30,000,000 10,000,000 10,000,000 20,000,000 20,000,000 10,000,000 20,000,000 10,000,000 10,000,000 10,000,00	Close price 83.75 73.50 Close price 150.25 152.75 54.75 115.50 98.00 63.00 64.25 116.50 59.50 140.75	61,457,258,771 Market Capitalization - SR 167,500,000,000 36,750,000,000 204,250,000,000 Market Capitalization - SR 7,512,500,000 4,582,500,000 4,380,000,000 1,155,000,000 980,000,000 1,260,000,000 1,285,000,000 1,190,000,000 1,190,000,000 1,190,000,000 1,407,500,000	% To Sector 82.01 17.99 - % To Sector 24.26 14.80 14.14 3.73 3.16 4.07 4.15 3.76 3.84 4.54	3.16 % To Market 8.61 1.89 10.49 % To Market 0.39 0.24 0.23 0.06 0.05 0.06 0.07 0.06 0.07 0.06 0.07
Total Telecom. STC Etihad Etisalat Total Insurance Sector NCCI Malath Insurance MEDGULF ALLIANZ SF SALAMA Walaa Insurance Arabian Shield SABB Takaful SANAD SAICO Saudi Indian Gulf Union ATC	4,166,593,815 Issued Shares 2,000,000,000 500,000,000 2,500,000,000 Issued Shares 50,000,000 30,000,000 10,000,000 10,000,000 20,000,000 20,000,000 10,000,000 20,000,000 10,000,000 10,000,000 10,000,00	Close price 83.75 73.50 Close price 150.25 152.75 54.75 115.50 98.00 63.00 64.25 116.50 59.50 140.75 106.75 60.75 145.25	61,457,258,771 Market Capitalization - SR 167,500,000,000 36,750,000,000 204,250,000,000 Market Capitalization - SR 7,512,500,000 4,582,500,000 4,380,000,000 1,155,000,000 980,000,000 1,260,000,000 1,285,000,000 1,190,000,000 1,190,000,000 1,190,000,000 1,190,000,000 1,067,500,000	% To Sector 82.01 17.99 - % To Sector 24.26 14.80 14.14 3.73 3.16 4.07 4.15 3.76 3.84 4.54 3.45	3.16 % To Market 8.61 1.89 10.49 % To Market 0.39 0.24 0.23 0.06 0.05 0.06 0.07 0.06 0.07 0.06 0.07 0.05
Telecom. STC Etihad Etisalat Total Insurance Sector NCCI Malath Insurance MEDGULF ALLIANZ SF SALAMA Walaa Insurance Arabian Shield SABB Takaful SANAD SAICO Saudi Indian Gulf Union	4,166,593,815 Issued Shares 2,000,000,000 500,000,000 2,500,000,000 Issued Shares 50,000,000 30,000,000 10,000,000 10,000,000 20,000,000 20,000,000 10,000,000 10,000,000 10,000,00	Close price 83.75 73.50 Close price 150.25 152.75 54.75 115.50 98.00 63.00 64.25 116.50 59.50 140.75 106.75 60.75	61,457,258,771 Market Capitalization - SR 167,500,000,000 36,750,000,000 204,250,000,000 Market Capitalization - SR 7,512,500,000 4,582,500,000 4,380,000,000 1,155,000,000 980,000,000 1,260,000,000 1,285,000,000 1,190,000,000 1,190,000,000 1,407,500,000 1,336,500,000 1,336,500,000	% To Sector 82.01 17.99 - % To Sector 24.26 14.80 14.14 3.73 3.16 4.07 4.15 3.76 3.84 4.54 3.45 4.32	3.16 % To Market 8.61 1.89 10.49 % To Market 0.39 0.24 0.23 0.06 0.05 0.06 0.07 0.06 0.07 0.06 0.07 0.05 0.07
Total Telecom. STC Etihad Etisalat Total Insurance Sector NCCI Malath Insurance MEDGULF ALLIANZ SF SALAMA Walaa Insurance Arabian Shield SABB Takaful SANAD SAICO Saudi Indian Gulf Union ATC	4,166,593,815 Issued Shares 2,000,000,000 500,000,000 2,500,000,000 Issued Shares 50,000,000 30,000,000 10,000,000 10,000,000 20,000,000 20,000,000 10,000,000 10,000,000 10,000,00	Close price 83.75 73.50 Close price 150.25 152.75 54.75 115.50 98.00 63.00 64.25 116.50 59.50 140.75 106.75 60.75 145.25	61,457,258,771 Market Capitalization - SR 167,500,000,000 36,750,000,000 204,250,000,000 Market Capitalization - SR 7,512,500,000 4,582,500,000 4,380,000,000 1,155,000,000 980,000,000 1,260,000,000 1,285,000,000 1,190,000,000 1,190,000,000 1,407,500,000 1,336,500,000 1,336,500,000 1,452,500,000	% To Sector 82.01 17.99 - % To Sector 24.26 14.80 14.14 3.73 3.16 4.07 4.15 3.76 3.84 4.54 3.45 4.32 4.69	3.16 % To Market 8.61 1.89 10.49 % To Market 0.39 0.24 0.23 0.06 0.05 0.06 0.07 0.06 0.07 0.06 0.07 0.05 0.07 0.05 0.07
Total Telecom. STC Etihad Etisalat Total Insurance Sector NCCI Malath Insurance MEDGULF ALLIANZ SF SALAMA Walaa Insurance Arabian Shield SABB Takaful SANAD SAICO Saudi Indian Gulf Union ATC AI - Ahlia	4,166,593,815 Issued Shares 2,000,000,000 500,000,000 2,500,000,000 Issued Shares 50,000,000 30,000,000 10,000,000 10,000,000 20,000,000 10,000,000 20,000,000 10,000,000 20,000,000 10,000,000 20,000,000 10,000,000 10,000,000 10,000,00	Close price 83.75 73.50 Close price 150.25 152.75 54.75 115.50 98.00 63.00 64.25 116.50 59.50 140.75 106.75 60.75 145.25 119.00	61,457,258,771 Market Capitalization - SR 167,500,000,000 36,750,000,000 204,250,000,000 Market Capitalization - SR 7,512,500,000 4,582,500,000 4,380,000,000 1,155,000,000 980,000,000 1,260,000,000 1,285,000,000 1,190,000,000 1,407,500,000 1,336,500,000 1,452,500,000 1,452,500,000 1,190,000,000 1,190,000,000	% To Sector 82.01 17.99 - % To Sector 24.26 14.80 14.14 3.73 3.16 4.07 4.15 3.76 3.84 4.54 3.45 4.32 4.69 3.84	3.16 % To Market 8.61 1.89 10.49 % To Market 0.39 0.24 0.23 0.06 0.05 0.06 0.07 0.06 0.07 0.06 0.07 0.05 0.07 0.07 0.06
Total Telecom. STC Etihad Etisalat Total Insurance Sector NCCI Malath Insurance MEDGULF ALLIANZ SF SALAMA Walaa Insurance Arabian Shield SABB Takaful SANAD SAICO Saudi Indian Gulf Union ATC AI - Ahlia ACIG	4,166,593,815 Issued Shares 2,000,000,000 500,000,000 2,500,000,000 Issued Shares 50,000,000 30,000,000 10,000,000 10,000,000 20,000,000 10,000,000 20,000,000 10,000,000 10,000,000 10,000,00	Close price 83.75 73.50 Close price 150.25 152.75 54.75 115.50 98.00 63.00 64.25 116.50 59.50 140.75 106.75 60.75 145.25 119.00	61,457,258,771 Market Capitalization - SR 167,500,000,000 36,750,000,000 204,250,000,000 Market Capitalization - SR 7,512,500,000 4,582,500,000 4,380,000,000 1,155,000,000 1,260,000,000 1,260,000,000 1,190,000,000 1,407,500,000 1,336,500,000 1,452,500,000 1,452,500,000 1,190,000,000 1,190,000,000 1,190,000,000 1,190,000,000 1,190,000,000 1,190,000,000 1,190,000,000 1,190,000,000 1,190,000,000	% To Sector 82.01 17.99 - % To Sector 24.26 14.80 14.14 3.73 3.16 4.07 4.15 3.76 3.84 4.54 3.45 4.32 4.69 3.84	3.16 % To Market 8.61 1.89 10.49 % To Market 0.39 0.24 0.23 0.06 0.05 0.06 0.07 0.06 0.07 0.06 0.07 0.06 0.07 0.05 0.07 0.06 0.07 0.05
Total Telecom. STC Etihad Etisalat Total Insurance Sector NCCI Malath Insurance MEDGULF ALLIANZ SF SALAMA Walaa Insurance Arabian Shield SABB Takaful SANAD SAICO Saudi Indian Gulf Union ATC AI - Ahlia ACIG	4,166,593,815 Issued Shares 2,000,000,000 500,000,000 2,500,000,000 Issued Shares 50,000,000 30,000,000 10,000,000 10,000,000 20,000,000 10,000,000 20,000,000 10,000,000 10,000,000 10,000,00	Close price 83.75 73.50 Close price 150.25 152.75 54.75 115.50 98.00 63.00 64.25 116.50 59.50 140.75 106.75 60.75 145.25 119.00	61,457,258,771 Market Capitalization - SR 167,500,000,000 36,750,000,000 204,250,000,000 Market Capitalization - SR 7,512,500,000 4,582,500,000 4,380,000,000 1,155,000,000 1,260,000,000 1,260,000,000 1,190,000,000 1,407,500,000 1,336,500,000 1,452,500,000 1,452,500,000 1,190,000,000 1,190,000,000 1,190,000,000 1,190,000,000 1,190,000,000 1,190,000,000 1,190,000,000 1,190,000,000 1,190,000,000	% To Sector 82.01 17.99 - % To Sector 24.26 14.80 14.14 3.73 3.16 4.07 4.15 3.76 3.84 4.54 3.45 4.32 4.69 3.84	3.16 % To Market 8.61 1.89 10.49 % To Market 0.39 0.24 0.23 0.06 0.05 0.06 0.07 0.06 0.07 0.06 0.07 0.06 0.07 0.05 0.07 0.06 0.07 0.05
Total Telecom. STC Etihad Etisalat Total Insurance Sector NCCI Malath Insurance MEDGULF ALLIANZ SF SALAMA Walaa Insurance Arabian Shield SABB Takaful SANAD SAICO Saudi Indian Gulf Union ATC AI - Ahlia ACIG Total	4,166,593,815 Issued Shares 2,000,000,000 500,000,000 2,500,000,000 30,000,000 30,000,000 10,000,000 10,000,000 20,000,000 10,000,000 10,000,000 10,000,00	Close price 83.75 73.50 Close price 150.25 152.75 54.75 115.50 98.00 63.00 64.25 116.50 59.50 140.75 106.75 60.75 145.25 119.00 100.75	61,457,258,771 Market Capitalization - SR 167,500,000,000 36,750,000,000 204,250,000,000 Market Capitalization - SR 7,512,500,000 4,582,500,000 4,380,000,000 1,155,000,000 980,000,000 1,260,000,000 1,285,000,000 1,190,000,000 1,407,500,000 1,336,500,000 1,452,500,000 1,452,500,000 1,190,000,000 1,190,000,000 1,190,000,000 1,190,000,000 1,190,000,000 1,190,000,000 1,007,500,000 30,971,500,000	**To Sector 82.01 17.99 **To Sector 24.26 14.80 14.14 3.73 3.16 4.07 4.15 3.76 3.84 4.54 3.45 4.32 4.69 3.84 3.25 -	3.16 % To Market 8.61 1.89 10.49 % To Market 0.39 0.24 0.23 0.06 0.05 0.06 0.07 0.06 0.07 0.05 0.07 0.05 0.07 0.05 0.07 0.05 1.59
Total Telecom. STC Etihad Etisalat Total Insurance Sector NCCI Malath Insurance MEDGULF ALLIANZ SF SALAMA Walaa Insurance Arabian Shield SABB Takaful SANAD SAICO Saudi Indian Gulf Union ATC AI - Ahlia ACIG Total	4,166,593,815 Issued Shares 2,000,000,000 500,000,000 2,500,000,000 30,000,000 80,000,000 10,000,000 20,000,000 20,000,000 10,000,000 20,000,000 10,000,000 10,000,000 10,000,00	Close price 83.75 73.50 Close price 150.25 152.75 54.75 115.50 98.00 63.00 64.25 116.50 59.50 140.75 106.75 60.75 145.25 119.00 100.75 Close price	61,457,258,771 Market Capitalization - SR 167,500,000,000 36,750,000,000 204,250,000,000 Market Capitalization - SR 7,512,500,000 4,582,500,000 4,380,000,000 1,155,000,000 1,260,000,000 1,260,000,000 1,165,000,000 1,190,000,000 1,407,500,000 1,336,500,000 1,452,500,000 1,190,000,000 1,190,000,000 1,190,000,000 1,190,000,000 1,336,500,000 1,190,000,000 1,007,500,000 30,971,500,000 Market Capitalization - SR	% To Sector 82.01 17.99 - % To Sector 24.26 14.80 14.14 3.73 3.16 4.07 4.15 3.76 3.84 4.54 3.45 4.32 4.69 3.84 3.25 - % To Sector	3.16 % To Market 8.61 1.89 10.49 % To Market 0.39 0.24 0.23 0.06 0.05 0.06 0.07 0.06 0.07 0.05 0.07 0.05 0.07 0.05 1.59
Total Telecom. STC Etihad Etisalat Total Insurance Sector NCCI Malath Insurance MEDGULF ALLIANZ SF SALAMA Walaa Insurance Arabian Shield SABB Takaful SANAD SAICO Saudi Indian Gulf Union ATC AI - Ahlia ACIG Total Agricultural NADEC	4,166,593,815 Issued Shares 2,000,000,000 500,000,000 2,500,000,000 Issued Shares 50,000,000 30,000,000 10,000,000 10,000,000 20,000,000 10,000,000 10,000,000 10,000,00	Close price 83.75 73.50 Close price 150.25 152.75 54.75 115.50 98.00 63.00 64.25 116.50 59.50 140.75 106.75 60.75 145.25 119.00 100.75 Close price 63.50	61,457,258,771 Market Capitalization - SR 167,500,000,000 36,750,000,000 204,250,000,000 Market Capitalization - SR 7,512,500,000 4,582,500,000 4,380,000,000 1,155,000,000 1,260,000,000 1,260,000,000 1,165,000,000 1,190,000,000 1,407,500,000 1,336,500,000 1,336,500,000 1,452,500,000 1,190,000,000 1,190,000,000 1,190,000,000 1,190,000,000 1,007,500,000 30,971,500,000 Market Capitalization - SR 2,540,000,000	**To Sector 82.01 17.99 - **To Sector 24.26 14.80 14.14 3.73 3.16 4.07 4.15 3.76 3.84 4.54 3.45 4.32 4.69 3.84 3.25 - **To Sector 25.18	3.16 % To Market 8.61 1.89 10.49 % To Market 0.39 0.24 0.23 0.06 0.05 0.06 0.07 0.06 0.07 0.06 0.07 0.05 0.07 0.05 1.59
Total Telecom. STC Etihad Etisalat Total Insurance Sector NCCI Malath Insurance MEDGULF ALLIANZ SF SALAMA Walaa Insurance Arabian Shield SABB Takaful SANAD SAICO Saudi Indian Gulf Union ATC AI - Ahlia ACIG Total Agricultural NADEC Qassim Agriculture Hail Agriculture	4,166,593,815 Issued Shares 2,000,000,000 500,000,000 2,500,000,000 30,000,000 80,000,000 10,000,000 20,000,000 20,000,000 10,000,000 10,000,000 10,000,00	Close price 83.75 73.50 Close price 150.25 152.75 54.75 115.50 98.00 63.00 64.25 116.50 59.50 140.75 106.75 60.75 145.25 119.00 100.75 Close price 63.50 22.75	61,457,258,771 Market Capitalization - SR 167,500,000,000 36,750,000,000 204,250,000,000 Market Capitalization - SR 7,512,500,000 4,582,500,000 4,380,000,000 1,155,000,000 1,260,000,000 1,260,000,000 1,165,000,000 1,190,000,000 1,407,500,000 1,336,500,000 1,336,500,000 1,452,500,000 1,190,000,000 1,190,000,000 1,190,000,000 1,190,000,000 1,190,000,000 1,190,000,000 1,190,000,000 1,190,000,000 1,190,000,000 1,137,500,000 Market Capitalization - SR 2,540,000,000 1,137,500,000	% To Sector 82.01 17.99 - % To Sector 24.26 14.80 14.14 3.73 3.16 4.07 4.15 3.76 3.84 4.54 3.45 4.32 4.69 3.84 3.25 - % To Sector 25.18 11.28	3.16 % To Market 8.61 1.89 10.49 % To Market 0.39 0.24 0.23 0.06 0.05 0.06 0.07 0.06 0.07 0.05 0.07 0.05 0.07 0.05 1.59
Total Telecom. STC Etihad Etisalat Total Insurance Sector NCCI Malath Insurance MEDGULF ALLIANZ SF SALAMA Walaa Insurance Arabian Shield SABB Takaful SANAD SAICO Saudi Indian Gulf Union ATC AI - Ahlia ACIG Total Agricultural NADEC Qassim Agriculture	4,166,593,815 Issued Shares 2,000,000,000 500,000,000 2,500,000,000 30,000,000 80,000,000 10,000,000 20,000,000 20,000,000 10,000,000 10,000,000 10,000,00	Close price 83.75 73.50 Close price 150.25 152.75 54.75 115.50 98.00 63.00 64.25 116.50 59.50 140.75 106.75 60.75 145.25 119.00 100.75 Close price 63.50 22.75 34.00	61,457,258,771 Market Capitalization - SR 167,500,000,000 36,750,000,000 204,250,000,000 Market Capitalization - SR 7,512,500,000 4,582,500,000 4,380,000,000 1,155,000,000 1,260,000,000 1,260,000,000 1,165,000,000 1,190,000,000 1,407,500,000 1,336,500,000 1,336,500,000 1,452,500,000 1,190,000,000 1,190,000,000 1,190,000,000 1,007,500,000 1,007,500,000 1,007,500,000 1,137,500,000 1,137,500,000 1,137,500,000 1,137,500,000 1,137,500,000 1,020,000,000 1,020,000,000	% To Sector 82.01 17.99 - % To Sector 24.26 14.80 14.14 3.73 3.16 4.07 4.15 3.76 3.84 4.54 3.45 4.32 4.69 3.84 3.25 - % To Sector 25.18 11.28 10.11	3.16 % To Market 8.61 1.89 10.49 % To Market 0.39 0.24 0.23 0.06 0.05 0.06 0.07 0.06 0.07 0.06 0.07 0.05 0.07 0.05 1.59 % To Market 0.13 0.06 0.05

Eastern Agriculture

Jouff Agriculture

Bishah Agriculture

Jazan Development

Total

Market

7,500,000

20,000,000

5,000,000

50,000,000

242,500,000

30,727,926,311

64.00

43.00

69.75

25.00

480,000,000

860,000,000

348,750,000

1,250,000,000

10,086,250,000

1,946,347,160,891.00

4.76

8.53

3.46

12.39

0.02

0.04

0.02

0.06

0.52

100.00

FINANCIAL INDICATORS - 31/12/2007

Company	Close Price	Book Value	P/B Value	EPS (SR)	P/E Ratio	Issued Shares (mn)	Market Cap. (mn)	Market Cap. (%)	Share Holders' Equity (mn)	Net Income (mn)
RIBL	95.00	19.55	4.86	4.67	20.32	625.000	59,375.00	3.05	12,218.01	2,921.55
BJAZ	65.50	19.80	3.31	3.76	17.40	225.000	14,737.50	0.76	4,454.27	846.80
SIBC	58.75	17.04	3.45	2.99	19.65	391.016	22,972.19	1.18	6,663.02	1,169.22
Saudi Hollandi	62.50	17.46	3.58	3.16	19.81	264.600	16,537.50	0.85	4,619.20	834.83
Saudi Fransi	115.75	18.81	6.15	4.72	24.54	562.500	65,109.38	3.35	10,582.86	2,652.77
SABB	143.00	25.83	5.54	6.63	21.56	375.000	53,625.00	2.76	9,685.77	2,487.64
Arab National	121.00	21.85	5.54	5.57	21.71	455.000	55,055.00	2.83	9,943.93	2,535.43
SAMBA	180.00	28.21	6.38	8.01	22.47	600.000	108,000.00	5.55	16,928.42	4,805.65
Al Rajhi	130.25	16.32	7.98	5.15	25.29	1,350.000	175,837.50	9.03	22,030.36	6,953.47
AL Bilad	40.25	10.41	3.87	0.33	121.01	300.000	12,075.00	0.62	3,123.95	99.79
Banking Sector	40.23	19.47	5.82	4.92	23.05	5,148.116	583,324.065	29.97	100,249.78	25,307.13
SABIC	198.50	33.72	5.89	10.52	18.86	2,500.000	496,250.00	25.50	84,293.14	26,305.83
SAFCO	198.50	25.46	7.80	8.90	22.29	200.000	39,700.00	2.04	5,091.07	1,780.80
SARCO	237.50	68.56	3.46	1.80	131.70	6.000	1,425.00	0.07	411.34	
							,			10.82
Ceramic	108.50	23.29	4.66	4.82	22.53	25.000	2,712.50	0.14	582.28	120.39
SAVOLA Group	47.75	17.91	2.67	3.43	13.93	375.000	17,906.25	0.92	6,717.45	1,285.65
Industrialization	50.00	16.59	3.01	1.93	25.90	349.574	17,478.70	0.90	5,799.47	674.73
Pharmaceutical	61.00	35.60	1.71	1.88	32.37	60.000	3,660.00	0.19	2,135.81	113.08
Gas&Industrialization	34.50	13.57	2.54	1.59	21.76	75.000	2,587.50	0.13	1,017.38	118.93
Gypsum	76.00	15.66	4.85	3.54	21.46	31.667	2,406.67	0.12	495.82	112.15
Food	38.75	7.97	4.86	0.71	54.39	20.000	775.00	0.04	159.33	14.25
Cables	57.00	13.58	4.20	3.50	16.26	76.000	4,332.00	0.22	1,032.20	266.36
Saudi Advanced	33.00	18.16	1.82	0.22	147.61	43.200	1,425.60	0.07	784.46	9.66
Saudi Industrial	25.25	5.75	4.39	-0.48	(M)	40.000	1,010.00	0.05	230.12	-19.31
Al Ahsa for Dev.	33.50	10.84	3.09	-0.23	(M)	42.875	1,436.31	0.07	464.86	-9.77
Glass	64.50	15.93	4.05	1.44	44.71	25.000	1,612.50	0.07	398.17	
							,			36.07
Amiantit	34.00	11.25	3.02	0.55	61.44	115.500	3,927.00	0.20	1,299.20	63.92
Alujain	47.50	9.99	4.75	-0.25	(M)	69.200	3,287.00	0.17	691.61	-17.30
FIPCO	87.25	13.07	6.68	2.00	43.67	6.875	599.84	0.03	89.84	13.74
SISCO	34.75	10.97	3.17	0.22	156.55	40.000	1,390.00	0.07	438.74	8.88
Pipes	80.00	19.38	4.13	3.85	20.80	31.500	2,520.00	0.13	610.42	121.18
Nama Chemicals	32.25	10.96	2.94	0.42	76.52	76.500	2,467.13	0.13	838.42	32.24
Maadaniyah	67.50	19.68	3.43	2.03	33.30	16.356	1,104.04	0.06	321.83	33.15
Saudi Chemical	36.25	13.83	2.62	2.23	16.29	63.240	2,292.45	0.12	874.46	140.75
Zamil Industrial	91.50	18.59	4.92	4.41	20.77	45.000	4,117.50	0.21	836.45	198.27
SIIG	67.25	13.45	5.00	2.19	30.76	225.000	15,131.25	0.78	3,025.86	491.99
Sahara Petrochemical	43.25	12.66	3.42	-0.03	(M)	187.500	8,109.38	0.42	2,372.94	-4.95
SADAFCO	46.25	14.73	3.14	1.28	36.26	32.500	1,503.13	0.08	478.59	41.45
Almarai	119.75	26.33	4.55	5.55	21.59	109.000	13,052.75	0.67	2,870.38	604.68
YANSAB	52.75	10.19	4.55 5.18	0.02	2326.11	562.500	29,671.88	1.52	2,870.38 5,730.63	12.76
SPM	76.00	14.94	5.09	3.22	23.63	24.000	1,824.00	0.09	358.47	77.20
Sipchem	62.00	17.52	3.54	2.46	25.17	200.000	12,400.00	0.64	3,503.39	492.71
AL Babtain	81.00	14.86	5.45	3.86	20.97	27.000	2,187.00	0.11	401.20	104.27
APPC	48.25	10.03	4.81	0.02	2607.55	141.375	6,821.34	0.35	1,417.60	2.62
AlAbdullatif	68.50	16.30	4.20	3.04	22.51	65.000	4,452.50	0.23	1,059.72	197.80
Saudi Kayan	26.00	-	-	-	-	1,500.000	39,000.00	2.00	-	-
SVCP	109.00	12.64	8.62	3.56	30.61	15.000	1,635.00	0.08	189.57	53.42
MESC	83.75	12.32	6.80	3.91	21.42	32.000	2,680.00	0.14	394.10	125.11
Industrial Sector		18.43	5.49	4.51	22.46	7,454.362	754,891.205	38.79	137,416.31	33,613.51
Arab Cement	96.00	21.60	4.44	4.57	21.02	80.000	7,680.00	0.39	1,728.28	365.29
Yamamah Cement	94.25	19.23	4.90	5.30	17.77	135.000	12,723.75	0.65	2,595.85	716.14
Saudi Cement	127.00	25.20	5.04	6.59	19.26	102.000	12,954.00	0.67	2,570.10	672.56
Qassim Cement	181.00	30.56	5.92	10.23	17.69	45.000	8,145.00	0.42	1,375.05	460.51
Southern Cement	87.25	15.64	5.58	4.89	17.83	140.000	12,215.00	0.63	2,189.58	685.12
Yanbu Cement	94.25	21.08	4.47	6.26	15.07	105.000	9,896.25	0.51	2,213.26	656.82
Eastern Cement	94.23 89.00	22.45	3.97	6.29	14.14	86.000	7,654.00	0.31		
Tabuk Cement	89.00 42.00	13.47	3.97	2.36	14.14	90.000	7,654.00 3.780.00	0.39	1,930.27 1,212.06	541.14 212.27

Hotels Real Estate Shipping SAPTCO SASCO Anaam Holding Tihama Assir Taiba Makkah Mubarrad Al Baha Saudi Export Arriyadh Development Thim'ar Shams Fitaihi Jarir Aldrees SRMG Emaar E.C Red Sea AlHokair Jabal Omar Budget Saudi SPPC kingdom AlkhaleejTrng Dar Al Arkan Services Sector	39.75 51.25 25.00 17.50 26.75 16.50 42.25 42.25 35.75 44.50 41.75 35.50 67.00 24.50 53.50	15.76 25.42 14.47 11.37 8.97 0.88 13.92 23.60 20.20 18.91	2.52 2.02 1.73 1.54 2.98 18.74 3.03 1.79	1.27 1.26 1.28 0.61 0.18 -2.37 1.46	31.25 40.64 19.53 28.71 152.26 (M)	50.000 120.000 315.000 125.000 45.000	1,987.50 6,150.00 7,875.00 2,187.50	0.10 0.32 0.40 0.11	787.82 3,050.33 4,559.22	63.61 151.34 403.28
Shipping SAPTCO SASCO Anaam Holding Tihama Assir Taiba Makkah Mubarrad Al Baha Saudi Export Arriyadh Development Thim'ar Shams Fitaihi Jarir Aldrees SRMG Emaar E.C Red Sea AlHokair Jabal Omar Budget Saudi SPPC kingdom AlkhaleejTrng Dar Al Arkan	25.00 17.50 26.75 16.50 42.25 42.25 35.75 44.50 41.75 35.50 67.00 24.50	14.47 11.37 8.97 0.88 13.92 23.60 20.20 18.91	1.73 1.54 2.98 18.74 3.03 1.79	1.28 0.61 0.18 -2.37	19.53 28.71 152.26	315.000 125.000	7,875.00 2,187.50	0.40	4,559.22	403.28
SAPTCO SASCO Anaam Holding Tihama Assir Taiba Makkah Mubarrad Al Baha Saudi Export Arriyadh Development Thim'ar Shams Fitaihi Jarir Aldrees SRMG Emaar E .C Red Sea AlHokair Jabal Omar Budget Saudi SPPC kingdom AlkhaleejTrng Dar Al Arkan Services Sector	17.50 26.75 16.50 42.25 42.25 35.75 44.50 41.75 35.50 67.00 24.50	11.37 8.97 0.88 13.92 23.60 20.20 18.91	1.54 2.98 18.74 3.03 1.79	0.61 0.18 -2.37	28.71 152.26	125.000	2,187.50		· ·	
SASCO Anaam Holding Tihama Assir Taiba Makkah Mubarrad Al Baha Saudi Export Arriyadh Development Thim'ar Shams Fitaihi Jarir Aldrees SRMG Emaar E. C Red Sea All-lokair Jabal Omar Budget Saudi SPPC kingdom AlkhaleejTrng Dar Al Arkan Services Sector	26.75 16.50 42.25 42.25 35.75 44.50 41.75 35.50 67.00 24.50	8.97 0.88 13.92 23.60 20.20 18.91	2.98 18.74 3.03 1.79	0.18 -2.37	152.26			0.11	1 420 95	
Anaam Holding Tihama Assir Taiba Makkah Mubarrad Al Baha Saudi Export Arriyadh Development Thim'ar Shams Fitaihi Jarir Aldrees SRMG Emaar E. C Red Sea AlHokair Jabal Omar Budget Saudi SPPC kingdom AlkhaleejTrng Dar Al Arkan Services Sector	16.50 42.25 42.25 35.75 44.50 41.75 35.50 67.00 24.50	0.88 13.92 23.60 20.20 18.91	18.74 3.03 1.79	-2.37		45 000			1,420.85	76.18
Tihama Assir Taiba Makkah Mubarrad Al Baha Saudi Export Arriyadh Development Thim'ar Shams Fitaihi Jarir Aldrees SRMG Emaar E. C Red Sea AlHokair Jabal Omar Budget Saudi SPPC kingdom AlkhaleejTrng Dar Al Arkan Services Sector	42.25 42.25 35.75 44.50 41.75 35.50 67.00 24.50	13.92 23.60 20.20 18.91	3.03 1.79		(M)	45.000	1,203.75	0.06	403.59	7.91
Assir Taiba Makkah Mubarrad Al Baha Saudi Export Arriyadh Development Thim'ar Shams Fitaihi Jarir Aldrees SRMG Emaar E. C Red Sea AlHokair Jabal Omar Budget Saudi SPPC kingdom AlkhaleejTrng Dar Al Arkan Services Sector	42.25 35.75 44.50 41.75 35.50 67.00 24.50	23.60 20.20 18.91	1.79	1.46		120.000	1,980.00	0.10	105.68	-283.84
Assir Taiba Makkah Mubarrad Al Baha Saudi Export Arriyadh Development Thim'ar Shams Fitaihi Jarir Aldrees SRMG Emaar E.C Red Sea AlHokair Jabal Omar Budget Saudi SPPC kingdom AlkhaleejTrng Dar Al Arkan Services Sector	42.25 35.75 44.50 41.75 35.50 67.00 24.50	23.60 20.20 18.91	1.79		29.00	15.000	633.75	0.03	208.83	21.86
Taiba Makkah Mubarrad Al Baha Saudi Export Arriyadh Development Thim'ar Shams Fitaihi Jarir Aldrees SRMG Emaar E. C Red Sea All-lokair Jabal Omar Budget Saudi SPPC kingdom AlkhaleejTrng Dar Al Arkan Services Sector	35.75 44.50 41.75 35.50 67.00 24.50	20.20 18.91		2.25	18.74	126.389	5,339.94	0.27	2,982.47	284.91
Makkah Mubarrad Al Baha Saudi Export Arriyadh Development Thim'ar Shams Fitaihi Jarir Aldrees SRMG Emaar E. C Red Sea AlHokair Jabal Omar Budget Saudi SPPC kingdom AlkhaleejTrng Dar Al Arkan	44.50 41.75 35.50 67.00 24.50	18.91	1.77	2.65	13.47	150.000	5,362.50	0.28	3,029.63	398.16
Mubarrad Al Baha Saudi Export Arriyadh Development Thim'ar Shams Fitaihi Jarir Aldrees SRMG Emaar E.C Red Sea AlHokair Jabal Omar Budget Saudi SPPC kingdom AlkhaleejTrng Dar Al Arkan	41.75 35.50 67.00 24.50		2.35	1.13	39.50	164.816	7,334.32	0.38	3,117.03	185.68
Al Baha Saudi Export Arriyadh Development Thim'ar Shams Fitaihi Jarir Aldrees SRMG Emaar E. C Red Sea AlHokair Jabal Omar Budget Saudi SPPC kingdom AlkhaleejTrng Dar Al Arkan Services Sector	35.50 67.00 24.50	9.02	4.63	0.45	91.94	18.000	751.50	0.04	162.35	8.17
Saudi Export Arriyadh Development Thim'ar Shams Fitaihi Jarir Aldrees SRMG Emaar E.C Red Sea AlHokair Jabal Omar Budget Saudi SPPC kingdom AlkhaleejTrng Dar Al Arkan Services Sector	67.00 24.50	8.67	4.09	-0.39	(M)	15.000	532.50	0.03	130.04	-5.91
Arriyadh Development Thim'ar Shams Fitaihi Jarir Aldrees SRMG Emaar E. C Red Sea AlHokair Jabal Omar Budget Saudi SPPC kingdom AlkhaleejTrng Dar Al Arkan Services Sector	24.50	10.00	6.70	0.41	163.75	10.800	723.60	0.04	107.99	4.42
Thim'ar Shams Fitaihi Jarir Aldrees SRMG Emaar E. C Red Sea AlHokair Jabal Omar Budget Saudi SPPC kingdom AlkhaleejTrng Dar Al Arkan		13.56	1.81	0.69	35.44	100.000	2,450.00	0.13	1,355.96	69.14
Shams Fitaihi Jarir Aldrees SRMG Emaar E. C Red Sea AlHokair Jabal Omar Budget Saudi SPPC kingdom AlkhaleejTrng Dar Al Arkan Services Sector		8.65	6.19	-0.52	(M)	10.000	535.00	0.03	86.48	-5.21
Fitaihi Jarir Aldrees SRMG Emaar E .C Red Sea AlHokair Jabal Omar Budget Saudi SPPC kingdom Alkhaleej Trng Dar Al Arkan Services Sector	48.50	7.27	6.68	-0.29	(M)	10.150	492.28	0.03		-2.94
Jarir Aldrees SRMG Emaar E .C Red Sea AlHokair Jabal Omar Budget Saudi SPPC kingdom AlkhaleejTrng Dar Al Arkan									73.75	
Aldrees SRMG Emaar E. C Red Sea AlHokair Jabal Omar Budget Saudi SPPC kingdom AlkhaleejTrng Dar Al Arkan Services Sector	46.00	16.13	2.85	-0.05	(M)	38.500	1,771.00	0.09	620.90	-1.87
SRMG Emaar E. C Red Sea AlHokair Jabal Omar Budget Saudi SPPC kingdom AlkhaleejTrng Dar Al Arkan Services Sector	157.50	22.49	7.00	8.82	17.87	30.000	4,725.00	0.24	674.77	264.47
Emaar E .C Red Sea AlHokair Jabal Omar Budget Saudi SPPC kingdom AlkhaleejTrng Dar Al Arkan Services Sector	65.75	14.30	4.60	2.45	26.80	20.000	1,315.00	0.07	286.00	49.07
Red Sea AlHokair Jabal Omar Budget Saudi SPPC kingdom AlkhaleejTrng Dar Al Arkan Services Sector	58.75	16.92	3.47	4.79	12.27	80.000	4,700.00	0.24	1,353.44	382.93
AlHokair Jabal Omar Budget Saudi SPPC kingdom AlkhaleejTrng Dar Al Arkan Services Sector	22.75	9.93	2.29	-0.02	(M)	850.000	19,337.50	0.99	8,443.39	-16.11
Jabal Omar Budget Saudi SPPC kingdom AlkhaleejTrng Dar Al Arkan Services Sector	68.75	16.68	4.12	4.32	15.91	30.000	2,062.50	0.11	500.28	129.64
Budget Saudi SPPC kingdom AlkhaleejTrng Dar Al Arkan Services Sector	63.25	12.51	5.06	3.80	16.65	70.000	4,427.50	0.23	875.37	265.91
SPPC kingdom AlkhaleejTrng Dar Al Arkan Services Sector	26.75	-	-	-	-	671.400	17,959.95	0.92	i - '	-
kingdom AlkhaleejTrng Dar Al Arkan Services Sector	122.75	15.76	7.79	4.38	28.04	18.300	2,246.33	0.12	288.40	80.12
AlkhaleejTmg Dar Al Arkan Services Sector	41.25	10.87	3.79	1.61	25.56	60.000	2,475.00	0.13	652.24	96.84
Dar Al Arkan Services Sector	12.50	9.57	1.31	0.15	85.61	6,300.000	78,750.00	4.05	60,268.45	919.87
Services Sector	165.00	14.34	11.51	4.63	35.64	8.000	1,320.00	0.07	114.68	37.04
	73.50	19.65	3.74	3.36	21.88	540.000	39,690.00	2.04	10,611.68	1,813.95
Condition of the		10.51	2.13	0.53	41.92	10,111.355	226,318.91	11.63	106,271.60	5,398.63
Saudi Electricity	14.75	11.67	1.26	0.38	38.99	4,166.594	61,457.26	3.16	48,635.95	1,576.35
Electricity Sector		11.67	1.26	0.38	38.99	4,166.594	61,457.26	3.16	48,635.95	1,576.35
STC	83.75	17.56	4.77	5.88	14.25	2,000.000	167,500.00	8.61	35,119.64	11,751.35
Etihad Etisalat	73.50	10.80	6.81	2.39	30.75	500.000	36,750.00	1.89	5,398.06	1,194.97
Telecom. Sector		16.21	5.04	5.18	15.78	2,500.000	204,250.00	10.49	40,517.70	12,946.31
NCCI	150.25	34.60	4.34	11.82	12.72	50.000	7,512.50	0.39	1,729.83	590.80
Malath Insurance	152.75	9.55	15.99	-0.89	(M)	30.000	4,582.50	0.24	286.58	-26.84
MEDGULF	54.75	-	-	-	-	80.000	4,380.00	0.23	i - '	-
ALLIANZ SF	115.50	-	-	-	-	10.000	1,155.00	0.06	- '	-
SALAMA	98.00	-	-	-	-	10.000	980.00	0.05	i -	-
Walaa Insurance	63.00	-	-	-	-	20.000	1,260.00	0.06	i - '	-
Arabian Shield	64.25	-	-	-	-	20.000	1,285.00	0.07	- ⁻	-
SABB Takaful	116.50	-	-	-	-	10.000	1,165.00	0.06		-
SANAD	59.50	-	-	-	-	20.000	1,190.00	0.06	-	-
SAICO	140.75	-	-	_	_	10.000	1,407.50	0.07		-
Saudi Indian	106.75	-	_	_	-	10.000	1,067.50	0.05	! -	_
Gulf Union	60.75	_	_	_	_	22.000	1,336.50	0.07	 	_
ATC	145.25	_		_		10.000	1,452.50	0.07		1 -
Al - Ahlia	119.00			-		10.000	1,190.00	0.06		1
ACIG	100.75	-	-	-		10.000	1,007.50	0.05	- -	
Insurance Sector		6.26	15.36	1.75	54.92	322.000	30,971.50	1.59	2,016.41	563.97
NADEC	63.50	24.74	2.57	2.08	30.55	40.000	2,540.00	0.13	989.78	83.15
Qassim Agriculture	22.75	8.11	2.80	-0.27	(M)	50.000	1,137.50	0.06	405.64	-13.37
Hail Agriculture	34.00	14.54	2.34	1.25	27.27	30.000	1,020.00	0.05	436.14	37.41
Tabuk Agriculture	56.75	19.17	2.96	1.41	40.18	20.000	1,135.00	0.06	383.31	28.25
Saudi Fisheries	65.75	9.89	6.65	-1.55	(M)	20.000	1,315.00	0.07	197.81	-30.92
Eastern Agriculture	64.00	12.17	5.26	-0.58	(M)	7.500	480.00	0.02	91.27	-4.37
Jouff Agriculture	43.00	20.19	2.13	2.67	16.10	20.000	860.00	0.02		
Bishah Agriculture									403.73	53.42
Jazan Development	60.75	11.298	6.17	-7.403	(M)	5.000 50.000	348.75 1,250.00	0.02 0.06	56.49 765.07	-37.02 19.26
Agricultural Sector	69.75		1.62	0.20						1 7 ZD
Agricultur di Stettoi	69.75 25.00	15.30	1.63 2.70	0.39	64.90 74.27					
Market			1.63 2.70	0.39 0.56	74.27	242.500	10,086.25	0.52	3,729.22	135.81

All financial information and indicators are based on the corporate financial results for the recent 4 quarters (Q 3 - 2007 as latest).