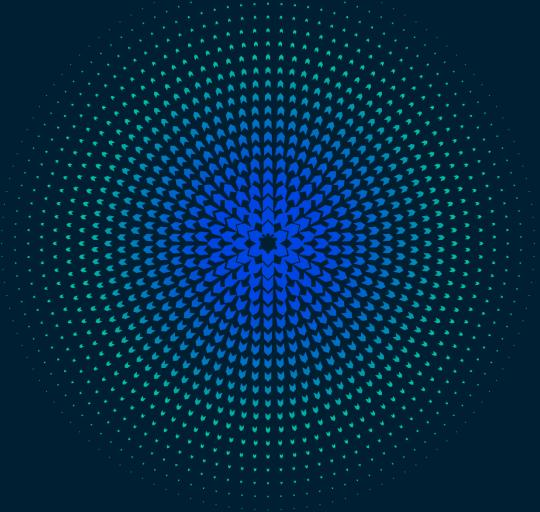

Weekly Stock Market Ownership and Trading Activity Report





**Market Reports** 

Week Ending 11 August 2022



# Definitions

# Weekly Stock Market Ownership and Trading Activity Report

#### **Definitions**



Nationality	Investor Type	Description
	Individuals*	Saudi Individuals have been classified under 4 categories as defined below:
	Retail	Retail investors are Saudi individuals , excluding IPIs (see below) and HNWIs.
	High Net Worth Investors (HNWIs)	HNWIs are Saudi individuals who have had an average portfolio size of SAR 1m (and above) for the preceding 12 months, excluding IPIs (see below).
	Individual Professional Investors (IPIs)	IPIs are Saudi individuals who have had an average portfolio size of SAR 50m (and above) for the preceding 12 months and a portfolio turnover ratio of not more than 4 times annually.
Saudi	Individual DPMs	Saudi individual investment account in which the manager (Authorized Person) makes the buy/sell decisions for its client without referring to the account owner (based on to the agreed terms between them).
Sadai	Institutions	Saudi Institutions have been classified under 4 categories as defined below:
	Corporates	Saudi company with a commercial registration permitting its investment in the stock market .
	Mutual Funds	A mutual fund managed by an Authorized Person and licensed by the CMA.
	Government Related Entities (GREs)	A Government entity or a supranational authority recognized by the CMA.
	Institutional DPMs	Saudi institutional investment account in which the manager (Authorized Person) makes the buy/sell decisions for its client without referring to the account owner (based on to the agreed terms between them).
	Individuals*	GCC natural person
GCC	Institutions	GCC legal person with a commercial registration certificate (corporate or mutual fund), in addition to GCC government entities.
	GCC DPMs	GCC investment account (institutional or individual) in which the manager (Authorized Person) makes the buy/sell decisions for its client without referring to the account owner (based on to the agreed terms between them).
	SWAP Holders	Authorized Person with the permission to enter into SWAP agreements to transfer the economic benefits of its ownership of shares in Saudi companies listed on the Saudi Stock Exchange to its non-resident foreign clients.
	Foreign Residents & Others	Investors with valid residency permit (Iqama) and others (excluding SWAP, QFI, DPM & Strategic Investors)
Foreign	QFIs	Qualified Foreign Institutional investors registered with the CMA in accordance with the QFI Rules, to invest in shares listed on the Saudi Stock Exchange.
	Foreign DPMs	Foreign resident investment account in which the manager (Authorized Person) makes the buy/sell decisions for its client without referring to the account owner (based on to the agreed terms between them).
	Strategic Investors	Foreign investors considered founders and partners of Saudi listed companies.

\*Nomu-Parallel Market Individual Investors Individuals who fulfill any of the following:

- Conducted transactions not less than SAR 40m, and not less than 10 transaction in each quarter during last 12 months.
- Have an average portfolio size of SAR 5m for the preceding 12 months
- Worked for at least 3 years in financial sectors.
- Hold General Securities Qualification Certificate which is recognized by the Authority.
- Holds professional certificate that is related to securities business and accredited by an internationally recognized entity



Main Market - Value Traded & Ownership Breakdown

## Value Traded (by Nationality and Investor Type)



### Main Market Value Traded Breakdown - By Nationality and Investor Type

N. 41 . 12		Buy	/	Sel	l e	Net Value Traded			
Nationality	Investor Type	SAR	% of Total Buys	SAR	% of Total Sells	SAR (Buy - Sell)	Difference (% Buy - % Sell)		
	Individuals:								
	Retail	16,606,736,607	48.24%	16,555,893,839	48.09%	50,842,768	0.15%		
	HNWIs	8,843,776,269	25.69%	8,852,370,340	25.71%	-8,594,071	-0.02%		
	IPIs	922,908,882	2.68%	932,751,756	2.71%	-9,842,873	-0.03%		
	Individual DPMs	353,388,985	1.03%	340,926,793	0.99%	12,462,192	0.04%		
	Sub Total (Individuals)	26,726,810,743	77.63%	26,681,942,727	77.50%	44,868,016	0.13%		
Saudi	Institutions:								
	Corporates	1,078,482,361	3.13%	2,375,517,183	6.90%	-1,297,034,822	-3.77%		
	Mutual Funds	1,029,314,537	2.99%	1,283,490,232	3.73%	-254,175,695	-0.74%		
	GRE's	348,077,645	1.01%	70,604,628	0.21%	277,473,017	0.81%		
	Institution DPMs	236,920,149	0.69%	269,059,902	0.78%	-32,139,753	-0.09%		
	Sub Total (Institutions)	2,692,794,692	7.82%	3,998,671,945	11.61%	-1,305,877,253	-3.79%		
	Total Saudi Investors	29,419,605,435	85.45%	30,680,614,672	89.11%	-1,261,009,236	-3.66%		
	Individuals	51,036,829	0.15%	66,999,338	0.19%	-15,962,509	-0.05%		
000	Institutions	252,317,381	0.73%	255,108,807	0.74%	-2,791,425	-0.01%		
GCC	GCC DPMs	19,717,918	0.06%	3,300,381	0.01%	16,417,537	0.05%		
	Total GCC Investors	323,072,128	0.94%	325,408,525	0.95%	-2,336,397	-0.01%		
	SWAP Holders	32,706,931	0.10%	20,134,076	0.06%	12,572,856	0.04%		
	Foreign Residents & Others	557,581,303	1.62%	571,716,149	1.66%	-14,134,846	-0.04%		
	QFIs	4,093,497,137	11.89%	2,828,011,657	8.21%	1,265,485,480	3.68%		
Foreign	Foreign DPMs	1,855,957	0.01%	2,433,813	0.01%	-577,856	0.00%		
	Strategic Investor	0	0.00%	0	0.00%	0	0.00%		
	Total Foreign Investors	4,685,641,328	13.61%	3,422,295,694	9.94%	1,263,345,634	3.67%		
<b>Grand T</b>	otal	34,428,318,891	100.00%	34,428,318,891	100.00%				

#### Value Traded (by Investor Classification)



Main Market Value Traded Breakdown - By Investor Classification										
	Buy	,	Sell			Net Value Traded				
Investor Classification	SAR	% of Total Buys	SAR	% of Total Sells		SAR (Buy - Sell)	Difference (% Buy - % Sell)			
Institutional	8,369,187,884	24.31%	8,381,339,227	24.34%		-12,151,343	-0.04%			
Non-Institutional	26,059,131,007	75.69%	26,046,979,664	75.66%		12,151,343	0.04%			
<b>Grand Total</b>	34,428,318,891	100.00%	34,428,318,891	100.00%						

#### **Definitions**

#### Institutional:

Refers to investors with institutional behavior including GREs, Saudi Corporates, Saudi Mutual Funds, Saudi and Non-Saudi DPMs, Saudi Individual Professional Investors (IPI), SWAP Holders, Foreign Strategic Partners and Qualified Foreign Investors (QFI).

#### Non Institutional:

Refers to investors with non-institutional behavior including Saudi Retail Investors, Saudi High Net Worth Investors (HNWI), GCC Individuals and Foreign Residents.

### Ownership Value (by Nationality and Investor Type)



#### Main Market Ownership Breakdown - By Nationality and Investor Type As of 04 August 2022 As of 11 August 2022 **Weekly Change** Ownership Ownership Ownership **Nationality** Investor Type **Holding Value Holding Value ∆ Holding Value** (SAR) (SAR) (SAR) Free Float Issue d Free Float A Issued Δ FreeFloat Issued (%) Individuals: 4,830,728,794 0.01% 0.10% Retail 145,506,174,924 1.23% 5.79% 150,336,903,718 1.24% 5.89% 10.02% 10.02% -0.01% **HNWIs** 250.431.021.542 2.11% 255.686.235.833 2.10% 5.255.214.291 0.01% **IPIs** 450,476,612,006 3.80% 14.29% 459,218,071,368 3.77% 14.31% 8,741,459,362 -0.03% 0.02% Individual DPMs 10,168,802,961 0.09% 0.41% 10,298,148,331 0.08% 0.41% 129,345,370 0.00% 0.00% Sub Total (Individuals) nstitutions: Saudi Corporates 959,100,597,717 8.09% 23.23% 979,622,210,814 8.05% 22.99% 20,521,613,097 -0.04% -0.24% Mutual Funds 310,129,494,361 2.62% 9.24% 314,356,782,377 2.58% 9.19% 4,227,288,016 -0.03% -0.04% GRE's 9.226.167.216.985 77.83% 19.69% 9.489.962.334.573 77.96% 19.81% 263.795.117.588 0.13% 0.11% Institution DPMs 69.468.669.354 0.59% 2.70% 70.286.440.419 0.58% 2.69% 817.771.065 -0.01% -0.01% Sub Total (Institutions) 10,854,227,768,183 89.17% Total Saudi Investors 11,421,448,589,851 96.35% 85.37% 11,729,767,127,433 96.36% 85.31% 308,318,537,582 -0.06% Individuals 3,209,884,255 0.03% 0.13% 3,292,489,511 0.03% 0.13% 82,605,255 0.00% 0.00% Institutions 50.420.672.308 0.43% 1.48% 51.337.714.366 0.42% 1.48% 917.042.058 0.00% 0.00% GCC 0.00% GCC DPMs 369.896.506 0.00% 0.02% 403,265,402 0.00% 0.02% 33,368,897 0.00% **Total GCC Investors** 0.46% 0.45% 54,000,453,069 55,033,469,279 1,033,016,209 0.02% 0.10% 0.00% **SWAP Holders** 2,311,769,179 2,388,613,827 0.02% 0.10% 76,844,648 0.00% Foreign Residents & Others 10,080,699,283 0.09% 0.41% 10,325,876,465 0.08% 0.41% 245,177,182 0.00% 0.00% QFIs 300.556.916.771 2.54% 12.50% 2.53% 12.55% 0.00% 0.06% 308.164.851.051 7.607.934.280 **Foreign** Foreign DPMs 0.00% 0.00% 0.00% 0.00% 48,341,782 47,919,717 0.00% -422,065 0.00% Strategic Investors 66.094.203.912 0.56% 0.00% 66.954.188.034 0.55% 0.00% 859.984.122 -0.01% 0.00% Total Foreign Investors 379.091.930.927 13.00% 387.881.449.093 13.06% 8,789,518,167 0.06% **Grand Total** 11,854,540,973,847 12,172,682,045,805 100.00% 100.00% 100.00% 100.00% 318,141,071,958

### Ownership Value (by Investor Classification)



Main Market Ownership Breakdown - By Investor Classification											
	As of 04 August 2022			As of 11 August 2022				Weekly Change			
Investor Classification		Ownership			Ownership				Ownership		
	Holding Value (SAR)	Issued (%)	FreeFloat (%)	Holding Value (SAR)	Issued (%)	FreeFloat (%)		∆ Holding Value (SAR)	Δ Issued (%)	Δ FreeFloat (%)	
Institutional	11,446,561,569,848	96.55%	83.65%	11,754,393,963,613	96.55%	83.54%		307,832,393,765	0.00%	-0.10%	
Non-Institutional	407,979,403,998	3.45%	16.35%	418,288,082,192	3.45%	16.46%		10,308,678,193	0.00%	0.10%	
<b>Grand Total</b>	11,854,540,973,847	100.00%	100.00%	12,172,682,045,805	100.00%	100.00%		318,141,071,958			


#### **Definitions**

#### Institutional:

Refers to investors with institutional behavior including GREs, Saudi Corporates, Saudi Mutual Funds, Saudi and Non-Saudi DPMs, Saudi Individual Professional Investors (IPI), SWAP Holders, Foreign Strategic Partners and Qualified Foreign Investors (QFI).

#### Non Institutional:

Refers to investors with non-institutional behavior including Saudi Retail Investors, Saudi High Net Worth Investors (HNWI), GCC Individuals and Foreign Residents.



Nomu-Parallel Market - Value Traded &Ownership Breakdown

### Weekly Report – Nomu-Parallel Market

Institutions

### Value Traded (by Nationality, Investor Type, & Classification)

72 600



0.05% 0.05% 0.00% 0.24% -0.12%

72 600

#### Nomu-Parallel Market Value Traded Breakdown - By Nationality and Investor Type Buy Sell **Net Value Traded Nationality Investor Type** SAR Difference SAR % of Total Buys SAR % of Total Sells (Buy - Sell) (% Buy - % Sell) Individuals 136,730,168 128,135,571 82.85% 88.41% -8,594,597 -5.56% 8.39% 5.44% Corporates 12,970,712 8,410,458 4,560,254 2.95% Saudi Institution 4,861,309 3.14% 1,090,333 0.70% 3,770,976 2.44% Total Saudi Investors 145,967,592 94.38% 146,230,958 94.55% -263,367 -0.17% Individuals 0.00% 0.00% 0.00% GCC

0.00%

<b>Grand T</b>	otal	154,660,887	100.00%	154,660,887	100.00%	
Total Foreign Investor		8,620,696	5.57%	8,429,929	5.45%	190,767
Foreign	QFIs	4,706,538	3.04%	4,886,619	3.16%	-180,081
Fereign	Foreign Residents	3,914,158	2.53%	3,543,310	2.29%	370,848
	SWAP Holders	0	0.00%	0	0.00%	0
	Total GCC Investors	72,600	0.05%	0 0.00%   0 0.00%   3,543,310 2.29%   4,886,619 3.16%   8,429,929 5.45%	72,600	
200	montanono	12,000	0.0070	ů.	0.0070	72,000

0.05%

Nomu-Parallel Market Value Traded Breakdown - By Investor Classification											
Investor Classification	В	uy	Sell			Net Value Traded					
	SAR	SAR % of Total Buys SAR %		% of Total Sells		SAR (Buy - Sell)	Difference (% Buy - % Sell)				
Institutional	22,611,159	14.62%	14,387,409	9.30%		8,223,749	5.32%				
Non-Institutional	132,049,729	85.38%	140,273,478	90.70%		-8,223,749	-5.32%				
<b>Grand Total</b>	154,660,887	100.00%	154,660,887	100.00%							

#### Institutional:

Refers to investors with institutional behavior including Saudi Corporates and Institutions (GREs & Mutual Funds), GCC Institutions (GREs, Corporate & Mutual Funds), SWAP Holders, and Qualified Foreign Investors (QFI).

#### Non Institutional:

Refers to investors with non-institutional behavior including Qualified Saudi and GCC Individuals and Qualified Foreign Residents.

### Weekly Report – Nomu-Parallel Market





		As of 04 August 2022			As of 11	August 20	22	Weekly Change				
Nationality	Investor Type	Holding Value (SAR)	Ownership		Holding Value	Ownership		Δ Holding Value	Δ Ownership (%)			
			Issued (%)	FreeFloat (%)	(SAR)	Issued (%)	FreeFloat (%)	(SAR)	ΔIssued (%)	Δ FreeFloat (%)		
	Individuals	17,969,184,995	47.17%	42.83%	18,062,776,298	47.13%	42.73%	93,591,303	-0.04%	-0.10%		
Saudi	Corporates	15,825,534,314	41.54%	43.19%	15,850,790,616	41.36%	43.00%	25,256,302	-0.18%	-0.19%		
Saudi	Institution	3,840,088,991	10.08%	10.47%	3,938,792,032	10.28%	10.68%	98,703,041	0.20%	0.21%		
	Total Saudi Investors	37,634,808,300	98.80%	96.49%	37,852,358,945	98.77%	96.41%	217,550,646	-0.03%	-0.08%		
	Individuals	5,251,201	0.01%	0.04%	5,355,852	0.01%	0.04%	104,651	0.00%	0.00%		
GCC	Institutions	46,911,313	0.12%	0.36%	48,207,491	0.13%	0.37%	1,296,178	0.00%	0.01%		
	Total GCC Investors	52,162,514	0.14%	0.40%	53,563,343	0.14%	0.41%	1,400,829	0.00%	0.01%		
	SWAP Holders	94,533,530	0.25%	0.72%	96,694,455	0.25%	0.74%	2,160,925	0.00%	0.01%		
	Foreign Residents	25,264,813	0.07%	0.19%	25,253,876	0.07%	0.19%	-10,937	0.00%	0.00%		
Foreign	QFIs	286,602,965	0.75%	2.19%	295,673,684	0.77%	2.25%	9,070,719	0.02%	0.06%		
	Total Foreign Investors	406,401,308	1.07%	3.11%	417,622,015	1.09%	3.18%	11,220,706	0.02%	0.07%		
Frand T	otal	38,093,372,122	100.00%	100.00%	38,323,544,303	100.00%	100.00%	230,172,181				

Nomu-Parallel Market Ownership Breakdown - By Investor Classification											
Investor Classification	As of 04	2	As of 11 August 2022				Weekly Change				
	Holding Value	Ownership (%)		Holding Value	Ownership (%)			∆ Holding Value	Ownership		
	(SAR)	Issued (%)	FreeFloat (%)	(SAR)	Issued FreeFloat (%)		(SAR)	Δ Issued (%)	Δ FreeFloat (%)		
Institutional	20,093,671,113	52.75%	56.94%	20,230,158,278	52.79%	57.04%		136,487,165	0.04%	0.10%	
Non-Institutional	17,999,701,009	47.25%	43.06%	18,093,386,025	47.21%	42.96%		93,685,016	-0.04%	-0.10%	
Grand Total	38,093,372,122	100.00%	100.00%	38,323,544,303	100.00%	100.00%		230,172,181			

#### Institutional:

Refers to investors with institutional behavior including Saudi Corporates and Institutions (GREs & Mutual Funds), GCC Institutions (GREs, Corporate & Mutual Funds), SWAP Holders, and Qualified Foreign Investors (QFI).

#### Non Institutional:

Refers to investors with non-institutional behavior including Qualified Saudi and GCC Individuals and Qualified Foreign Residents.





