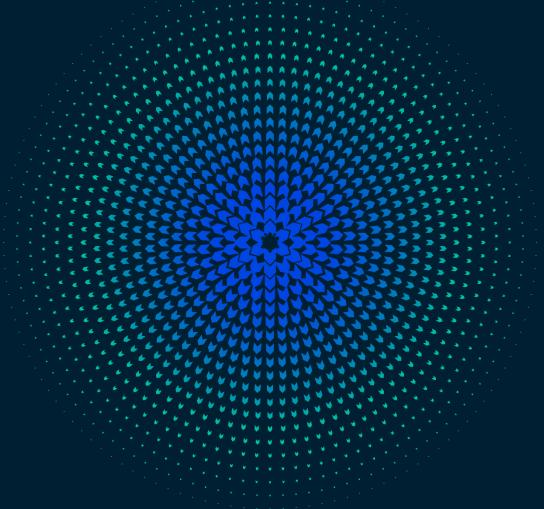

Weekly Stock
Market Ownership
and Trading Activity
Report





Market Reports

Week Ending 21 December - 2023



Definitions

Weekly Stock Market Ownership and Trading Activity Report


Definitions



Nationality	Investor Type	Description
	Individuals*	Saudi Individuals have been classified under 4 categories as defined below:
	Retail	Retail investors are Saudi individuals , excluding IPIs (see below) and HNWIs.
	High Net Worth Investors (HNWIs)	HNWIs are Saudi individuals who have had an average portfolio size of SAR 1m (and above) for the preceding 12 months, excluding IPIs (see below).
	Individual Professional Investors (IPIs)	IPIs are Saudi individuals who have had an average portfolio size of SAR 50m (and above) for the preceding 12 months and a portfolio turnover ratio of not more than 4 times annually.
Saudi	Individual DPMs	Saudi individual investment account in which the manager (Authorized Person) makes the buy/sell decisions for its client without referring to the account owner (based on to the agreed terms between them).
Sadai	Institutions	Saudi Institutions have been classified under 4 categories as defined below:
	Corporates	Saudi company with a commercial registration permitting its investment in the stock market .
	Mutual Funds	A mutual fund managed by an Authorized Person and licensed by the CMA.
	Government Related Entities (GREs)	A Government entity or a supranational authority recognized by the CMA.
	Institutional DPMs	Saudi institutional investment account in which the manager (Authorized Person) makes the buy/sell decisions for its client without referring to the account owner (based on to the agreed terms between them).
	Individuals*	GCC natural person
GCC	Institutions	GCC legal person with a commercial registration certificate (corporate or mutual fund), in addition to GCC government entities.
	GCC DPMs	GCC investment account (institutional or individual) in which the manager (Authorized Person) makes the buy/sell decisions for its client without referring to the account owner (based on to the agreed terms between them).
	SWAP Holders	Authorized Person with the permission to enter into SWAP agreements to transfer the economic benefits of its ownership of shares in Saudi companies listed on the Saudi Stock Exchange to its non-resident foreign clients.
	Foreign Residents & Others	Investors with valid residency permit (Iqama) and others (excluding SWAP, QFI, DPM & Strategic Investors)
Foreign	QFIs	Qualified Foreign Institutional investors registered with the CMA in accordance with the QFI Rules, to invest in shares listed on the Saudi Stock Exchange.
	Foreign DPMs	Foreign resident investment account in which the manager (Authorized Person) makes the buy/sell decisions for its client without referring to the account owner (based on to the agreed terms between them).
	Strategic Investors	Foreign investors considered founders and partners of Saudi listed companies.

*Nomu-Parallel Market Individual Investors Individuals who fulfill any of the following:

- Conducted transactions not less than SAR 40m, and not less than 10 transaction in each quarter during last 12 months.
- Have an average portfolio size of SAR 5m for the preceding 12 months
- Worked for at least 3 years in financial sectors.
- Hold General Securities Qualification Certificate which is recognized by the Authority.
- Holds professional certificate that is related to securities business and accredited by an internationally recognized entity



Main Market - Value Traded & Ownership Breakdown

Value Traded (by Nationality and Investor Type)



Main Market Value Traded Breakdown - By Nationality and Investor Type

A1 (1 11)		Buy		Sel	Net Value Traded			
Nationality	Investor Type	SAR	% of Total Buys	SAR	% of Total Sells	SAR (Buy - Sel	I) (%	Difference % Buy - % Sell)
	Individuals:							
	Retail	10,455,168,528	37.12%	10,671,314,497	37.89%	-216,145	,969	-0.77%
	HNWIs	5,685,354,001	20.18%	5,958,544,676	21.15%	-273,190	,675	-0.97%
	IPIs	634,736,927	2.25%	907,936,523	3.22%	-273,199	,597	-0.97%
	Individual DPMs	328,796,603	1.17%	482,586,323	1.71%	-153,789	,720	-0.55%
	Sub Total (Individuals)	17,104,056,058	60.72%	18,020,382,019	63.98%	-916,325	,960	-3.25%
Saudi	Institutions:							
	Corporates	1,265,434,407	4.49%	1,519,870,667	5.40%	-254,436		-0.90%
	Mutual Funds	881,162,298	3.13%	904,626,594	3.21%	-23,464	,297	-0.08%
	GRE's	1,462,978,379	5.19%	1,179,660,846	4.19%	283,317	,533	1.01%
	Institution DPMs	179,872,233	0.64%	239,132,650	0.85%	-59,260	,417	-0.21%
	Sub Total (Institutions)	3,789,447,318	13.45%	3,843,290,757	13.64%	-53,843	,440	-0.19%
	Total Saudi Investors	20,893,503,376	74.18%	21,863,672,776	77.62%	-970,169	,400	-3.44%
	Individuals	105,755,410	0.38%	107,673,749	0.38%	-1,918	,339	-0.01%
000	Institutions	414,265,637	1.47%	334,718,532	1.19%	79,547	,105	0.28%
GCC	GCC DPMs	14,745,639	0.05%	1,929,835	0.01%	12,815	,804	0.05%
	Total GCC Investors	534,766,687	1.90%	444,322,117	1.58%	90,444	,570	0.32%
	SWAP Holders	2,488,256	0.01%	36,262,645	0.13%	-33,774	,389	-0.12%
	Foreign Residents & Others	577,588,550	2.05%	590,705,898	2.10%	-13,117	,348	-0.05%
	QFIs	6,158,124,898	21.86%	5,230,883,476	18.57%	927,241	,422	3.29%
Foreign	Foreign DPMs	324,659	0.00%	949,513	0.00%	-624	,854	0.00%
	Strategic Investor	0	0.00%	0	0.00%		0	0.00%
	Total Foreign Investors	6,738,526,362	23.92%	5,858,801,532	20.80%	879,724	,830	3.12%
Grand Total		28,166,796,425	100.00%	28,166,796,425	100.00%			

Value Traded (by Investor Classification)



Main Market Value Traded Breakdown - By Investor Classification										
	Buy		Sel	ı	Net Value Traded					
Investor Classification	SAR	% of Total Buys	SAR	% of Total Sells	SAR (Buy - Sell)	Difference (% Buy - % Sell)				
Institutional	11,342,929,936	40.27%	10,838,557,605	38.48%	504,372,332	1.79%				
Non-Institutional	16,823,866,489	59.73%	17,328,238,820	61.52%	-504,372,332	-1.79%				
Grand Total	28,166,796,425	100.00%	28,166,796,425	100.00%						

Definitions

Institutional:

Refers to investors with institutional behavior including GREs, Saudi Corporates, Saudi Mutual Funds, Saudi and Non-Saudi DPMs, Saudi Individual Professional Investors (IPI), SWAP Holders, Foreign Strategic Partners and Qualified Foreign Investors (QFI).

Non Institutional:

Refers to investors with non-institutional behavior including Saudi Retail Investors, Saudi High Net Worth Investors (HNWI), GCC Individuals and Foreign Residents.

Ownership Value (by Nationality and Investor Type)



		As of 14 December 2023			As of 21 December 2023				Weekly Change			
Nationality	Investor Type	Holding Value	Ownership		. Holding Value	Owne	rship	Λŀ	∆ Holding Value	Own	ership	
		(SAR)	Issued (%)	Free Float (%)		Issued (%)	Free Float (%)		(SAR)	Δ Issued (%)	Δ FreeFloa (%)	
	Individuals:											
	Retail	149,480,691,741	1.35%	5.42%	150,199,749,369	1.35%	5.42%		719,057,628	0.00%	-0.01%	
	HNWIs	248,624,268,013	2.24%	8.95%	249,839,756,591	2.24%	8.94%		1,215,488,578	0.00%	-0.01%	
	IPIs	434,172,467,355	3.91%	12.04%	436,652,179,693	3.92%	12.06%		2,479,712,338	0.00%	0.02%	
	Individual DPMs	9,090,004,942	0.08%	0.33%	9,017,289,073	0.08%	0.32%		-72,715,869	0.00%	0.00%	
	Sub Total (Individuals)	841,367,432,052	7.59%	26.73%	845,708,974,727	7.59%	26.74%		4,341,542,675	0.00%	0.00%	
Saudi	Institutions:											
	Corporates	1,270,226,380,658	11.45%	31.43%	1,276,551,825,153	11.46%	31.34%		6,325,444,494	0.00%	-0.10%	
	Mutual Funds	295,636,467,806	2.67%	8.61%	299,418,300,804	2.69%	8.64%		3,781,832,998	0.02%	0.02%	
	GRE's	8,191,340,534,554	73.86%	17.68%	8,221,852,920,319	73.80%	17.67%		30,512,385,766	-0.06%	-0.02%	
	Institution DPMs	42,119,429,031	0.38%	1.30%	42,444,041,134	0.38%	1.30%		324,612,103	0.00%	0.00%	
	Sub Total (Institutions)	9,799,322,812,050	88.36%	59.03%	9,840,267,087,410	88.32%	58.94%		40,944,275,360	-0.04%	-0.09%	
	Total Saudi Investors	10,640,690,244,101	95.95%	85.76%	10,685,976,062,137	95.91%	85.68%		45,285,818,035	-0.03%	-0.08%	
	Individuals	3,886,512,434	0.04%	0.15%	3,948,138,167	0.04%	0.15%		61,625,733	0.00%	0.00%	
000	Institutions	62,327,036,124	0.56%	1.33%	62,644,793,766	0.56%	1.33%		317,757,642	0.00%	0.00%	
GCC	GCC DPMs	886,838,460	0.01%	0.03%	911,026,158	0.01%	0.03%		24,187,697	0.00%	0.00%	
	Total GCC Investors	67,100,387,018	0.61%	1.51%	67,503,958,090	0.61%	1.51%		403,571,072	0.00%	0.00%	
	SWAP Holders	2,540,700,591	0.02%	0.10%	2,537,075,170	0.02%	0.09%		-3,625,421	0.00%	0.00%	
	Foreign Residents & Others	16,793,627,979	0.15%	0.62%	16,672,139,613	0.15%	0.61%		-121,488,366	0.00%	-0.01%	
	QFIs	305,308,111,175	2.75%	11.49%	309,566,996,628	2.78%	11.58%		4,258,885,453	0.03%	0.09%	
Foreign	Foreign DPMs	13,623,865,384	0.12%	0.51%	13,739,831,617	0.12%	0.51%		115,966,233	0.00%	0.00%	
	Strategic Investors	44,058,103,202	0.40%	0.00%	45,170,449,146	0.41%	0.00%		1,112,345,944	0.01%	0.00%	
	Total Foreign Investors	382,324,408,331	3.45%	12.73%	387,686,492,173	3.48%	12.81%		5,362,083,842	0.03%	0.08%	
Grand T	otal	11,090,115,039,451	100.00%	100.00%	11,141,166,512,400	100.00%	100.00%		51,051,472,950			

^{*}Excluding corporate actions

Ownership Value (by Investor Classification)



Main Market Ownership Breakdown - By Investor Classification											
Investor Classification	As of 14 De	ecember 20	23	As of 21 December 2023				Weekly Change			
		Ownership			Ownership				Ownership		
	Holding Value (SAR)	Issued (%)	FreeFloat (%)	Holding Value (SAR)	Issued (%)	FreeFloat (%)		∆ Holding Value (SAR)	Δ Issued (%)	Δ FreeFloat (%)	
Institutional	10,671,329,939,283	96.22%	84.86%	10,720,506,728,660	96.22%	84.88%		49,176,789,377	0.00%	0.02%	
Non-Institutional	418,785,100,167	3.78%	15.14%	420,659,783,740	3.78%	15.12%		1,874,683,572	0.00%	-0.02%	
Grand Total	11,090,115,039,451	100.00%	100.00%	11,141,166,512,400	100.00%	100.00%		51,051,472,950			

Definitions

Institutional:

Refers to investors with institutional behavior including GREs, Saudi Corporates, Saudi Mutual Funds, Saudi and Non-Saudi DPMs, Saudi Individual Professional Investors (IPI), SWAP Holders, Foreign Strategic Partners and Qualified Foreign Investors (QFI).

Non Institutional:

Refers to investors with non-institutional behavior including Saudi Retail Investors, Saudi High Net Worth Investors (HNWI), GCC Individuals and Foreign Residents.



Nomu-Parallel Market - Value Traded &Ownership Breakdown

Weekly Report – Nomu-Parallel Market

Value Traded (by Nationality, Investor Type, & Classification)



Nomu-Parallel Market Value Traded Breakdown - By Nationality and Investor Type

						<u> </u>			
	Investor Type	Buy		Sell		Net Value Traded			
Nationality		SAR	% of Total Buys	SAR	% of Total Sells	SAR (Buy - Sell)	Difference (% Buy - % Sell)		
	Individuals	71,867,041	77.06%	75,466,543	80.92%	-3,599,501	-3.86%		
Saudi	Corporates	8,500,763	9.12%	9,073,192	9.73%	-572,429	-0.61%		
	Institution	822,359	0.88%	347,301	0.37%	475,057	0.51%		
	Total Saudi Investors	81,190,163	87.06%	84,887,036	91.02%	-3,696,873	-3.96%		
	Individuals	212,020	0.23%	0	0.00%	212,020	0.23%		
GCC	Institutions	465,580	0.50%	511,109	0.55%	-45,529	-0.05%		
	Total GCC Investors	677,600	0.73%	511,109	0.55%	166,490	0.18%		
	SWAP Holders	0	0.00%	0	0.00%	0	0.00%		
	Foreign Residents	1,972,699	2.12%	1,239,284	1.33%	733,415	0.79%		
Foreign	QFIs	9,417,317	10.10%	6,620,349	7.10%	2,796,968	3.00%		
	Total Foreign Investors	11,390,016	12.21%	7,859,633	8.43%	3,530,383	3.79%		
Grand Total		93.257.779	100.00%	93,257,779	100.00%				

Nomu-Parallel Market Value Traded Breakdown - By Investor Classification

Investor Classification	Buy		Sell			Net Value Traded			
	SAR	% of Total Buys	SAR	% of Total Sells		SAR (Buy - Sell)	Difference (% Buy - % Sell)		
Institutional	19,206,018	20.59%	16,551,952	17.75%		2,654,066	2.85%		
Non-Institutional	74,051,760	79.41%	76,705,826	82.25%		-2,654,066	-2.85%		
Grand Total	93,257,779	100.00%	93,257,779	100.00%					

Institutional:

Refers to investors with institutional behavior including Saudi Corporates and Institutions (GREs & Mutual Funds), GCC Institutions (GREs, Corporate & Mutual Funds), SWAP Holders, and Qualified Foreign Investors (QFI).

Non Institutional:

Refers to investors with non-institutional behavior including Qualified Saudi and GCC Individuals and Qualified Foreign Residents.

Weekly Report – Nomu-Parallel Market





Nationality		As of 14 December 2023			As of 21 D	ecember 202	23	Weekly Change			
	Investor Type	Holding Value (SAR)	Ownership		Holding Value	Ownership		Δ Holding Value	Δ Ownership (%)		
			Issued (%)	FreeFloat (%)	(SAR)	Issued (%)	FreeFloat (%)	(SAR)	ΔIssued (%)	Δ FreeFloat (%)	
Saudi	Individuals	32,261,795,514	69.19%	67.01%	32,571,467,585	69.37%	67.06%	309,672,071	0.18%	0.06%	
	Corporates	12,742,548,287	27.33%	28.07%	12,759,025,429	27.17%	28.09%	16,477,142	-0.15%	0.02%	
	Institution	826,770,585	1.77%	1.10%	830,509,840	1.77%	1.09%	3,739,255	0.00%	0.00%	
	Total Saudi Investors	45,831,114,386	98.29%	96.17%	46,161,002,854	98.31%	96.25%	329,888,468	0.02%	0.08%	
	Individuals	96,597,688	0.21%	0.46%	95,502,430	0.20%	0.45%	-1,095,258	0.00%	-0.01%	
GCC	Institutions	149,110,395	0.32%	0.72%	149,244,633	0.32%	0.71%	134,239	0.00%	-0.01%	
	Total GCC Investors	245,708,083	0.53%	1.18%	244,747,063	0.52%	1.16%	-961,020	-0.01%	-0.02%	
	SWAP Holders	2,403,492	0.01%	0.01%	2,457,930	0.01%	0.01%	54,438	0.00%	0.00%	
Familian	Foreign Residents	270,180,839	0.58%	1.30%	269,465,267	0.57%	1.28%	-715,572	-0.01%	-0.02%	
Foreign	QFIs	278,122,417	0.60%	1.34%	275,345,668	0.59%	1.30%	-2,776,749	-0.01%	-0.03%	
	Total Foreign Investors	550,706,748	1.18%	2.65%	547,268,865	1.17%	2.59%	-3,437,882	-0.02%	-0.06%	
Frand To	otal	46,627,529,216	100.00%	100.00%	46,953,018,783	100.00%	100.00%	325,489,566			

Nomu-Parallel Market Ownership Breakdown - By Investor Classification											
Investor Classification	As of 14 December 2023			As of 21 December 2023				Weekly Change			
	Owne Holding Value (%			Holding Value	Ownership (%)		Δ Holding Value		Ownership		
	(SAR)	Issued (%)	FreeFloat (%)	(SAR)	Issued (%)	FreeFloat (%)		(SAR)	Δ Issued (%)	Δ FreeFloat (%)	
Institutional	13,998,955,175	30.02%	31.23%	14,016,583,500	29.85%	31.21%		17,628,325	-0.17%	-0.02%	
Non-Institutional	32,628,574,041	69.98%	68.77%	32,936,435,282	70.15%	68.79%		307,861,241	0.17%	0.02%	
Grand Total	46,627,529,216	100.00%	100.00%	46,953,018,783	100.00%	100.00%		325,489,566			

Institutional:

Refers to investors with institutional behavior including Saudi Corporates and Institutions (GREs & Mutual Funds), GCC Institutions (GREs, Corporate & Mutual Funds), SWAP Holders, and Qualified Foreign Investors (QFI).

Non Institutional:

Refers to investors with non-institutional behavior including Qualified Saudi and GCC Individuals and Qualified Foreign Residents.





