


Weekly Stock Market Ownership and Trading Activity Report

Market Reports

Week Ending 30 May 2019



Definitions



Weekly Stock Market Ownership and Trading Activity Report



Definitions


Nationality	Investor Type	Description						
	Individuals*	Saudi Individuals have been classified under 4 categories as defined below:						
	- Retail	Retail investors are Saudi individuals , excluding IPIs (see below) and HNWIs.						
	- High Net Worth Investors (HNWIs)	HNWIs are Saudi individuals who have had an average portfolio size of SAR 1m (and above) for the preceding 12 months, excluding IPIs (see below).						
	- Individual Professional Investors (IPIs)	IPIs are Saudi individuals who have had an average portfolio size of SAR 50m (and above) for the preceding 12 months and a portfolio turnover rat of not more than 4 times annually.						
Saudi	- Individual DPMs	Saudi individual investment account in which the manager (Authorized Person) makes the buy/sell decisions for its client without referring to the account owner (based on to the agreed terms between them).						
	Institutions	Saudi Institutions have been classified under 4 categories as defined below:						
	- Corporates	Saudi company with a commercial registration permitting its investment in the stock market .						
	- Mutual Funds	A mutual fund managed by an Authorized Person and licensed by the CMA.						
	- Government Related Entities (GREs)	A Government entity or a supranational authority recognized by the CMA.						
	- Institutional DPMs	Saudi institutional investment account in which the manager (Authorized Person) makes the buy/sell decisions for its client without referring to the account owner (based on to the agreed terms between them).						
	Individuals*	GCC natural person						
GCC	Institutions	GCC legal person with a commercial registration certificate (corporate or mutual fund), in addition to GCC government entities.						
	GCC DPMs	GCC investment account (institutional or individual) in which the manager (Authorized Person) makes the buy/sell decisions for its client without referring to the account owner (based on to the agreed terms between them).						
	SWAP Holders	Authorized Person with the permission to enter into SWAP agreements to transfer the economic benefits of its ownership of shares in Saudi companies listed on the Saudi Stock Exchange to its non-resident foreign clients.						
	Foreign Residents*	Foreign investors domiciled in the Kingdom with a valid residency permit (Iqama) (excluding GCC nationals).						
Foreign	QFIs	Qualified Foreign Institutional investors registered with the CMA in accordance with the QFI Rules, to invest in shares listed on the Saudi Stock Exchange.						
	Foreign DPMs	Foreign resident investment account in which the manager (Authorized Person) makes the buy/sell decisions for its client without referring to the account owner (based on to the agreed terms between them).						
	Strategic Partners	Foreign investors considered founders and partners of Saudi listed companies.						
	NRFI	Non-Resident Foreign Investors in accordance with the Guidance Note for the investment of Non-Resident Foreigners in Parallel Market						

*Nomu-Parallel Market Individual Investors

Individuals who fulfill any of the following:

- Conducted transactions not less than SAR 40m, and not less than 10 transaction in each quarter during last 12 months.
- Have an average portfolio size of SAR 5m for the preceding 12 months
- Worked for at least 3 years in financial sectors.
- Hold General Securities Qualification Certificate which is recognized by the Authority.
- Holds professional certificate that is related to securities business and accredited by an internationally recognized entity

Main Market - Value Traded & Ownership Breakdown



تــداوك Tadawul

Value Traded (by Nationality and Investor Type)

Main Market Value Traded Breakdown - By Nationality and Investor Type Buy Sell **Net Value Traded Nationality Investor Type** Difference SAR SAR SAR % of Total Sells % of Total Buys (% Buy - % Sell) (Buy - Sell) Individuals: Retail 5,051,287,655 12.21% 5,309,593,027 12.84% -258,305,371 -0.62% **HNWIs** 3,820,334,721 9.24% 4,160,788,442 10.06% -340,453,720 -0.82% **IPIs** 534.269.444 1.29% 1.089.854.529 2.64% -555.585.085 -1.34% Individual DPMs 61.571.757 0.15% 876.673.366 2.12% -815.101.609 -1.97% Sub Total (Individuals) 9,467,463,578 22.89% 11,436,909,363 27.65% -1,969,445,785 -4.76% Institutions: Saudi 2.90% 9.10% -2.563.664.761 -6.20% Corporates 1.199.112.147 3.762.776.908 **Mutual Funds** 316.217.150 0.76% 1.126.225.521 2.72% -810.008.371 -1.96% GRE's 515,390 0.00% 65,273,463 -64,758,074 -0.16% 0.16% Institution DPMs 210.674.199 0.51% 1.410.242.882 3.41% -1.199.568.684 -2.90% Sub Total (Institutions) 1,726,518,885 4.17% 6,364,518,775 15.39% -4.637.999.889 -11.21% Total Saudi Investors -6,607,445,674 11,193,982,463 27.07% 17,801,428,137 43.04% -15.98% Individuals 41.030.069 0.10% 32,266,078 0.08% 8.763.991 0.02% Institutions 438.508.831 1.06% 1.050.582.336 2.54% -612.073.505 -1.48% GCC GCC DPMs 0.00% 0.01% -0.01% 653,498 5,384,246 -4,730,748 Total GCC Investors 480.192.398 1.16% 1.088.232.660 2.63% -608.040.262 -1.47% **SWAP Holders** 81,773,047 0.20% 2,091,269,036 5.06% -2,009,495,990 -4.86% Foreign Residents 155.325.819 0.38% 416.313.479 1.01% -260.987.660 -0.63% QFIs 29,446,292,676 71.20% 19,959,816,187 48.26% 9,486,476,489 22.94% Foreign Foreign DPMs 380.213 0.00% 887.117 0.00% -506.904 0.00% 0 0.00% Strategic Partners 0.00% 0.00% Total Foreign Investors 29,683,771,755 71.77% 22,468,285,819 54.33% 7,215,485,936 17.45% **Grand Total** 41,357,946,617 41,357,946,617 100.00% 100.00%



Value Traded (by Investor Classification)

Main Market Value Traded Breakdown - By Investor Classification									
	Buy		Sell		Net Value Traded				
Investor Classification	SAR	% of Total Buys	SAR	% of Total Sells	SAR (Buy - S		Difference (% Buy - % Sell)		
Institutional	32,289,968,351	78.07%	31,438,985,592	76.02%	850	982,760	2.06%		
Non-Institutional	9,067,978,265	21.93%	9,918,961,025	23.98%	-850	982,760	-2.06%		
Grand Total	41,357,946,617	100.00%	41,357,946,617	100.00%					

Definitions

Institutional:

Refers to investors with institutional behavior including GREs, Saudi Corporates, Saudi Mutual Funds, Saudi and Non-Saudi DPMs, Saudi Individual Professional Investors (IPI), SWAP Holders, Foreign Strategic Partners and Qualified Foreign Investors (QFI).

Non Institutional:

Refers to investors with non-institutional behavior including Saudi Retail Investors, Saudi High Net Worth Investors (HNWI), GCC Individuals and Foreign Residents.

* Non deposited shares was not reflected as holding value on 30-M ay- 2019 for (Taiba Holding Co. 4090 - Corporate Action - Acquisition)

تــداوك Tadawul

Ownership Value (by Nationality and Investor Type)

Main Market Ownership Breakdown - By Nationality and Investor Type Weekly Change As of 23 May 2019 As of 30 May 2019 **Nationality Investor Type** Δ Ownership Ownership Ownership Δ Holding Value **Holding Value Holding Value** (SAR) (SAR) (SAR) (%) (%) (%) Individuals: Retail 76.266.463.914 3.80% 77.050.948.528 3.85% 784.484.614 0.06% 7.54% 0.04% **HNWIs** 151.608.835.105 151.701.819.683 7.58% 92.984.578 **IPIs** -1,682,442,675 273,025,122,790 13.59% 271,342,680,115 13.57% -0.02% Individual DPMs 4.831.926.250 0.24% 4.556.629.972 0.23% -275.296.279 -0.01% Sub Total (Individuals) 505.732.348.060 25.17% 504.652.078.298 25.23% -1.080.269.761 0.06% Institutions: Saudi 374,603,196,980 18.64% 370,254,370,849 18.51% -4,348,826,130 -0.13% Corporates Mutual Funds 191.538.226.321 9.53% 190.455.776.817 9.52% -1.082.449.504 -0.01% GRF's 727.982.613.271 36.23% 719.875.759.839 35.99% -8.106.853.432 -0.24% -1.924.057.663 -0.09% Institution DPMs 44.434.103.036 2.21% 42.510.045.373 2.13% **Sub Total (Institutions)** 1,338,558,139,608 66.61% 1,323,095,952,879 66.15% -15,462,186,729 -0.46% Total Saudi Investors 1,844,290,487,667 91.78% 1,827,748,031,177 91.38% -16,542,456,490 -0.40% Individuals 2.881.759.097 0.14% 2.892.427.051 0.14% 10.667.955 0.00% 36.242.782.656 1.80% 36.118.928.552 1.81% -123.854.104 0.00% Institutions GCC GCC DPMs 662.752.614 0.03% 626.398.154 0.03% -36.354.460 0.00% Total GCC Investors 39,787,294,367 1.98% 39,637,753,758 1.98% -149.540.609 0.00% **SWAP Holders** -2,182,742,518 8,668,947,553 0.43% 6,486,205,034 0.32% -0.11% 0.17% 0.15% -0.02% Foreign Residents 3,423,795,487 3,089,766,712 -334,028,775 **QFIs** 46,500,646,959 2.31% 57,740,417,500 2.89% 11,239,770,541 0.57% **Foreign** Foreign DPMs 0.15% 0.12% -634,348,924 -0.03% 3,100,685,965 2,466,337,041 Strategic Partners 63,798,295,610 3.17% 63,079,710,304 3.15% -718,585,306 -0.02% Total Foreign Investors 6.24% 0.40% 125,492,371,574 132.862.436.591 6.64% 7,370,065,018 **Grand Total** 2,009,570,153,608 100.00% 2,000,248,221,526 100.00% -9,321,932,082



Ownership Value (by Investor Classification)

Main Market Ownership Breakdown - By Investor Classification									
	As of 23 May 2019		As of 30 May 2019		Weekly Change				
Investor Classification	Holding Value (SAR)	Ownership (%)	Holding Value (SAR)	Ownership (%)		Δ Holding Value (SAR)	∆ Ownership (%)		
Institutional	1,775,389,300,005	88.35%	1,765,513,259,551	88.26%		-9,876,040,454	-0.08%		
Non-Institutional	234,180,853,603	11.65%	234,734,961,975	11.74%		554,108,372	0.08%		
Grand Total	2,009,570,153,608	100.00%	2,000,248,221,526	100.00%		-9,321,932,082			

Definitions


Institutional:

Refers to investors with institutional behavior including GREs, Saudi Corporates, Saudi Mutual Funds, Saudi and Non-Saudi DPMs, Saudi Individual Professional Investors (IPI), SWAP Holders, Foreign Strategic Partners and Qualified Foreign Investors (QFI).

Non Institutional:

Refers to investors with non-institutional behavior including Saudi Retail Investors, Saudi High Net Worth Investors (HNWI), GCC Individuals and Foreign Residents.

Nomu-Parallel Market - Value Traded & Ownership Breakdown



Weekly Report – Nomu-Parallel Market



-125,981

-1.93%

Value Traded (by Nationality, Investor Type, & Classification)

Nomu-F	Parallel Market Va	alue Traded I	Breakdown	- By Nationa	lity and Inve	estor Type		
Nationality	Investor Type	Buy		Sell		Net Value Traded		
		SAR	% of Total Buys	SAR	% of Total Sells	SAR (Buy - Sell)	Difference (% Buy - % Sell)	
	Individuals	5,795,950	88.82%	6,309,049	96.69%	-513,099	-7.86%	
Canali	Corporates	145,456	2.23%	0	0.00%	145,456	2.23%	
Saudi	Institution	172,224	2.64%	191,699	2.94%	-19,475	-0.30%	
	Total Saudi Investors	6,113,631	93.69%	6,500,748	99.62%	-387,118	-5.93%	
GCC	Individuals	0	0.00%	0	0.00%	0	0.00%	
	Institutions	0	0.00%	0	0.00%	0	0.00%	
	Total GCC Investors	0	0.00%	0	0.00%	0	0.00%	
	SWAP Holders	0	0.00%	0	0.00%	0	0.00%	
	Foreign Residents	411,681	6.31%	24,564	0.38%	387,118	5.93%	
Foreign	QFIs	0	0.00%	0	0.00%	0	0.00%	
	Total Foreign Investors	411,681	6.31%	24,564	0.38%	387,118	5.93%	
Grand T	Γotal	6,525,312	100.00%	6,525,312	100.00%			
Nomu-Pa	arallel Market Value	Traded Break	down - By Inv	estor Classific	cation			
Investor Classification		Bu	Buy		Sell		Net Value Traded	
		SAR	% of Total Buys	SAR	% of Total Sells	SAR (Buy - Sell)	Difference (% Buy - % Sell)	
Institutional		317,680	4.87%	191,699	2.94%	125,981	1.93%	

Institutional:

Refers to investors with institutional behavior including Saudi Corporates and Institutions (GREs & Mutual Funds), GCC Institutions (GREs, Corporate & Mutual Funds), SWAP Holders, and Qualified Foreign Investors (QFI).

95.13%

100.00%

6,333,613

6,525,312

97.06%

100.00%

Non Institutional:

Non-Institutional

Grand Total

Refers to investors with non-institutional behavior including Qualified Saudi and GCC Individuals and Qualified Foreign Residents.

6,207,632

6,525,312

Weekly Report – Nomu-Parallel Market



Ownership Value (by Nationality, Investor Type, & Classification)

Nationality	Investor Type	As of 23 May 2019		As of 30 May 2019		Weekly Change		
		Holding Value (SAR)	Ownership (%)	Holding Value (SAR)	Ownership (%)	Δ Holding Value (SAR)	Δ Ownership (%)	
	Individuals	4,069,429,228	95.37%	4,095,228,887	95.35%	25,799,660	-0.02%	
0	Corporates	131,719,853	3.09%	132,194,085	3.08%	474,232	-0.01%	
Saudi	Institution	35,738,483	0.84%	34,720,963	0.81%	-1,017,520	-0.03%	
	Total Saudi Investors	4,236,887,564	99.30%	4,262,143,936	99.24%	25,256,372	-0.06%	
	Individuals	0	0.00%	0	0.00%	0	0.00%	
GCC	Institutions	12,824,779	0.30%	14,064,566	0.33%	1,239,787	0.03%	
	Total GCC Investors	12,824,779	0.30%	14,064,566	0.33%	1,239,787	0.03%	
	SWAP Holders	188,558	0.00%	186,927	0.00%	-1,631	0.00%	
Fausieus	Foreign Residents	3,608,282	0.08%	4,061,226	0.09%	452,944	0.01%	
Foreign	QFIs	13,452,292	0.32%	14,346,406	0.33%	894,114	0.02%	
	Total Foreign Investors	17,249,131	0.40%	18,594,558	0.43%	1,345,427	0.03%	
Grand T	otal	4,266,961,474	100.00%	4,294,803,060	100.00%	27,841,586		

Nomu-Parallel Market Ownership Breakdown - By Investor Classification									
	As of 23 May 2019		As of 30 May 2019		Weekly Change				
Investor Classification	Holding Value (SAR)	Ownership (%)	Holding Value (SAR)	Ownership (%)	Δ Holding Valu (SAR)	e Δ Ownership (%)			
Institutional	193,923,964	4.54%	195,512,947	4.55%	1,588,9	82 0.01%			
Non-Institutional	4,073,037,510	95.46%	4,099,290,113	95.45%	26,252,6	-0.01%			
Grand Total	4,266,961,474	100.00%	4,294,803,060	100.00%	27,841,5	B6			

Institutional:

Refers to investors with institutional behavior including Saudi Corporates and Institutions (GREs & Mutual Funds), GCC Institutions (GREs, Corporate & Mutual Funds), SWAP Holders, and Qualified Foreign Investors (QFI).

Non Institutional:

Refers to investors with non-institutional behavior including Qualified Saudi and GCC Individuals and Qualified Foreign Residents.



