


Weekly Stock Market Ownership and Trading Activity Report

Market Reports

Week Ending 17 September 2020



Definitions



Weekly Stock Market Ownership and Trading Activity Report




Definitions

Nationality	Investor Type	Description						
	Individuals*	Saudi Individuals have been classified under 4 categories as defined below:						
	- Retail	Retail investors are Saudi individuals , excluding IPIs (see below) and HNWIs.						
	- High Net Worth Investors (HNWIs)	HNWIs are Saudi individuals who have had an average portfolio size of SAR 1m (and above) for the preceding 12 months, excluding IPIs (see below).						
	- Individual Professional Investors (IPIs)	IPIs are Saudi individuals who have had an average portfolio size of SAR 50m (and above) for the preceding 12 months and a portfolio turnover ratio of not more than 4 times annually.						
Saudi	- Individual DPMs	Saudi individual investment account in which the manager (Authorized Person) makes the buy/sell decisions for its client without referring to the account owner (based on to the agreed terms between them).						
oudu.	Institutions	Saudi Institutions have been classified under 4 categories as defined below:						
	- Corporates	Saudi company with a commercial registration permitting its investment in the stock market.						
	- Mutual Funds	A mutual fund managed by an Authorized Person and licensed by the CMA.						
	- Government Related Entities (GREs)	A Government entity or a supranational authority recognized by the CMA.						
	- Institutional DPMs	Saudi institutional investment account in which the manager (Authorized Person) makes the buy/sell decisions for its client without referring to the account owner (based on to the agreed terms between them).						
	Individuals*	GCC natural person						
GCC	Institutions	GCC legal person with a commercial registration certificate (corporate or mutual fund), in addition to GCC government entities.						
	GCC DPMs	GCC investment account (institutional or individual) in which the manager (Authorized Person) makes the buy/sell decisions for its client without referring to the account owner (based on to the agreed terms between them).						
	SWAP Holders	Authorized Person with the permission to enter into SWAP agreements to transfer the economic benefits of its ownership of shares in Saudi companies listed on the Saudi Stock Exchange to its non-resident foreign clients.						
	Foreign Residents & Others	Investors with a valid residency permit (Iqama) and others (excluding SWAP, QFIs, DPM & Strategic Investors).						
Foreign	QFIs	Qualified Foreign Institutional investors registered with the CMA in accordance with the QFI Rules, to invest in shares listed on the Saudi Stock Exchange.						
	Foreign DPMs	Foreign resident investment account in which the manager (Authorized Person) makes the buy/sell decisions for its client without referring to the account owner (based on to the agreed terms between them).						
	Strategic Investors	A foreign legal entity that aims to own a strategic shareholding in listed companies.						
*Nomu-Parallel Market Individual Investors	Individuals who fulfill any of the following: - Conducted transactions not less than SAR 4 - Have an average portfolio size of SAR 5m for	10m, and not less than 10 transaction in each quarter during last 12 months. The preceding 12 months						

- Have an average portfolio size of SAR 5m for the preceding 12 months
- Worked for at least 3 years in financial sectors.
- Hold General Securities Qualification Certificate which is recognized by the Authority.
- Holds professional certificate that is related to securities business and accredited by an internationally recognized entity

Main Market - Value Traded & Ownership Breakdown



تــداوك Tadawul

Value Traded (by Nationality and Investor Type)

Main Market Value Traded Breakdown - By Nationality and Investor Type Buy Sell **Net Value Traded Nationality Investor Type** SAR Difference % of Total Buys SAR % of Total Sells SAR (Buy - Sell) (% Buy - % Sell) Individuals: Retail 45,228,901,264 60.31% 45,356,639,662 60.48% -127,738,398 -0.17% **HNWIs** 21.47% 23.05% -1,181,362,510 -1.58% 16,104,833,799 17,286,196,309 **IPIs** 1.577.685.416 2.10% 1.873.034.201 2.50% -295.348.785 -0.39% Individual DPMs 418.111.799 0.56% 512.269.538 0.68% -94.157.738 -0.13% Sub Total (Individuals) 63,329,532,278 84.44% 65,028,139,709 86.71% -1,698,607,431 -2.26% Institutions: Saudi Corporates 1.821.219.510 2.43% -246.686.036 -0.33% 1.574.533.474 2.10% **Mutual Funds** 1.719.809.226 2.29% 803.523.703 1.07% 916.285.523 1.22% GRE's 0.15% 84,464,101 31,157,252 0.04% 115,621,352 0.11% Institution DPMs 503.358.084 0.67% 426.785.782 0.57% 76.572.302 0.10% Sub Total (Institutions) 3,913,322,137 5.22% 3,135,993,096 4.18% 777,329,041 1.04% Total Saudi Investors 67,242,854,415 89.66% 68,164,132,805 90.89% -921,278,390 -1.23% Individuals 109.672.504 0.15% 114,016,199 0.15% -4,343,695 -0.01% Institutions 430.073.397 0.57% 1.178.000.063 1.57% -747.926.666 -1.00% GCC GCC DPMs 0.00% 0.05% -0.05% 300,043 38,340,121 -38,040,078 Total GCC Investors 540.045.944 0.72% 1.330.356.383 1.77% -790.310.439 -1.05% **SWAP Holders** 40,525,399 0.05% 32,181,690 0.04% 8,343,709 0.01% Foreign Residents & Others 1.335.674.711 1.78% 1.427.482.148 1.90% -91.807.438 -0.12% **QFIs** 5,838,722,512 7.79% 4,043,960,443 5.39% 1,794,762,069 2.39% **Foreign** Foreign DPMs 744,580 0.00% 454,091 0.00% 290,489 0.00% 0 0.00% 0 0.00% 0 0.00% Strategic Investor 1,711,588,829 Total Foreign Investors 7,215,667,201 9.62% 5,504,078,372 7.34% 2.28% **Grand Total** 74,998,567,560 100.00% 74,998,567,560 100.00%



Value Traded (by Investor Classification)

Main Market Value Traded Breakdown - By Investor Classification										
	Buy	y	Sell			Net Value Traded				
Investor Classification	SAR	% of Total Buys	SAR	% of Total Sells		SAR (Buy - Sell)	Difference (% Buy - % Sell)			
Institutional	12,219,485,283	16.29%	10,814,233,242	14.42%		1,405,252,041	1.87%			
Non-Institutional	62,779,082,277	83.71%	64,184,334,318	85.58%		-1,405,252,041	-1.87%			
Grand Total	74,998,567,560	100.00%	74,998,567,560	100.00%						

Definitions

Institutional:

Refers to investors with institutional behavior including GREs, Saudi Corporates, Saudi Mutual Funds, Saudi and Non-Saudi DPMs, Saudi Individual Professional Investors (IPI), SWAP Holders, Foreign Strategic Partners and Qualified Foreign Investors (QFI).

Non Institutional:

Refers to investors with non-institutional behavior including Saudi Retail Investors, Saudi High Net Worth Investors (HNWI), GCC Individuals and Foreign Residents.

تــداوك Tadawul

Ownership Value (by Nationality and Investor Type)

Main Market Ownership Breakdown - By Nationality and Investor Type											
		As of 10 Sept	ember 20	20	As of 17 Sept	tember 20	20	Weekly Change			
Nationality	Investor Type	Holding Value	Owne	ership	Holding Value	Ownership		Δ Holding Value	Ownership		
		(SAR)	Issued (%)	Free Float (%)	(SAR)	Issued (%)	Free Float (%)	(SAR)	Δlssued (%)	Δ FreeFloat (%)	
	Individuals:										
	Retail	118,927,624,396	1.31%	9.91%	122,725,695,679	1.32%	9.98%	3,798,071,283	0.01%	0.07%	
	HNWIs	167,068,721,045	1.85%	13.74%	170,102,209,813	1.83%	13.65%	3,033,488,768	-0.01%	-0.09%	
	IPIs	284,177,902,818	3.14%	17.21%	293,716,555,088	3.16%	17.18%	9,538,652,270	0.02%	-0.03%	
	Individual DPMs	6,039,715,246	0.07%	0.50%	6,125,229,945	0.07%	0.50%	85,514,699	0.00%	-0.01%	
	Sub Total (Individuals)	576,213,963,504	6.36%	41.36%	592,669,690,525	6.38%	41.31%	16,455,727,020	0.02%	-0.05%	
Saudi	Institutions:							_	_		
	Corporates	569,082,272,806	6.28%	22.58%	582,512,771,315	6.27%	22.59%	13,430,498,509	-0.01%	0.01%	
	Mutual Funds	186,445,253,629	2.06%	11.01%	189,114,476,536	2.04%	10.98%	2,669,222,908	-0.02%	-0.03%	
	GRE's	7,440,776,716,551	82.17%	6.55%	7,636,512,462,332	82.20%	6.55%	195,735,745,781	0.02%	0.00%	
	Institution DPMs	46,107,541,163	0.51%	3.82%	47,799,332,576	0.51%	3.87%	1,691,791,414	0.01%	0.05%	
	Sub Total (Institutions)	8,242,411,784,149	91.03%	43.95%	8,455,939,042,760	91.02%	43.99%	213,527,258,611	-0.01%	0.04%	
	Total Saudi Investors	8,818,625,747,653	97.39%	85.32%	9,048,608,733,285	97.39%	85.30%	229,982,985,632	0.01%	-0.02%	
	Individuals	2,416,884,070	0.03%	0.20%	2,462,155,450	0.03%	0.20%	45,271,379	0.00%	0.00%	
000	Institutions	39,771,283,352	0.44%	2.00%	40,307,531,210	0.43%	1.98%	536,247,858	-0.01%	-0.02%	
GCC	GCC DPMs	343,219,968	0.00%	0.03%	309,071,205	0.00%	0.02%	-34,148,763	0.00%	0.00%	
	Total GCC Investors	42,531,387,391	0.47%	2.22%	43,078,757,865	0.46%	2.20%	547,370,475	-0.01%	-0.02%	
	SWAP Holders	2,395,869,681	0.03%	0.20%	2,359,497,106	0.03%	0.19%	-36,372,574	0.00%	-0.01%	
	Foreign Residents & Others	9,248,687,436	0.10%	0.50%	9,361,659,219	0.10%	0.50%	112,971,783	0.00%	-0.01%	
	QFIs	140,797,054,364	1.55%	11.62%	144,984,579,359	1.56%	11.67%	4,187,524,995	0.01%	0.06%	
Foreign	Foreign DPMs	1,707,801,086	0.02%	0.14%	1,726,148,165	0.02%	0.14%	18,347,079	0.00%	0.00%	
	Strategic Investors	39,765,046,913	0.44%	0.00%	40,545,942,165	0.44%	0.00%	780,895,252	0.00%	0.00%	
	Total Foreign Investors	193,914,459,480	2.14%	12.46%	198,977,826,015	2.14%	12.50%	5,063,366,535	0.00%	0.04%	
Crond	Ğ								0.0070	0.0-170	
Grand	Total	9,055,071,594,524	100.00%	100.00%	9,290,665,317,165	100.00%	100.00%	235,593,722,641			



Ownership Value (by Investor Classification)

Main Market Owners	ship Breakdow	n - By	Invest	or Classifica	tion							
Investor Classification	As of 10 Sept	As of 10 September 2020			As of 17 September 2020				Weekly Change			
	Holding Value	Ownership		Holding Value	Ownership			Δ Holding Value	Ownership			
	(SAR)	Issued (%)	FreeFloat (%)	(SAR)	Issued (%)	FreeFloat (%)		(SAR)	Δ Issued (%)	Δ FreeFloat (%)		
Institutional	8,760,518,353,647	96.71%	75.65%	8,989,198,124,764	96.72%	75.68%		228,679,771,117	0.01%	0.03%		
Non-Institutional	294,553,240,876	3.29%	24.35%	301,467,192,401	3.28%	24.32%		6,913,951,524	-0.01%	-0.03%		
Grand Total	9,055,071,594,524	100.00%	100.00%	9,290,665,317,165	100.00%	100.00%		235,593,722,641				

Definitions


Institutional:

Refers to investors with institutional behavior including GREs, Saudi Corporates, Saudi Mutual Funds, Saudi and Non-Saudi DPMs, Saudi Individual Professional Investors (IPI), SWAP Holders, Foreign Strategic Partners and Qualified Foreign Investors (QFI).

Non Institutional:

Refers to investors with non-institutional behavior including Saudi Retail Investors, Saudi High Net Worth Investors (HNWI), GCC Individuals and Foreign Residents.

Nomu-Parallel Market - Value Traded & Ownership Breakdown



Weekly Report – Nomu-Parallel Market



Value Traded (by Nationality, Investor Type, & Classification)

		В	uy	S	ell	Net Value Traded			
Nationality	Investor Type	SAR	% of Total Buys	SAR	% of Total Sells	SAR (Buy - Sell)	Difference (% Buy - % Sell)		
Saudi	Individuals	222,328,114	97.48%	197,975,579	86.81%	24,352,535	10.68%		
	Corporates	2,824,233	1.24%	25,799,328	11.31%	-22,975,095	-10.07%		
	Institution	58,500	0.03%	353,175	0.15%	-294,675	-0.13%		
	Total Saudi Investors	225,210,848	98.75%	224,128,082	98.27%	1,082,765	0.47%		
	Individuals	76,314	0.03%	0	0.00%	76,314	0.03%		
GCC	Institutions	0	0.00%	0	0.00%	0	0.00%		
	Total GCC Investors	76,314	0.03%	0	0.00%	76,314	0.03%		
	SWAP Holders	0	0.00%	0	0.00%	0	0.00%		
	Foreign Residents	2,780,390	1.22%	3,939,469	1.73%	-1,159,079	-0.51%		
Foreign	QFIs	0	0.00%	0	0.00%	0	0.00%		
	Total Foreign Investors	2,780,390	1.22%	3,939,469	1.73%	-1,159,079	-0.51%		
Frand T	otal	228,067,551	100.00%	228,067,551	100.00%				

Nomu-Parallel Market Value Traded Breakdown - By Investor Classification										
Investor Classification	В	uy	s	ell	Net Value Traded					
	SAR	% of Total Buys	SAR	% of Total Sells	SAR (Buy - Sell)	Difference (% Buy - % Sell)				
Institutional	2,882,733	1.26%	26,152,503	11.47%	-23,269,770	-10.20%				
Non-Institutional	225,184,818	98.74%	201,915,048	88.53%	23,269,770	10.20%				
Grand Total	228,067,551	100.00%	228,067,551	100.00%						

Institutional:

Refers to investors with institutional behavior including Saudi Corporates and Institutions (GREs & Mutual Funds), GCC Institutions (GREs, Corporate & Mutual Funds), SWAP Holders, and Qualified Foreign Investors (QFI).

Non Institutional:

Refers to investors with non-institutional behavior including Qualified Saudi and GCC Individuals and Qualified Foreign Residents.

Weekly Report – Nomu-Parallel Market



Ownership Value (by Nationality, Investor Type, & Classification)

Nationality		As of 10 September 2020			Nationality and Investo As of 17 September 2020			Weekly Change				
	Investor Type	Holding Value (SAR)	Ownership		Holding Value	Ownership		Δ Holding Value	Δ Ownership (%)			
			Issued (%)	FreeFloat (%)	(SAR)	Issued (%)	FreeFloat (%)	(SAR)	Δ Issued (%)	Δ Free Float (%)		
	Individuals	4,292,037,568	57.84%	62.57%	4,318,210,652	58.64%	63.71%	26,173,084	0.80%	1.14%		
	Corporates	3,011,823,680	40.59%	33.72%	2,930,307,992	39.79%	32.63%	-81,515,689	-0.80%	-1.09%		
Saudi	Institution	9,775,510	0.13%	0.21%	9,757,602	0.13%	0.21%	-17,908	0.00%	0.00%		
	Total Saudi Investors	7,313,636,759	98.56%	96.50%	7,258,276,245	98.56%	96.55%	-55,360,513	0.00%	0.04%		
	Individuals	3,291,889	0.04%	0.11%	3,314,825	0.05%	0.11%	22,937	0.00%	0.00%		
GCC	Institutions	98,756,749	1.33%	3.24%	97,135,128	1.32%	3.17%	-1,621,622	-0.01%	-0.06%		
	Total GCC Investors	102,048,638	1.38%	3.35%	100,449,953	1.36%	3.28%	-1,598,685	-0.01%	-0.06%		
	SWAP Holders	0	0.00%	0.00%	0	0.00%	0.00%	0	0.00%	0.00%		
	Foreign Residents	4,614,603	0.06%	0.15%	5,273,802	0.07%	0.17%	659,198	0.01%	0.02%		
Foreign	QFIs	0	0.00%	0.00%	0	0.00%	0.00%	0	0.00%	0.00%		
	Total Foreign Investors	4,614,603	0.06%	0.15%	5,273,802	0.07%	0.17%	659,198	0.01%	0.02%		
Grand T	otal	7,420,300,000	100.00%	100.00%	7,364,000,000	100.00%	100.00%	-56,300,000				

Nomu-Parallel Market Ownership Breakdown - By Investor Classification											
Investor Classification	As of 10 September 2020			As of 17 September 2020				Weekly Change			
	Ownership Holding Value (%)			Holding Value	Ownership (%)		Δ Holding Value		Ownership		
	(SAR)	Issued (%)	FreeFloat (%)	(SAR)	Issued (%)	FreeFloat (%)		(SAR)	Δ Issued (%)	Δ FreeFloat (%)	
Institutional	3,120,355,940	42.05%	37.17%	3,037,200,722	41.24%	36.01%		-83,155,218	-0.81%	-1.16%	
Non-Institutional	4,299,944,060	57.95%	62.83%	4,326,799,279	58.76%	63.99%		26,855,218	0.81%	1.16%	
Grand Total	7,420,300,000	100%	100%	7,364,000,000	100%	100%		-56,300,000			

Institutional:

Refers to investors with institutional behavior including Saudi Corporates and Institutions (GREs & Mutual Funds), GCC Institutions (GREs, Corporate & Mutual Funds), SWAP Holders, and Qualified Foreign Investors (QFI).

Non Institutional:

Refers to investors with non-institutional behavior including Qualified Saudi and GCC Individuals and Qualified Foreign Residents.



