


Monthly Stock Market Ownership and Trading Activity Report

Market Reports

Month Ending 31 October 2018



Definitions



Monthly Stock Market Ownership and Trading Activity Report



Definitions

Nationality	Investor Type	Description
	Individuals*	Saudi Individuals have been classified under 4 categories as defined below:
	- Retail	Retail investors are Saudi individuals, excluding IPIs (see below) and HNWIs.
	- High Net Worth Investors (HNWIs)	HNWIs are Saudi individuals who have had an average portfolio size of SAR 1m (and above) for the preceding 12 months, excluding IPIs (see below).
	- Individual Professional Investors (IPIs)	IPIs are Saudi individuals who have had an average portfolio size of SAR 50m (and above) for the preceding 12 months and a portfolio turnover ratio of not more than 4 times annually.
Saudi	- Individual DPMs	Saudi individual investment account in which the manager (Authorized Person) makes the buy/sell decisions for its client without referring to the account owner (based on to the agreed terms between them).
	Institutions	Saudi Institutions have been classified under 4 categories as defined below:
	- Corporates	Saudi company with a commercial registration permitting its investment in the stock market .
	- Mutual Funds	A mutual fund managed by an Authorized Person and licensed by the CMA.
	- Government Related Entities (GREs)	A Government entity or a supranational authority recognized by the CMA.
	- Institutional DPMs	Saudi institutional investment account in which the manager (Authorized Person) makes the buy/sell decisions for its client without referring to the account owner (based on to the agreed terms between them).
	Individuals*	GCC natural person
GCC	Institutions	GCC legal person with a commercial registration certificate (corporate or mutual fund), in addition to GCC government entities.
	GCC DPMs	GCC investment account (institutional or individual) in which the manager (Authorized Person) makes the buy/sell decisions for its client without referring to the account owner (based on to the agreed terms between them).
	SWAP Holders	Authorized Person with the permission to enter into SWAP agreements to transfer the economic benefits of its ownership of shares in Saudi companies listed on the Saudi Stock Exchange to its non-resident foreign clients.
	Foreign Residents*	Foreign investors domiciled in the Kingdom with a valid residency permit (Iqama) (excluding GCC nationals).
Foreign	QFIs	Qualified Foreign Institutional investors registered with the CMA in accordance with the QFI Rules, to invest in shares listed on the Saudi Stock Exchange.
	Foreign DPMs	Foreign resident investment account in which the manager (Authorized Person) makes the buy/sell decisions for its client without referring to the account owner (based on to the agreed terms between them).
	Strategic Partners	Foreign investors considered founders and partners of Saudi listed companies.


*Nomu-Parallel Market Individual Investors

Individuals who fulfill any of the following:

- Conducted transactions not less than SAR 40m, and not less than 10 transaction in each quarter during last 12 months.

- Have an average portfolio size of SAR 10m for the preceding 12 months
- Hold General Securities Qualification Certificate which is recognized by the Authority.

Main Market - Highlights



Highlights




The total value of shares traded for the month ending 31 October 2018 amounted to SAR 95.74 billion, increasing by 92.40% over the previous month; while total stock market capitalization reached SAR 1,881.17 billion at the end of this period, decreasing by 0.94% over the previous month.



- The total value of shares purchased by "Saudi Investors" during this period amounted to SAR 88.76 billion representing 92.70% of total buying activity, and sales of SAR 81.28 billion representing 84.90% of total selling activity. Total ownership of "Saudi Investors" stood at 93.30% of total market capitalization as of 31 October 2018, representing an increase of 0.42% from the previous month.
- The total value of shares purchased by "GCC Investors" during this period amounted to SAR 2.01 billion representing 2.10% of total buying activity, and sales of SAR 2.89 billion representing 3.02% of total selling activity. Total ownership of "GCC Investors" stood at 1.99% of total market capitalization as of 31 October 2018, representing a decrease of 0.08% from the previous month.
- The total value of shares purchased by "Foreign Investors" during this period amounted to SAR 4.97 billion representing 5.19% of total buying activity, and sales of SAR 11.57 billion representing 12.08% of total selling activity. Total ownership of "Foreign Investors" stood at 4.71% of total market capitalization as of 31 October 2018, representing a decrease of 0.33% from the previous month.

Main Market - Value Traded & Ownership Breakdown



تــداوك Tadawul

Value Traded (by Nationality and Investor Type)

Main Market Value Traded Breakdown - By Nationality and Investor Type Buy Sell **Net Value Traded Nationality Investor Type** SAR Difference SAR % of Total Sells % of Total Buys SAR (% Buy - % Sell) (Buy - Sell) Individuals: Retail 30,272,960,078 31.62% 36,132,088,749 37.74% -5,859,128,671 -6.12% **HNWIs** 25,953,449,856 27.11% 28,564,493,213 29.84% -2,611,043,357 -2.73% **IPIs** 4.150.990.793 4.34% 6.901.669.544 7.21% -2.750.678.751 -2.87% Individual DPMs 743.927.713 0.78% 1.621.065.084 1.69% -877.137.372 -0.92% Sub Total (Individuals) 61,121,328,440 63.84% 73,219,316,590 76.48% -12,097,988,151 -12.64% Institutions: Saudi 8.402.908.873 8.78% 3.985.502.094 4.417.406.779 4.61% Corporates 4.16% **Mutual Funds** 1.455.901.140 1.52% 1.829.589.744 1.91% -373.688.604 -0.39% GRE's 2,171,073,320 2.27% 173,100 0.00% 2,170,900,220 2.27% Institution DPMs 15.605.141.160 16.30% 2.248.281.223 2.35% 13.356.859.937 13.95% Sub Total (Institutions) 27,635,024,492 28.86% 8,063,546,161 8.42% 19,571,478,331 20.44% Total Saudi Investors 88,756,352,932 92.70% 81,282,862,751 84.90% 7,473,490,180 7.81% Individuals 320.118.911 0.33% 395,401,282 0.41% -75.282.371 -0.08% Institutions 1.682.627.321 1.76% 2.484.325.881 2.59% -801.698.560 -0.84% GCC GCC DPMs 10,299,879 0.01% 0.01% 0.00% 11,566,210 -1,266,331 Total GCC Investors 2.013.046.111 2.10% 2.891.293.374 3.02% -878.247.263 -0.92% **SWAP Holders** 835,031,661 0.87% 3,733,177,324 3.90% -2,898,145,663 -3.03% Foreign Residents 935.792.431 0.98% 1.293.294.106 1.35% -357.501.675 -0.37% QFIs 3,200,728,837 3.34% 6,540,077,725 6.83% -3,339,348,889 -3.49% **Foreign** Foreign DPMs 517.559 0.00% 764.250 0.00% -246.691 0.00% 0 Strategic Partners 0.00% 0.00% 0.00% -6,595,242,917 Total Foreign Investors 4,972,070,488 5.19% 11,567,313,405 12.08% -6.89% **Grand Total** 95,741,469,530 95,741,469,530 100.00% 100.00%



Value Traded (by Investor Classification)

Main Market Value Traded Breakdown - By Investor Classification								
	Buy		Sell		Net Value Traded			
Investor Classification	SAR	% of Total Buys	SAR	% of Total Sells	SAR (Buy - Sell)	Difference (% Buy - % Sell)		
Institutional	38,259,148,254	39.96%	29,356,192,180	30.66%	8,902,956,074	9.30%		
Non-Institutional	57,482,321,276	60.04%	66,385,277,350	69.34%	-8,902,956,074	-9.30%		
Grand Total	95,741,469,530	100.00%	95,741,469,530	100.00%				

Definitions

Institutional:

Refers to investors with institutional behavior including GREs, Saudi Corporates, Saudi Mutual Funds, Saudi and Non-Saudi DPMs, Saudi Individual Professional Investors (IPI), SWAP Holders, Foreign Strategic Partners and Qualified Foreign Investors (QFI).

Non Institutional:

Refers to investors with non-institutional behavior including Saudi Retail Investors, Saudi High Net Worth Investors (HNWI), GCC Individuals and Foreign Residents.





Main Market Ownership Breakdown - By Nationality and Investor Type

Nec	Investor Type	As of 30 Septe	mber 2018	As of 31 October 2018		Monthly Change	
Nationality		Holding Value (SAR)	Ownership (%)	Holding Value (SAR)	Ownership (%)	Δ Holding Value (SAR)	Δ Ownership (%)
	Individuals:						
	Retail	73,989,524,538	3.90%	72,472,168,893	3.85%	-1,517,355,645	-0.04%
	HNWIs	148,127,794,693	7.80%	144,408,536,777	7.68%	-3,719,257,916	-0.12%
	IPIs	263,029,055,771	13.85%	254,901,834,705	13.55%	-8,127,221,066	-0.30%
	Individual DPMs	5,654,707,365	0.30%	5,079,703,607	0.27%	-575,003,757	-0.03%
	Sub Total (Individuals)	490,801,082,367	25.85%	476,862,243,982	25.35%	-13,938,838,385	-0.50%
Saudi	Institutions:						
	Corporates	296,351,988,877	15.61%	292,073,901,265	15.53%	-4,278,087,612	-0.08%
	Mutual Funds	94,247,303,661	4.96%	90,008,075,951	4.78%	-4,239,227,711	-0.18%
	GRE's	753,151,834,225	39.66%	762,619,897,531	40.54%	9,468,063,306	0.88%
	Institution DPMs	129,163,492,664	6.80%	133,500,509,410	7.10%	4,337,016,747	0.29%
	Sub Total (Institutions)	1,272,914,619,427	67.03%	1,278,202,384,157	67.95%	5,287,764,730	0.91%
	Total Saudi Investors	1,763,715,701,794	92.88%	1,755,064,628,138	93.30%	-8,651,073,656	0.42%
	Individuals	3,067,062,615	0.16%	2,957,823,898	0.16%	-109,238,717	0.00%
000	Institutions	35,545,206,704	1.87%	33,719,394,676	1.79%	-1,825,812,028	-0.08%
GCC	GCC DPMs	843,029,452	0.04%	839,348,095	0.04%	-3,681,358	0.00%
	Total GCC Investors	39,455,298,771	2.08%	37,516,566,669	1.99%	-1,938,732,102	-0.08%
	SWAP Holders	13,576,966,623	0.71%	9,810,390,843	0.52%	-3,766,575,780	-0.19%
	Foreign Residents	6,998,505,025	0.37%	3,298,413,578	0.18%	-3,700,091,447	-0.19%
Foreign	QFls	16,507,163,052	0.87%	13,558,046,766	0.72%	-2,949,116,287	-0.15%
	Foreign DPMs	3,223,761,056	0.17%	3,406,880,012	0.18%	183,118,957	0.01%
	Strategic Partners	55,457,535,096	2.92%	58,514,606,802	3.11%	3,057,071,705	0.19%
	Total Foreign Investors	95,763,930,852	5.04%	88,588,338,001	4.71%	-7,175,592,851	-0.33%
Grand T	otal	1,898,934,931,417	100.00%	1,881,169,532,808	100.00%	-17,765,398,609	

^{*} Non deposited amount of 633,960,000 SAR was not reflected as on 31 October holding value (Saudi Industrial Export Co. 4140 - Corporate Action -Tradable Rights)



Ownership Value (by Investor Classification)

Main Market Ownership Breakdown - By Investor Classification									
	As of 30 September 2018		As of 31 October 2018		Monthly Change				
Investor Classification	Holding Value (SAR)	Ownership (%)	Holding Value (SAR)	Ownership (%)	∆ Holding Value (SAR)	∆ Ownership (%)			
Institutional	1,666,752,044,546	87.77%	1,658,032,589,662	88.14%	-8,719,454,884	0.37%			
Non-Institutional	232,182,886,871	12.23%	223,136,943,146	11.86%	-9,045,943,725	-0.37%			
Grand Total	1,898,934,931,417	100.00%	1,881,169,532,808	100.00%	-17,765,398,609				

Definitions


Institutional:

Refers to investors with institutional behavior including GREs, Saudi Corporates, Saudi Mutual Funds, Saudi and Non-Saudi DPMs, Saudi Individual Professional Investors (IPI), SWAP Holders, Foreign Strategic Partners and Qualified Foreign Investors (QFI).

Non Institutional:

Refers to investors with non-institutional behavior including Saudi Retail Investors, Saudi High Net Worth Investors (HNWI), GCC Individuals and Foreign Residents.

Nomu-Parallel Market - Highlights



Monthly Report – Nomu-Parallel Market

Highlights




The total value of shares traded for the month ending 31 October 2018 amounted to SAR 20.72 million, decreasing by 2.67% over the previous month; while total stock market capitalization reached SAR 2,107.00 million at the end of this period, decreasing by 1.48% over the previous month.



- The total value of shares purchased by "Saudi Investors" during this period amounted to SAR 19.09 million representing 92.13% of total buying activity, and sales of SAR 20.26 million representing 97.77% of total selling activity. Total ownership of "Saudi Investors" stood at 98.67% of total market capitalization as of 31 October 2018, representing a decrease of 0.19% from the previous month.
- The total value of shares purchased by "GCC Investors" during this period amounted to SAR 0.05 million representing 0.26% of total buying activity, and sales of SAR 0.32 million representing 1.55% of total selling activity. Total ownership of "GCC Investors" stood at 0.67% of total market capitalization as of 31 October 2018, representing an increase of 0.07% from the previous month.
- The total value of shares purchased by "Foreign Investors" during this period amounted to SAR 1.58 million representing 7.61% of total buying activity, and sales of SAR 0.14 million representing 0.68% of total selling activity. Total ownership of "Foreign Investors" stood at 0.66% of total market capitalization as of 31 October 2018 representing an increase of 0.12% from the previous month.

Nomu-Parallel Market - Value Traded & Ownership Breakdown



Monthly Report – Nomu-Parallel Market



Value Traded (by Nationality, Investor Type, & Classification)

Nationality		Buy		Sel		Net Value Traded	
	Investor Type	SAR	% of Total Buys	SAR	% of Total Sells	SAR (Buy - Sell)	Difference (% Buy - % Sell)
	Individuals	16,016,587	77.30%	16,298,777	78.66%	-282,189	-1.36%
OII	Corporates	2,921,985	14.10%	2,244,209	10.83%	677,776	3.27%
Saudi	Institution	150,263	0.73%	1,713,813	8.27%	-1,563,550	-7.55%
	Total Saudi Investors	19,088,834	92.13%	20,256,798	97.77%	-1,167,964	-5.64%
	Individuals	0	0.00%	0	0.00%	0	0.00%
GCC	Institutions	53,580	0.26%	320,927	1.55%	-267,347	-1.29%
	Total GCC Investors	53,580	0.26%	320,927	1.55%	-267,347	-1.29%
	SWAP Holders	0	0.00%	86,425	0.42%	-86,425	-0.42%
	Foreign Residents	90,447	0.44%	55,335	0.27%	35,112	0.17%
Foreign	QFIs	1,486,624	7.18%	0	0.00%	1,486,624	7.18%
	Total Foreign Investors	1,577,071	7.61%	141,760	0.68%	1,435,311	6.93%
Frand T	otal	20,719,486	100.00%	20,719,486	100.00%		

Nomu-Parallel Market Value Traded Breakdown - By Investor Classification									
	Buy		Sell		Net Value Traded				
Investor Classification	SAR	% of Total Buys	SAR	% of Total Sells	SAR (Buy - Sell)	Difference (% Buy - % Sell)			
Institutional	4,612,451	22.26%	4,365,374	21.07%	247,077	1.19%			
Non-Institutional	16,107,034	77.74%	16,354,112	78.93%	-247,077	-1.19%			
Grand Total	20,719,486	100.00%	20,719,486	100.00%					

Institutional:

Refers to investors with institutional behavior including Saudi Corporates and Institutions (GREs & Mutual Funds), GCC Institutions (GREs, Corporate & Mutual Funds), SWAP Holders, and Qualified Foreign Investors (QFI).

Non Institutional:

Refers to investors with non-institutional behavior including Qualified Saudi and GCC Individuals and Qualified Foreign Residents.

Monthly Report – Nomu-Parallel Market



Ownership Value (by Nationality, Investor Type, & Classification)

Nationality	Investor Type	As of 30 September 2018		As of 31 October 2018		Monthly Change	
		Holding Value (SAR)	Ownership (%)	Holding Value (SAR)	Ownership (%)	Δ Holding Value (SAR)	Δ Ownership (%)
	Individuals	1,959,174,446	91.61%	1,927,351,055	91.47%	-31,823,391	-0.13%
Saudi	Corporates	113,081,769	5.29%	112,488,529	5.34%	-593,240	0.05%
	Institution	42,037,378	1.97%	39,180,322	1.86%	-2,857,057	-0.11%
	Total Saudi Investors	2,114,293,593	98.86%	2,079,019,905	98.67%	-35,273,688	-0.19%
	Individuals	24,133	0.00%	23,322	0.00%	-811	0.00%
GCC	Institutions	12,820,532	0.60%	14,099,089	0.67%	1,278,557	0.07%
	Total GCC Investors	12,844,665	0.60%	14,122,411	0.67%	1,277,746	0.07%
	SWAP Holders	358,505	0.02%	158,299	0.01%	-200,206	-0.01%
Foreign	Foreign Residents	2,000,215	0.09%	2,087,390	0.10%	87,176	0.01%
	QFIs	9,170,523	0.43%	11,608,614	0.55%	2,438,092	0.12%
	Total Foreign Investors	11,529,242	0.54%	13,854,304	0.66%	2,325,062	0.12%
arand 1	otal	2.138.667.500	100.00%	2.106.996.620	100.00%	-31.670.880	

Nomu-Parallel Market Ownership Breakdown - By Investor Classification								
	As of 30 September 2018		As of 31 October 2018		Monthly Change			
Investor Classification	Holding Value (SAR)	Ownership (%)	Holding Value (SAR)	Ownership (%)	Δ Holding Value (SAR)	Δ Ownership (%)		
Institutional	177,468,707	8.30%	177,534,853	8.43%	66,146	0.13%		
Non-Institutional	1,961,198,793	91.70%	1,929,461,767	91.57%	-31,737,026	-0.13%		
Grand Total	2,138,667,500	100.00%	2,106,996,620	100.00%	-31,670,880			

Institutional:

Refers to investors with institutional behavior including Saudi Corporates and Institutions (GREs & Mutual Funds), GCC Institutions (GREs, Corporate & Mutual Funds), SWAP Holders, and Qualified Foreign Investors (QFI).

Non Institutional:

Refers to investors with non-institutional behavior including Qualified Saudi and GCC Individuals and Qualified Foreign Residents.



