


Weekly Stock Market Ownership and Trading Activity Report

Market Reports

Week Ending 25 February 2021



Definitions



Weekly Stock Market Ownership and Trading Activity Report




Definitions

Nationality	Investor Type	Description						
	Individuals*	Saudi Individuals have been classified under 4 categories as defined below:						
	- Retail	Retail investors are Saudi individuals , excluding IPIs (see below) and HNWIs.						
	- High Net Worth Investors (HNWIs)	HNWIs are Saudi individuals who have had an average portfolio size of SAR 1m (and above) for the preceding 12 months, excluding IPIs (see below).						
	- Individual Professional Investors (IPIs)	IPIs are Saudi individuals who have had an average portfolio size of SAR 50m (and above) for the preceding 12 months and a portfolio turnover rand more than 4 times annually.						
Saudi	- Individual DPMs	Saudi individual investment account in which the manager (Authorized Person) makes the buy/sell decisions for its client without referring to the account owner (based on to the agreed terms between them).						
oudu.	Institutions	Saudi Institutions have been classified under 4 categories as defined below:						
	- Corporates	Saudi company with a commercial registration permitting its investment in the stock market.						
	- Mutual Funds	A mutual fund managed by an Authorized Person and licensed by the CMA.						
	- Government Related Entities (GREs)	A Government entity or a supranational authority recognized by the CMA.						
	- Institutional DPMs	Saudi institutional investment account in which the manager (Authorized Person) makes the buy/sell decisions for its client without referring to the account owner (based on to the agreed terms between them).						
	Individuals*	GCC natural person						
GCC	Institutions	GCC legal person with a commercial registration certificate (corporate or mutual fund), in addition to GCC government entities.						
	GCC DPMs	GCC investment account (institutional or individual) in which the manager (Authorized Person) makes the buy/sell decisions for its client without referring to the account owner (based on to the agreed terms between them).						
	SWAP Holders	Authorized Person with the permission to enter into SWAP agreements to transfer the economic benefits of its ownership of shares in Saudi companies listed on the Saudi Stock Exchange to its non-resident foreign clients.						
	Foreign Residents & Others	Investors with a valid residency permit (Iqama) and others (excluding SWAP, QFIs, DPM & Strategic Investors).						
Foreign	QFIs	Qualified Foreign Institutional investors registered with the CMA in accordance with the QFI Rules, to invest in shares listed on the Saudi Stock Exchange.						
	Foreign DPMs	Foreign resident investment account in which the manager (Authorized Person) makes the buy/sell decisions for its client without referring to the account owner (based on to the agreed terms between them).						
	Strategic Investors	A foreign legal entity that aims to own a strategic shareholding in listed companies.						
*Nomu-Parallel Market Individual Investors	Individuals who fulfill any of the following: - Conducted transactions not less than SAR 4 - Have an average portfolio size of SAR 5m for	10m, and not less than 10 transaction in each quarter during last 12 months. The preceding 12 months						

- Have an average portfolio size of SAR 5m for the preceding 12 months
- Worked for at least 3 years in financial sectors.
- Hold General Securities Qualification Certificate which is recognized by the Authority.
- Holds professional certificate that is related to securities business and accredited by an internationally recognized entity

Main Market - Value Traded & Ownership Breakdown



تــداوك Tadawul

Value Traded (by Nationality and Investor Type)

Main Market Value Traded Breakdown - By Nationality and Investor Type Buy Sell **Net Value Traded Nationality Investor Type** SAR Difference SAR % of Total Buys SAR % of Total Sells (Buy - Sell) (% Buy - % Sell) Individuals: Retail 44,043,738,235 60.61% 43,897,720,112 60.41% 146,018,124 0.20% **HNWIs** 25.68% 26.86% -1.18% 18,658,441,130 19,513,651,736 -855,210,607 **IPIs** 1.114.039.083 1.53% 1.264.734.347 1.74% -150.695.263 -0.21% Individual DPMs 502.553.757 0.69% 357.758.617 0.49% 144.795.140 0.20% 89.50% Sub Total (Individuals) 64,318,772,205 88.52% 65,033,864,811 -715,092,606 -0.98% Institutions: Saudi Corporates 1.89% 1.07% 596.479.378 0.82% 1.372.737.944 776.258.566 **Mutual Funds** 920.581.819 1.27% 855.102.233 1.18% 65.479.586 0.09% GRE's 64,886,643 0.09% 51,375,059 0.07% 0.02% 13,511,584 Institution DPMs 452.723.753 0.62% 374,112,165 0.51% 78.611.589 0.11% Sub Total (Institutions) 2,810,930,159 3.87% 2.056.848.022 2.83% 754,082,137 1.04% Total Saudi Investors 67,129,702,364 92.39% 67,090,712,834 92.33% 38,989,531 0.05% Individuals 119,215,170 0.16% 104,388,442 0.14% 14,826,727 0.02% Institutions 347.424.155 0.48% 414.240.358 0.57% -66.816.203 -0.09% GCC GCC DPMs 3,892,994 0.01% 0.00% 0.00% 476,778 3,416,216 Total GCC Investors 470.532.319 0.65% 519.105.578 0.71% -48.573.260 -0.07% **SWAP Holders** 6,830,121 0.01% 18,003,374 0.02% -11,173,253 -0.02% Foreign Residents & Others 1.184.828.272 1.63% 1.160.367.637 1.60% 24.460.635 0.03% **QFIs** 3,869,160,196 5.32% 3,872,901,909 5.33% -3,741,713 -0.01% **Foreign** Foreign DPMs 500.225 0.00% 462.165 0.00% 38.060 0.00% Strategic Investor 0 0 0 0.00% 0.00% 0.00% Total Foreign Investors 5,061,318,813 6.97% 5,051,735,084 6.95% 9,583,729 0.01% **Grand Total** 72,661,553,496 72,661,553,496 100.00% 100.00%



Value Traded (by Investor Classification)

Main Market Value Traded Breakdown - By Investor Classification										
	Bu	/	Se	Net Value Traded						
Investor Classification	SAR	% of Total Buys	SAR	% of Total Sells		SAR (Buy - Sell)	Difference (% Buy - % Sell)			
Institutional	8,655,330,690	11.91%	7,985,425,569	10.99%		669,905,121	0.92%			
Non-Institutional	64,006,222,806	88.09%	64,676,127,927	89.01%		-669,905,121	-0.92%			
Grand Total	72,661,553,496	100.00%	72,661,553,496	100.00%						

Definitions

Institutional:

Refers to investors with institutional behavior including GREs, Saudi Corporates, Saudi Mutual Funds, Saudi and Non-Saudi DPMs, Saudi Individual Professional Investors (IPI), SWAP Holders, Foreign Strategic Partners and Qualified Foreign Investors (QFI).

Non Institutional:

Refers to investors with non-institutional behavior including Saudi Retail Investors, Saudi High Net Worth Investors (HNWI), GCC Individuals and Foreign Residents.

تــداوك Tadawul

Ownership Value (by Nationality and Investor Type)

Main Market Ownership Breakdown - By Nationality and Investor Type As of 18 February 2021 As of 25 February 2021 **Weekly Change Nationality** Investor Type Ownership Ownership **Ownership Holding Value Holding Value** Δ Holding Value (SAR) (SAR) (SAR) Δ Free Float Free Float Free Float Δlssued Issued Issued Individuals: 3,233,821,004 Retail 127,803,845,327 1.40% 9.45% 131,037,666,331 1.43% 9.51% 0.03% 0.06% 0.03% **HNWIs** 193.168.253.243 2.11% 14.11% 195.618.195.256 2.14% 14.03% 2.449.942.013 -0.08% **IPIs** 3.38% 16.68% 3.43% 16.64% 4.856.317.635 0.05% -0.04% 308.819.805.061 313.676.122.696 Individual DPMs 7,320,613,793 0.08% 0.53% 7,523,126,655 0.08% 0.53% 202,512,862 0.00% 0.01% 637.112.517.425 647.855.110.938 Sub Total (Individuals) 6.96% 40.76% 7.08% 40.72% 10.742.593.514 0.11% -0.05% Institutions: Saudi Corporates 650,824,360,510 7.11% 21.88% 667,900,435,141 7.30% 21.81% 17,076,074,631 0.18% -0.07% **Mutual Funds** 213.271.749.623 2.33% 10.59% 214.638.059.040 2.34% 10.68% 1.366.309.417 0.01% 0.09% GRE's 7,318,652,270,487 80.00% 6.46% 7.290.721.650.004 79.65% 6.50% -27,930,620,483 -0.35% 0.03% 4.77% 0.02% Institution DPMs 64.308.235.867 0.70% 4.74% 65.874.585.510 0.72% 1.566.349.642 0.03% Sub Total (Institutions) 8,247,056,616,487 90.15% 43.68% 8,239,134,729,695 90.01% 43.76% -7,921,886,793 -0.14% 0.08% Total Saudi Investors 8,884,169,133,912 97.11% 84.44% 8.886.989.840.633 97.08% 84.47% 2,820,706,721 -0.03% 0.03% 0.20% Individuals 2,728,479,156 0.03% 0.20% 2,814,193,373 0.03% 85,714,218 0.00% 0.00% Institutions 43,858,278,862 0.48% 2.30% 43,688,720,012 0.48% 2.26% -169,558,850 0.00% -0.04% GCC GCC DPMs 226.151.640 0.00% 0.02% 236.288.819 0.00% 0.02% 10.137.179 0.00% 0.00% **Total GCC Investors** 46.812.909.658 2.52% 2.49% 0.00% -0.03% 46.739.202.205 -73.707.453 0.00% SWAP Holders 1,877,662,871 0.02% 0.14% 1,855,006,761 0.02% 0.13% -22,656,110 0.00% Foreign Residents & Others 6,620,097,829 0.07% 0.36% 6,653,177,912 0.07% 0.36% 33,080,083 0.00% 0.00% QFIs 169.121.404.338 1.85% 12.54% 172.467.422.215 1.88% 12.55% 3.346.017.877 0.04% 0.01% **Foreign** Foreign DPMs 15,374,877 0.00% 0.00% 15,720,017 0.00% 0.00% 345,140 0.00% 0.00% 0.44% Strategic Investors 39,988,063,500 0.00% 39,269,048,018 0.43% 0.00% -719,015,482 -0.01% 0.00% Total Foreign Investors 217,622,603,415 2.38% 13.04% 220,260,374,923 2.41% 13.04% 2.637.771.508 0.03% 0.00% **Grand Total** 100.00% 5,384,770,776 9,148,604,646,984 100.00% 9,153,989,417,760 100.00% 100.00%



Ownership Value (by Investor Classification)

Main Market Ownership Breakdown - By Investor Classification										
	As of 18 February 2021			As of 25 Febru	uary 2021		Weekly Change			
Investor Classification		Ownership			Ownership			Ownership		
	Holding Value (SAR)	Issued (%)	FreeFloat (%)	Holding Value (SAR)	Issued (%)	FreeFloat (%)	Δ Holding Value (SAR)	Δlssued (%)	Δ FreeFloat (%)	
Institutional	8,819,994,057,107	96.39%	75.88%	8,819,566,413,511	96.33%	75.90%	-427,643,596	-0.06%	0.02%	
Non-Institutional	328,610,589,877	3.61%	24.12%	334,423,004,249	3.67%	24.10%	5,812,414,372	0.06%	-0.02%	
Grand Total	9,148,604,646,984	100.00%	100.00%	9,153,989,417,760	100.00%	100.00%	5,384,770,776			

Definitions


Institutional:

Refers to investors with institutional behavior including GREs, Saudi Corporates, Saudi Mutual Funds, Saudi and Non-Saudi DPMs, Saudi Individual Professional Investors (IPI), SWAP Holders, Foreign Strategic Partners and Qualified Foreign Investors (QFI).

Non Institutional:

Refers to investors with non-institutional behavior including Saudi Retail Investors, Saudi High Net Worth Investors (HNWI), GCC Individuals and Foreign Residents.

Nomu-Parallel Market - Value Traded & Ownership Breakdown



Weekly Report – Nomu-Parallel Market



Value Traded (by Nationality, Investor Type, & Classification)

Nationality	Investor Type	В	uy	S	ell	Net Value Traded			
		SAR	% of Total Buys	SAR	% of Total Sells	SAR (Buy - Sell)	Difference (% Buy - % Sell)		
Saudi	Individuals	323,725,380	92.04%	326,310,640	92.77%	-2,585,261	-0.73%		
	Corporates	19,164,357	5.45%	18,456,115	5.25%	708,242	0.20%		
	Institution	2,428,100	0.69%	292,926	0.08%	2,135,174	0.61%		
	Total Saudi Investors	345,317,837	98.17%	345,059,682	98.10%	258,155	0.07%		
	Individuals	0	0.00%	0	0.00%	0	0.00%		
GCC	Institutions	0	0.00%	0	0.00%	0	0.00%		
	Total GCC Investors	0	0.00%	0	0.00%	0	0.00%		
	SWAP Holders	0	0.00%	0	0.00%	0	0.00%		
Foreign	Foreign Residents	5,870,045	1.67%	3,212,648	0.91%	2,657,397	0.76%		
	QFIs	550,492	0.16%	3,466,044	0.99%	-2,915,552	-0.83%		
	Total Foreign Investors	6,420,536	1.83%	6,678,691	1.90%	-258,155	-0.07%		
Grand Total		351,738,373	100.00%	351,738,373	100.00%				

Nomu-Parallel Market Value Traded Breakdown - By Investor Classification											
	В	uy	s	ell	Net Value Traded						
Investor Classification	SAR	% of Total Buys	SAR	SAR % of Total Sells		Difference (% Buy - % Sell)					
Institutional	22,142,949	6.30%	22,215,085	6.32%	-72,13	6 -0.02%					
Non-Institutional	329,595,424	93.70%	329,523,288	93.68%	72,13	6 0.02%					
Grand Total	351,738,373	100.00%	351,738,373	100.00%							

Institutional:

Refers to investors with institutional behavior including Saudi Corporates and Institutions (GREs & Mutual Funds), GCC Institutions (GREs, Corporate & Mutual Funds), SWAP Holders, and Qualified Foreign Investors (QFI).

Non Institutional:

Refers to investors with non-institutional behavior including Qualified Saudi and GCC Individuals and Qualified Foreign Residents.

Weekly Report – Nomu-Parallel Market



Ownership Value (by Nationality, Investor Type, & Classification)

Nationality		As of 18 February 2021			As of 25	February 2	021	Weekly Change			
	Investor Type	Holding Value	Ownership		Holding Value	Ownership		Δ Holding Value	Δ Ownership (%)		
		(SAR)	Issued (%)	FreeFloat (%)	(SAR)	Issued (%)	FreeFloat (%)	(SAR)	Δlssued (%)	Δ FreeFloat (%)	
Saudi	Individuals	8,265,395,268	65.03%	50.75%	8,523,098,986	66.25%	52.26%	257,703,718	1.21%	1.51%	
	Corporates	4,289,031,652	33.75%	45.88%	4,188,760,103	32.56%	44.43%	-100,271,549	-1.19%	-1.45%	
	Institution	26,458,670	0.21%	0.28%	27,165,430	0.21%	0.29%	706,760	0.00%	0.01%	
	Total Saudi Investors	12,580,885,590	98.99%	96.92%	12,739,024,519	99.01%	96.98%	158,138,929	0.02%	0.06%	
	Individuals	3,870,194	0.03%	0.09%	3,850,632	0.03%	0.09%	-19,561	0.00%	0.00%	
GCC	Institutions	111,243,235	0.88%	2.67%	110,756,748	0.86%	2.63%	-486,486	-0.01%	-0.04%	
	Total GCC Investors	115,113,429	0.91%	2.76%	114,607,381	0.89%	2.72%	-506,048	-0.01%	-0.04%	
	SWAP Holders	0	0.00%	0.00%	0	0.00%	0.00%	0	0.00%	0.00%	
	Foreign Residents	9,070,371	0.07%	0.22%	10,213,421	0.08%	0.24%	1,143,050	0.01%	0.02%	
Foreign	QFIs	4,205,611	0.03%	0.10%	2,174,680	0.02%	0.05%	-2,030,931	-0.02%	-0.05%	
	Total Foreign Investors	13,275,982	0.10%	0.32%	12,388,101	0.10%	0.29%	-887,881	-0.01%	-0.02%	
Grand T	otal	12,709,275,000	100.00%	100.00%	12,866,020,000	100.00%	100.00%	156,745,000			

Nomu-Parallel Market Ownership Breakdown - By Investor Classification											
	As of 18 February 2021			As of 25 February 2021			Weekly Change				
Investor Classification	Holding Value	Ownership ue (%)		Holding Value	Ownership (%)		Δ Holding Value		Ownership		
	(SAR)	Issued (%)	FreeFloat (%)	(SAR)	Issued (%)	FreeFloat (%)		(SAR)	Δ Issued (%)	Δ FreeFloat (%)	
Institutional	4,430,939,168	34.86%	48.94%	4,328,856,961	33.65%	47.40%		-102,082,207	-1.22%	-1.53%	
Non-Institutional	8,278,335,832	65.14%	51.06%	8,537,163,039	66.35%	52.60%		258,827,207	1.22%	1.53%	
Grand Total	12,709,275,000	100%	100%	12,866,020,000	100%	100%		156,745,000			

Institutional:

Refers to investors with institutional behavior including Saudi Corporates and Institutions (GREs & Mutual Funds), GCC Institutions (GREs, Corporate & Mutual Funds), SWAP Holders, and Qualified Foreign Investors (QFI).

Non Institutional:

Refers to investors with non-institutional behavior including Qualified Saudi and GCC Individuals and Qualified Foreign Residents.



