


Monthly Stock Market Ownership and Trading Activity Report

Market Reports

Month Ending 30 September 2018



Definitions



Monthly Stock Market Ownership and Trading Activity Report



Definitions

Nationality	Investor Type	Description					
	Individuals*	Saudi Individuals have been classified under 4 categories as defined below:					
	- Retail	Retail investors are Saudi individuals, excluding IPIs (see below) and HNWIs.					
	- High Net Worth Investors (HNWIs)	HNWIs are Saudi individuals who have had an average portfolio size of SAR 1m (and above) for the preceding 12 months, excluding IPIs (see below).					
	- Individual Professional Investors (IPIs)	IPIs are Saudi individuals who have had an average portfolio size of SAR 50m (and above) for the preceding 12 months and a portfuturnover ratio of not more than 4 times annually.					
Saudi	- Individual DPMs	Saudi individual investment account in which the manager (Authorized Person) makes the buy/sell decisions for its client without referring to the account owner (based on to the agreed terms between them).					
	Institutions	Saudi Institutions have been classified under 4 categories as defined below:					
	- Corporates	Saudi company with a commercial registration permitting its investment in the stock market .					
	- Mutual Funds	A mutual fund managed by an Authorized Person and licensed by the CMA.					
	- Government Related Entities (GREs)	A Government entity or a supranational authority recognized by the CMA.					
	- Institutional DPMs	Saudi institutional investment account in which the manager (Authorized Person) makes the buy/sell decisions for its client without referring to the account owner (based on to the agreed terms between them).					
	Individuals*	GCC natural person					
GCC	Institutions	GCC legal person with a commercial registration certificate (corporate or mutual fund), in addition to GCC government entities.					
	GCC DPMs	GCC investment account (institutional or individual) in which the manager (Authorized Person) makes the buy/sell decisions for its client without referring to the account owner (based on to the agreed terms between them).					
	SWAP Holders	Authorized Person with the permission to enter into SWAP agreements to transfer the economic benefits of its ownership of shares in Saudi companies listed on the Saudi Stock Exchange to its non-resident foreign clients.					
	Foreign Residents*	Foreign investors domiciled in the Kingdom with a valid residency permit (Iqama) (excluding GCC nationals).					
Foreign	QFls	Qualified Foreign Institutional investors registered with the CMA in accordance with the QFI Rules, to invest in shares listed on the Saudi Stock Exchange.					
	Foreign DPMs	Foreign resident investment account in which the manager (Authorized Person) makes the buy/sell decisions for its client without referring to the account owner (based on to the agreed terms between them).					
	Strategic Partners	Foreign investors considered founders and partners of Saudi listed companies.					


*Nomu-Parallel Market Individual Investors

Individuals who fulfill any of the following:

- Conducted transactions not less than SAR 40m, and not less than 10 transaction in each quarter during last 12 months.

- Have an average portfolio size of SAR 10m for the preceding 12 months
- Hold General Securities Qualification Certificate which is recognized by the Authority.

Main Market - Highlights



Highlights




The total value of shares traded for the month ending 30 September 2018 amounted to SAR 49.76 billion, decreasing by 8.28% over the previous month; while total stock market capitalization reached SAR 1,898.93 billion at the end of this period, increasing by 0.30% over the previous month.



- The total value of shares purchased by "Saudi Investors" during this period amounted to SAR 44.36 billion representing 89.14% of total buying activity, and sales of SAR 43.70 billion representing 87.83% of total selling activity. Total ownership of "Saudi Investors" stood at 92.88% of total market capitalization as of 30 September 2018, representing an increase of 0.01% from the previous month.
- The total value of shares purchased by "GCC Investors" during this period amounted to SAR 1.43 billion representing 2.88% of total buying activity, and sales of SAR 1.47 billion representing 2.95% of total selling activity. Total ownership of "GCC Investors" stood at 2.08% of total market capitalization as of 30 September 2018, representing an increase of 0.01% from the previous month.
- The total value of shares purchased by "Foreign Investors" during this period amounted to SAR 3.97 billion representing 7.98% of total buying activity, and sales of SAR 4.59 billion representing 9.22% of total selling activity. Total ownership of "Foreign Investors" stood at 5.04% of total market capitalization as of 30 September 2018, representing a decrease of 0.02% from the previous month.

Main Market - Value Traded & Ownership Breakdown



و<u>ں</u> Tad

Value Traded (by Nationality and Investor Type)

Main Market Value Traded Breakdown - By Nationality and Investor Type **Net Value Traded** Buy Sell **Nationality Investor Type** Difference SAR SAR % of Total Buys SAR % of Total Sells (Buy - Sell) (% Buy - % Sell) Individuals: 35.57% 21,621,586,998 43.45% -3,920,248,083 -7.88% Retail 17,701,338,915 **HNWIs** 14,873,753,400 29.89% 15,296,637,958 30.74% -422,884,558 -0.85% **IPIs** 1,964,523,738 3.95% 2,111,461,642 4.24% -146,937,905 -0.30% Individual DPMs 937.952.622 1.88% 715.502.091 1.44% 222.450.531 0.45% Sub Total (Individuals) 35,477,568,675 71.30% 39,745,188,689 79.87% -4,267,620,015 -8.58% Institutions: Saudi Corporates 7,254,735,158 14.58% 1,553,500,919 3.12% 5,701,234,239 11.46% **Mutual Funds** 922.976.648 1.85% 761.259.571 1.53% 161.717.077 0.32% GRE's 0 0.00% 162,823 0.00% -162,823 0.00% Institution DPMs 1.643.037.639 -941.843.047 -1.89% 701.194.592 1.41% 3.30% Sub Total (Institutions) 8,878,906,398 17.84% 3,957,960,952 7.95% 4,920,945,446 9.89% Total Saudi Investors 44,356,475,072 89.14% 43,703,149,641 653,325,431 87.83% 1.31% Individuals 258.082.790 0.52% 262,976,311 0.53% -4,893,521 -0.01% Institutions 1.171.002.723 2.35% 1.203.932.124 2.42% -32.929.401 -0.07% GCC GCC DPMs 4,959,636 0.01% 3,077,716 0.01% 1,881,920 0.00% Total GCC Investors 1,434,045,148 2.88% 1,469,986,151 2.95% -35,941,002 -0.07% **SWAP Holders** 959,291,537 1.93% 1,508,936,245 3.03% -549,644,707 -1.10% Foreign Residents 558.532.351 1.12% 847.943.224 1.70% -289.410.873 -0.58% QFIs 2,451,834,727 4.93% 2.96% 980,978,533 1.97% 1,470,856,194 Foreign Foreign DPMs 0.00% 0.00% 0.00% 1,395,950 1,312,396 83,555 Strategic Partners 0.00% 759.390.935 1.53% -759.390.935 -1.53% Total Foreign Investors 3,971,054,565 7.98% 4.588.438.994 9.22% -617,384,428 -1.24% **Grand Total** 49,761,574,786 100.00% 49,761,574,786 100.00%



Value Traded (by Investor Classification)

Main Market Value Traded Breakdown - By Investor Classification									
	Buy		Sell		Net Value Traded				
Investor Classification	SAR	% of Total Buys	SAR	% of Total Sells	SAR (Buy - Sell)	Difference (% Buy - % Sell)			
Institutional	16,369,867,330	32.90%	11,732,430,295	23.58%	4,637,437,035	9.32%			
Non-Institutional	33,391,707,456	67.10%	38,029,144,491	76.42%	-4,637,437,035	-9.32%			
Grand Total	49,761,574,786	100.00%	49,761,574,786	100.00%					

Definitions

Institutional:

Refers to investors with institutional behavior including GREs, Saudi Corporates, Saudi Mutual Funds, Saudi and Non-Saudi DPMs, Saudi Individual Professional Investors (IPI), SWAP Holders, Foreign Strategic Partners and Qualified Foreign Investors (QFI).

Non Institutional:

Refers to investors with non-institutional behavior including Saudi Retail Investors, Saudi High Net Worth Investors (HNWI), GCC Individuals and Foreign Residents.

تـــداوك Tadawul

Ownership Value (by Nationality and Investor Type)

Main Market Ownership Breakdown - By Nationality and Investor Type As of 31 August 2018 As of 30 September 2018 **Monthly Change Nationality** Investor Type Δ Ownership **Holding Value Ownership Holding Value** Ownership **∆ Holding Value** (SAR) (%) (SAR) (%) (SAR) (%) Individuals: Retail 3.90% -677,551,508 -0.05% 74,667,076,046 3.94% 73,989,524,538 **HNWIs** 150.559.627.226 7.95% 148.127.794.693 7.80% -2.431.832.533 -0.15% **IPIs** 260,871,616,197 13.78% 263,029,055,771 13.85% 2,157,439,574 0.07% Individual DPMs 0.24% 0.30% 0.05% 4,635,936,579 5,654,707,365 1,018,770,785 Sub Total (Individuals) 490.734.256.049 25.92% 490.801.082.367 25.85% 66.826.318 -0.07% Institutions: Saudi 295.544.513.317 15.61% 296.351.988.877 15.61% 807.475.560 0.00% Corporates Mutual Funds 8.81% 4.96% -72,546,205,494 -3.85% 166,793,509,155 94,247,303,661 GRE's 745,482,542,133 39.37% 753,151,834,225 39.66% 7,669,292,092 0.29% Institution DPMs 3.64% 59.777.170.150 3.16% 129.163.492.664 6.80% 69.386.322.513 Sub Total (Institutions) 1,267,597,734,755 66.95% 1,272,914,619,427 67.03% 5,316,884,672 0.08% Total Saudi Investors 1.758.331.990.804 92.87% 1.763.715.701.794 92.88% 5.383.710.990 0.01% Individuals 3.106.122.146 0.16% 3.067.062.615 0.16% -39.059.531 0.00% Institutions 35.340.964.023 1.87% 35.545.206.704 1.87% 204.242.680 0.01% GCC GCC DPMs 660.840.670 0.03% 843.029.452 0.04% 182.188.782 0.01% Total GCC Investors 39,107,926,840 2.07% 39,455,298,771 2.08% 347,371,931 0.01% **SWAP Holders** 14,105,450,655 0.75% 13,576,966,623 0.71% -528,484,032 -0.03% Foreign Residents 0.20% 6,998,505,025 0.37% 3,285,185,117 0.17% 3,713,319,908 QFIs 18,700,652,473 0.99% 16.507.163.052 0.87% -2,193,489,421 -0.12% **Foreign** Foreign DPMs 8.718.364 0.00% 3.223.761.056 0.17% 3.215.042.692 0.17% Strategic Partners 59.346.986.674 3.13% 55.457.535.096 2.92% -3.889.451.578 -0.21% Total Foreign Investors -0.02% 95.875.128.074 5.06% 95.763.930.852 5.04% -111,197,222 **Grand Total** 1,893,315,045,718 100.00% 1,898,934,931,417 100.00% 5,619,885,699

^{*} Non deposited amount of 592,000,000 SAR was not reflected as on 30 September holding value (The Mediterranean and Gulf Insurance and Reinsurance Co. 8030 - Corporate Action -Tradable Rights)



Ownership Value (by Investor Classification)

Main Market Ownership Breakdown - By Investor Classification									
	As of 31 August 2018		As of 30 September 2018		Monthly Change				
Investor Classification	Holding Value (SAR)	Ownership (%)	Holding Value (SAR)	Ownership (%)		∆ Holding Value (SAR)	∆ Ownership (%)		
Institutional	1,661,268,900,392	87.74%	1,666,752,044,546	87.77%		5,483,144,154	0.03%		
Non-Institutional	232,046,145,326	12.26%	232,182,886,871	12.23%		136,741,545	-0.03%		
Grand Total	1,893,315,045,718	100.00%	1,898,934,931,417	100.00%		5,619,885,699			

Definitions


Institutional:

Refers to investors with institutional behavior including GREs, Saudi Corporates, Saudi Mutual Funds, Saudi and Non-Saudi DPMs, Saudi Individual Professional Investors (IPI), SWAP Holders, Foreign Strategic Partners and Qualified Foreign Investors (QFI).

Non Institutional:

Refers to investors with non-institutional behavior including Saudi Retail Investors, Saudi High Net Worth Investors (HNWI), GCC Individuals and Foreign Residents.

Nomu-Parallel Market - Highlights



Monthly Report – Nomu-Parallel Market Highlights




The total value of shares traded for the month ending 30 September 2018 amounted to SAR 21.29 million, decreasing by 21.35% over the previous month; while total stock market capitalization reached SAR 2,138.67 million at the end of this period, decreasing by 4.71% over the previous month.



- The total value of shares purchased by "Saudi Investors" during this period amounted to SAR 20.11 million representing 94.47% of total buying activity, and sales of SAR 20.47 million representing 96.15% of total selling activity. Total ownership of "Saudi Investors" stood at 98.86% of total market capitalization as of 30 September 2018, representing a decrease of 0.03% from the previous month.
- The total value of shares purchased by "GCC Investors" during this period amounted to SAR 0.07 million representing 0.35% of total buying activity, and sales of SAR 0.00 million representing 0.00% of total selling activity. Total ownership of "GCC Investors" stood at 0.60% of total market capitalization as of 30 September 2018, representing an increase of 0.02% from the previous month.
- The total value of shares purchased by "Foreign Investors" during this period amounted to SAR 1.10 million representing 5.18% of total buying activity, and sales of SAR 0.82 million representing 3.85% of total selling activity. Total ownership of "Foreign Investors" stood at 0.54% of total market capitalization as of 30 September 2018 representing an increase of 0.01% from the previous month.

Nomu-Parallel Market - Value Traded & Ownership Breakdown



Monthly Report – Nomu-Parallel Market



Value Traded (by Nationality, Investor Type, & Classification)

		Buy		Sell		Net Value Traded		
Nationality	Investor Type	SAR	% of Total Buys	SAR	% of Total Sells	SAR (Buy - Sell)	Difference (% Buy - % Sell)	
	Individuals	18,762,192	88.13%	16,809,362	78.96%	1,952,830	9.17%	
0	Corporates	1,349,523	6.34%	1,172,987	5.51%	176,536	0.83%	
Saudi	Institution	0	0.00%	2,487,289	11.68%	-2,487,289	-11.68%	
	Total Saudi Investors	20,111,715	94.47%	20,469,638	96.15%	-357,923	-1.68%	
	Individuals	0	0.00%	0	0.00%	0	0.00%	
GCC	Institutions	74,400	0.35%	0	0.00%	74,400	0.35%	
	Total GCC Investors	74,400	0.35%	0	0.00%	74,400	0.35%	
	SWAP Holders	0	0.00%	633,754	2.98%	-633,754	-2.98%	
	Foreign Residents	181,324	0.85%	167,422	0.79%	13,902	0.07%	
Foreign	QFIs	921,477	4.33%	18,102	0.09%	903,375	4.24%	
	Total Foreign Investors	1,102,801	5.18%	819,278	3.85%	283,523	1.33%	
Frand T	otal	21,288,916	100.00%	21,288,916	100.00%			

Nomu-Parallel Market Value Traded Breakdown - By Investor Classification									
	Buy		Sell		Net Value Traded				
Investor Classification	SAR	% of Total Buys	SAR	% of Total Sells	SAR (Buy - Sell)	Difference (% Buy - % Sell)			
Institutional	2,345,400	11.02%	4,312,132	20.26%	-1,966,732	-9.24%			
Non-Institutional	18,943,516	88.98%	16,976,784	79.74%	1,966,732	9.24%			
Grand Total	21,288,916	100.00%	21,288,916	100.00%					

Institutional:

Refers to investors with institutional behavior including Saudi Corporates and Institutions (GREs & Mutual Funds), GCC Institutions (GREs, Corporate & Mutual Funds), SWAP Holders, and Qualified Foreign Investors (QFI).

Non Institutional:

Refers to investors with non-institutional behavior including Qualified Saudi and GCC Individuals and Qualified Foreign Residents.

Monthly Report – Nomu-Parallel Market



Ownership Value (by Nationality, Investor Type, & Classification)

Nomu-Parallel Market Ownership Breakdown - By Investor Classification

	Investor Type	As of 31 August 2018		As of 30 Septe	mber 2018	Monthly Change		
Nationality		Holding Value (SAR)	Ownership (%)	Holding Value (SAR)	Ownership (%)	Δ Holding Value (SAR)	Δ Ownership (%)	
	Individuals	2,051,147,478	91.39%	1,959,174,446	91.61%	-91,973,032	0.22%	
OII	Corporates	107,696,917	4.80%	113,081,769	5.29%	5,384,852	0.49%	
Saudi	Institution	60,768,297	2.71%	42,037,378	1.97%	-18,730,919	-0.74%	
	Total Saudi Investors	2,219,612,692	98.90%	2,114,293,593	98.86%	-105,319,099	-0.03%	
	Individuals	26,719	0.00%	24,133	0.00%	-2,586	0.00%	
GCC	Institutions	13,007,175	0.58%	12,820,532	0.60%	-186,644	0.02%	
	Total GCC Investors	13,033,894	0.58%	12,844,665	0.60%	-189,229	0.02%	
	SWAP Holders	977,944	0.04%	358,505	0.02%	-619,439	-0.03%	
Foreign	Foreign Residents	2,127,263	0.09%	2,000,215	0.09%	-127,048	0.00%	
	QFIs	8,659,747	0.39%	9,170,523	0.43%	510,775	0.04%	
	Total Foreign Investors	11,764,955	0.52%	11,529,242	0.54%	-235,712	0.01%	
Frand T	otal	2,244,411,540	100.00%	2,138,667,500	100.00%	-105,744,040		

Troma i aranoi markot on	noromp Broanao	_ ,	to. Olacomicati				
	As of 31 August 2018		As of 30 September 2018		Monthly Change		
Investor Classification	Holding Value (SAR)	Ownership (%)	Holding Value (SAR)	Ownership (%)	Δ Holding Value (SAR)		Δ Ownership (%)
Institutional	191,110,080	8.51%	177,468,707	8.30%		-13,641,374	-0.22%
Non-Institutional	2,053,301,460	91.49%	1,961,198,793	91.70%		-92,102,666	0.22%
Grand Total	2,244,411,540	100.00%	2,138,667,500	100.00%		-105,744,040	

Institutional:

Refers to investors with institutional behavior including Saudi Corporates and Institutions (GREs & Mutual Funds), GCC Institutions (GREs, Corporate & Mutual Funds), SWAP Holders, and Qualified Foreign Investors (QFI).

Non Institutional:

Refers to investors with non-institutional behavior including Qualified Saudi and GCC Individuals and Qualified Foreign Residents.



