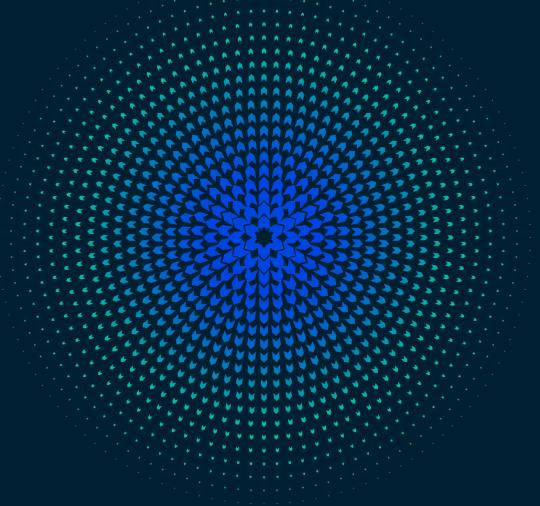

Weekly Stock Market Ownership and Trading Activity Report





Market Reports



Definitions

Weekly Stock Market Ownership and Trading Activity Report


Definitions



Nationality	Investor Type	Description
	Individuals*	Saudi Individuals have been classified under 4 categories as defined below:
	Retail	Retail investors are Saudi individuals , excluding IPIs (see below) and HNWIs.
	High Net Worth Investors (HNWIs)	HNWIs are Saudi individuals who have had an average portfolio size of SAR 1m (and above) for the preceding 12 months, excluding IPIs (see below).
	Individual Professional Investors (IPIs)	IPIs are Saudi individuals who have had an average portfolio size of SAR 50m (and above) for the preceding 12 months and a portfolio turnover ratio of not more than 4 times annually.
Saudi	Individual DPMs	Saudi individual investment account in which the manager (Authorized Person) makes the buy/sell decisions for its client without referring to the account owner (based on to the agreed terms between them).
	Institutions	Saudi Institutions have been classified under 4 categories as defined below:
	Corporates	Saudi company with a commercial registration permitting its investment in the stock market .
	Mutual Funds	A mutual fund managed by an Authorized Person and licensed by the CMA.
	Government Related Entities (GREs)	A Government entity or a supranational authority recognized by the CMA.
	Institutional DPMs	Saudi institutional investment account in which the manager (Authorized Person) makes the buy/sell decisions for its client without referring to the account owner (based on to the agreed terms between them).
	Individuals*	GCC natural person
GCC	Institutions	GCC legal person with a commercial registration certificate (corporate or mutual fund), in addition to GCC government entities.
	GCC DPMs	GCC investment account (institutional or individual) in which the manager (Authorized Person) makes the buy/sell decisions for its client without referring to the account owner (based on to the agreed terms between them).
	SWAP Holders	Authorized Person with the permission to enter into SWAP agreements to transfer the economic benefits of its ownership of shares in Saudi companies listed on the Saudi Stock Exchange to its non-resident foreign clients.
	Foreign Residents & Others	Investors with valid residency permit (Iqama) and others (excluding SWAP, QFI, DPM & Strategic Investors)
Foreign	QFIs	Qualified Foreign Institutional investors registered with the CMA in accordance with the QFI Rules, to invest in shares listed on the Saudi Stock Exchange.
	Foreign DPMs	Foreign resident investment account in which the manager (Authorized Person) makes the buy/sell decisions for its client without referring to the account owner (based on to the agreed terms between them).
	Strategic Investors	Foreign investors considered founders and partners of Saudi listed companies.

*Nomu-Parallel Market Individual Investors Individuals who fulfill any of the following:

- Conducted transactions not less than SAR 40m, and not less than 10 transaction in each quarter during last 12 months.
- Have an average portfolio size of SAR 5m for the preceding 12 months
- Worked for at least 3 years in financial sectors.
- Hold General Securities Qualification Certificate which is recognized by the Authority.
- Holds professional certificate that is related to securities business and accredited by an internationally recognized entity



Main Market - Value Traded & Ownership Breakdown

Value Traded (by Nationality and Investor Type)



	Investor Type	Bu	у	Se	II	Net Value Traded			
Nationality		SAR	% of Total Buys	SAR	% of Total Sells	SAR (Buy - Sell)	Difference (% Buy - % Sell		
	Individuals:								
	Retail	20,364,045,999	49.46%	19,450,212,743	47.24%	913,833,255	2.22%		
	HNWIs	11,820,924,316	28.71%	11,692,770,823	28.40%	128,153,493	0.31%		
	IPIs	1,322,636,571	3.21%	1,326,135,474	3.22%	-3,498,903	-0.01%		
	Individual DPMs	548,155,676	1.33%	693,384,896	1.68%	-145,229,220	-0.35%		
	Sub Total (Individuals)	34,055,762,562	82.71%	33,162,503,937	80.54%	893,258,625	2.17%		
Saudi	Institutions:								
	Corporates	1,263,534,291	3.07%	2,092,519,280	5.08%	-828,984,989	-2.01%		
	Mutual Funds	1,009,802,794	2.45%	1,318,384,052	3.20%	-308,581,258	-0.75%		
	GRE's	25,545,268	0.06%	29,237,153	0.07%	-3,691,885	-0.01%		
	Institution DPMs	790,781,620	1.92%	651,091,739	1.58%	139,689,881	0.34%		
	Sub Total (Institutions)	3,089,663,974	7.50%	4,091,232,225	9.94%	-1,001,568,251	-2.43%		
	Total Saudi Investors	37,145,426,536	90.21%	37,253,736,162	90.48%	-108,309,626	-0.26%		
	Individuals	83,215,288	0.20%	74,907,625	0.18%	8,307,664	0.02%		
000	Institutions	256,752,735	0.62%	498,461,638	1.21%	-241,708,903	-0.59%		
GCC	GCC DPMs	3,552,526	0.01%	1,806,046	0.00%	1,746,480	0.00%		
	Total GCC Investors	343,520,549	0.83%	575,175,309	1.40%	-231,654,760	-0.56%		
	SWAP Holders	6,299,263	0.02%	148,889,568	0.36%	-142,590,305	-0.35%		
	Foreign Residents & Others	658,910,384	1.60%	618,280,157	1.50%	40,630,228	0.10%		
	QFIs	3,017,913,002	7.33%	2,574,919,206	6.25%	442,993,796	1.08%		
Foreign	Foreign DPMs	2,404,668	0.01%	3,474,000	0.01%	-1,069,333	0.00%		
	Strategic Investor	0	0.00%	0	0.00%	0	0.00%		
	Total Foreign Investors	3,685,527,317	8.95%	3,345,562,931	8.13%	339,964,386	0.83%		
Frand T	otal	41,174,474,402	100.00%	41,174,474,402	100.00%				

Value Traded (by Investor Classification)



Main Market Value Traded Breakdown - By Investor Classification										
	Buy	,	Sel		Net Value Traded					
Investor Classification	SAR % of Total Buys		SAR	% of Total Sells	SAR (Buy - Sell)	Difference (% Buy - % Sell)				
Institutional	8,247,378,415	20.03%	9,338,303,055	22.68%	-1,090,924,640	-2.65%				
Non-Institutional	32,927,095,987	79.97%	31,836,171,347	77.32%	1,090,924,640	2.65%				
Grand Total	41,174,474,402	100.00%	41,174,474,402	100.00%						

Definitions

Institutional:

Refers to investors with institutional behavior including GREs, Saudi Corporates, Saudi Mutual Funds, Saudi and Non-Saudi DPMs, Saudi Individual Professional Investors (IPI), SWAP Holders, Foreign Strategic Partners and Qualified Foreign Investors (QFI).

Non Institutional:

Refers to investors with non-institutional behavior including Saudi Retail Investors, Saudi High Net Worth Investors (HNWI), GCC Individuals and Foreign Residents.

Ownership Value (by Nationality and Investor Type)



	Investor Type	As of 07 Oc	ctober 202	1	As of 14 Oc	ctober 202	1	Weekly Change			
Nationality		Holding Value	Own	ership	Holding Value	Own	ership	∆ Holding Value	Own	ership	
		(SAR)	Issued (%)	Free Float (%)	(SAR)	Issued (%)	Free Float (%)	(SAR)	Δ Issued (%)	Δ FreeF (%)	
	Individuals:										
	Retail	160,798,445,384	1.56%	9.37%	167,182,785,079	1.60%	9.49%	6,384,339,695	0.04%	0.1	
	HNWIs	244,971,168,146	2.38%	14.19%	246,580,597,031	2.37%	13.90%	1,609,428,886	-0.01%	-0.2	
	IPIs	400,531,160,373	3.89%	17.13%	400,695,747,296	3.85%	16.78%	164,586,923	-0.04%	-0.3	
	Individual DPMs	9,893,353,542	0.10%	0.58%	10,168,438,968	0.10%	0.58%	275,085,426	0.00%	0.0	
	Sub Total (Individuals)	816,194,127,445	7.92%	41.27%	824,627,568,374	7.91%	40.75%	8,433,440,929	-0.01%	-0.8	
Saudi	Institutions:									_	
	Corporates	859,085,294,505	8.34%	22.83%	899,723,536,405	8.63%	23.55%	40,638,241,900	0.30%	0.	
	Mutual Funds	281,846,884,142	2.73%	11.50%	284,118,629,334	2.73%	11.37%	2,271,745,193	-0.01%	-0.	
	GRE's	7,908,804,215,135	76.74%	2.51%	7,964,905,772,668	76.44%	2.45%	56,101,557,533	-0.30%	-0.0	
	Institution DPMs	84,661,732,557	0.82%	4.95%	86,238,400,088	0.83%	4.91%	1,576,667,531	0.01%	-0.0	
	Sub Total (Institutions)	9,134,398,126,338	88.63%	41.80%	9,234,986,338,496	88.62%	42.28%	100,588,212,158	0.00%	0.	
	Total Saudi Investors	9,950,592,253,783	96.55%	83.07%	10,059,613,906,869	96.54%	83.03%	109,021,653,086	0.04% -0.01% -0.04% 0.00% -0.01% 0.30% -0.01% -0.30% 0.01%	-0.0	
	Individuals	3,418,369,589	0.03%	0.20%	3,509,426,089	0.03%	0.20%	91,056,499	0.00%	0.0	
	Institutions	47,552,697,560	0.46%	1.94%	47,779,412,871	0.46%	1.94%	226,715,310	0.00%	0.0	
GCC	GCC DPMs	179,896,901	0.00%	0.01%	185,310,545	0.00%	0.01%	5,413,644	0.00%	0.0	
	Total GCC Investors	51,150,964,051	0.50%	2.16%	51,474,149,505	0.49%	2.16%	323,185,454	0.00%	0.0	
	SWAP Holders	2,252,671,640	0.02%	0.13%	2,298,973,906	0.02%	0.13%	46,302,267	0.00%	0.0	
	Foreign Residents & Others	7,650,060,260	0.07%	0.36%	7,697,726,020	0.07%	0.35%	47,665,760	0.00%	-0.0	
	QFIs	241,158,164,412	2.34%	14.27%	245,852,238,916	2.36%	14.32%	4,694,074,504		0.0	
oreign	Foreign DPMs	24,366,497	0.00%	0.00%	24,724,082	0.00%	0.00%	357,585	Δ Issued (%) 0.04% -0.01% -0.04% 0.00% -0.01% 0.30% -0.01% -0.30% 0.01% 0.00% -0.00% 0.00% 0.00% 0.00% 0.00% 0.00% 0.00% 0.00% 0.00% 0.00% 0.00%	0.0	
	Strategic Investors	53,518,596,904	0.52%	0.00%	53,445,585,117	0.51%	0.00%	-73,011,787		0.	
	Total Foreign Investors	304,603,859,713	2.96%	14.77%	309,319,248,042	2.97%	14.81%	4,715,388,328		0.0	
rand T		10,306,347,077,548	100.00%	100.00%	10,420,407,304,416	100.00%	100.00%	114,060,226,868			

Ownership Value (by Investor Classification)



Main Market Ownership Breakdown - By Investor Classification											
Investor Classification	As of 07 O	ctober 202	1	As of 14 O	Weekly Change						
		Ownership			Ownership				Ownership		
	Holding Value (SAR)	Issued (%)	FreeFloat (%)	Holding Value (SAR)	Issued (%)	FreeFloat (%)	_	∆ Holding Value (SAR)	Δ Issued (%)	Δ FreeFloat (%)	
Institutional	9,891,036,671,783	95.96%	75.87%	9,996,940,094,614	95.92%	76.05%	105,903	3,422,831	-0.03%	0.18%	
Non-Institutional	415,310,405,765	4.04%	24.13%	423,467,209,802	4.08%	23.95%	8,156	5,804,037	0.03%	-0.18%	
Grand Total	10,306,347,077,548	100.00%	100.00%	10,420,407,304,416	100.00%	100.00%	114,060,	226,868			

Definitions

Institutional:

Refers to investors with institutional behavior including GREs, Saudi Corporates, Saudi Mutual Funds, Saudi and Non-Saudi DPMs, Saudi Individual Professional Investors (IPI), SWAP Holders, Foreign Strategic Partners and Qualified Foreign Investors (QFI).

Non Institutional:

Refers to investors with non-institutional behavior including Saudi Retail Investors, Saudi High Net Worth Investors (HNWI), GCC Individuals and Foreign Residents.



Nomu-Parallel Market - Value Traded &Ownership Breakdown

Weekly Report – Nomu-Parallel Market

Value Traded (by Nationality, Investor Type, & Classification)

6,270,877

8,751,691

218,599,365



0.60%

0.60%

Nomu-Parallel Market Value Traded Breakdown - By Nationality and Investor Type Buy Sell **Net Value Traded Nationality Investor Type** SAR Difference SAR % of Total Buys SAR % of Total Sells (Buy - Sell) (% Buy - % Sell) 204,404,931 Individuals 197,679,728 90.43% 93.51% -6,725,204 -3.08% Corporates 6,994,016 3.20% 3,239,029 1.48% 3,754,987 1.72% Saudi Institution 2.596.690 1.19% 1.284.185 0.59% 1,312,505 0.60% Total Saudi Investors 207,270,434 94.82% 208,928,146 95.58% -1,657,712 -0.76% Individuals 1.894.436 0.87% 2.224.720 1.02% -330.284 -0.15% GCC Institutions 682.805 0.31% 0 0.00% 682,805 0.31% Total GCC Investors 2,577,241 2,224,720 1.02% 352,521 **SWAP Holders** 0 0.00% -0.06% 124,432 0.06% -124,432 Foreign Residents 2.480.814 1.13% 2.357.809 1.08% 123.005 0.06%

Nomu-Parallel Market Value Traded Breakdown - By Investor Classification											
Investor Classification	В	uy	s	ell	Net Value Traded						
	SAR	% of Total Buys	SAR	% of Total Sells		SAR (Buy - Sell)	Difference (% Buy - % Sell)				
Institutional	16,544,388	7.57%	9,611,905	4.40%		6,932,483	3.17%				
Non-Institutional	202,054,977	92.43%	208,987,460	95.60%		-6,932,483	-3.17%				
Grand Total	218,599,365	100.00%	218,599,365	100.00%							

2.87%

4.00%

100.00%

4,964,259

7,446,500

218,599,365

2.27%

3.41%

100.00%

1,306,619

1,305,191

Institutional:

Foreign

Grand Total

QFIs

Total Foreign Investors

Refers to investors with institutional behavior including Saudi Corporates and Institutions (GREs & Mutual Funds), GCC Institutions (GREs, Corporate & Mutual Funds), SWAP Holders, and Qualified Foreign Investors (QFI).

Non Institutional:

Refers to investors with non-institutional behavior including Qualified Saudi and GCC Individuals and Qualified Foreign Residents.

Weekly Report – Nomu-Parallel Market





		As of 07 October 2021			As of 14	October 20	021	Weekly Change				
Nationality	Investor Type	Holding Value (SAR)	Ownership		Holding Value	Ownership		Δ Holding Value	Δ Ownership (%)			
			Issued (%)	FreeFloat (%)	(SAR)	Issued (%)	FreeFloat (%)	(SAR)	Δlssued (%)	Δ FreeFloat (%)		
	Individuals	10,589,177,081	69.39%	63.74%	10,660,299,900	67.87%	61.94%	71,122,819	-1.52%	-1.80%		
Saudi	Corporates	4,451,578,000	29.17%	33.93%	4,818,799,096	30.68%	35.68%	367,221,096	1.51%	1.75%		
	Institution	108,745,507	0.71%	0.83%	112,906,317	0.72%	0.84%	4,160,810	0.01%	0.01%		
	Total Saudi Investors	15,149,500,588	99.28%	98.50%	15,592,005,313	99.27%	98.46%	442,504,725	0.00%	-0.04%		
	Individuals	5,522,352	0.04%	0.07%	5,500,474	0.04%	0.07%	-21,877	0.00%	0.00%		
GCC	Institutions	19,247,903	0.13%	0.26%	22,073,405	0.14%	0.30%	2,825,502	0.01%	0.04%		
	Total GCC Investors	24,770,254	0.16%	0.34%	27,573,879	0.18%	0.37%	2,803,625	0.01%	0.04%		
	SWAP Holders	17,732,771	0.12%	0.24%	18,164,598	0.12%	0.25%	431,826	0.00%	0.00%		
	Foreign Residents	13,045,059	0.09%	0.18%	13,766,903	0.09%	0.19%	721,844	0.00%	0.01%		
Foreign	QFIs	54,843,327	0.36%	0.74%	54,469,307	0.35%	0.74%	-374,020	-0.01%	-0.01%		
	Total Foreign Investors	85,621,158	0.56%	1.16%	86,400,808	0.55%	1.17%	779,650	-0.01%	0.00%		
rand T	otal	15,259,892,000	100.00%	100.00%	15,705,980,000	100.00%	100.00%	446,088,000				

Nomu-Parallel Market Ownership Breakdown - By Investor Classification											
Investor Classification	As of 07 (21	As of 14 October 2021				Weekly Change				
	Holding Value (SAR)	Ownership (%)		Holding Value	Ownership (%)			Δ Holding Value	Ownership		
		Issued (%)	FreeFloat (%)	(SAR)	Issued (%)	FreeFloat (%)		(SAR)	Δ Issued (%)	Δ FreeFloat (%)	
Institutional	4,652,147,508	30.49%	36.00%	5,026,412,723	32.00%	37.80%		374,265,215	1.52%	1.79%	
Non-Institutional	10,607,744,492	69.51%	64.00%	10,679,567,277	68.00%	62.20%		71,822,785	-1.52%	-1.79%	
Grand Total	15,259,892,000	100.00%	100.00%	15,705,980,000	100.00%	100.00%		446,088,000			

Institutional:

Refers to investors with institutional behavior including Saudi Corporates and Institutions (GREs & Mutual Funds), GCC Institutions (GREs, Corporate & Mutual Funds), SWAP Holders, and Qualified Foreign Investors (QFI).

Non Institutional:

Refers to investors with non-institutional behavior including Qualified Saudi and GCC Individuals and Qualified Foreign Residents.





