BLOM MSCI SAUDI ARABIA SELECT MIN VOL FUND

Quarterly disclosure December 2023



Asset Class Shariah Equities Geographical Focus Saudi Arabia End of Q4 NAV and Change in NAV (compared to the previous quarter)

Fund Size SAR 14,593,165.26 Domicile Saudi Arabia SAR 192.18 4.59% Benchmark 4.97%

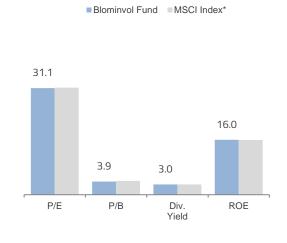
INVESTMENT OVERVIEW

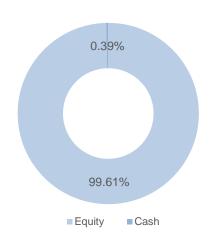
The fund's objective is to track and replicate the performance of MSCI Saudi Arabia Domestic IMI Islamic Custom Minimum Volatility Index. This is known as Strategic Beta or Smart Beta. It is adopted by the industry to label passively managed mutual funds that aim to replicate the performance of indices that were developed and weighted according to certain drivers of return; otherwise known as factors.


CUMULATIVE PERFORMANCE Total Return figures net of all fees (28/12/2023)

YTD Per	YTD Performance		1-Year Performance		3-Year Performance		5-Year Performance		Since Inception	
Fund	Tracked index	Fund	Tracked index	Fund	Tracked index	Fund	Tracked index	Fund	Tracked index	
8.81%	10.59%	8.81%	10.59%	44.08%	50.96%	77.13%	90.93%	91.76%	108.99%	
				Ann.+12.0%	Ann. +14.9%	Ann +12.1%	Ann +13.8%	Ann +10.62%	Ann +12.11%	
Alpha	Alpha -1.77 %		Alpha -1.77 %		Alpha -6.88 %		Alpha -13.80 %		Alpha -17.2 %	

PORTFOLIO CHARACTARISTICS ASSET ALLOCATION KEY FACTS







*MSCI SA Domestic IMI Islamic Custom Minimum Volatility Index

TOP HOLDINGS as at 28/09/2023 FUND vs BM			TOP INDUSTRY EXPOSURE as of 28/12/2023 FUND	vs BM
Saudi Arabian Oil Co.	10.95%	11.05%	Banks	26.23%
Al Rajhi Bank	9.33%	9.41%	Materials	19.15%
linma Bank	9.08%	9.15%	Energy	9.38%
audi Basic Industries Corp	8.16%	8.24%	Telecommunication Services	7.53%
Almarai Co	7.94%	8.01%	Insurance	7.47%
audi Electricity Co	6.47%	6.51%	Food, Beverage & Tobacco	6.75%
ank AlBilad	5.36%	5.41%	Utilities	6.17%
Bupa Arabia for Cooperative Insurance Co	4.70%	4.75%	Health Care Equipment & Services	5.97%
Bank AlJazira	3.57%	3.60%	Consumer Discretionary Distribution & Retail	4.09%
Yanbu National Petrochemical Co	3.21%	3.24%	Financial Services	3.90%

This document is for information purposes only and does not constitute or form part of an offer or solicitation of any offer or a recommendation to invest in BLOM Saudi Arabia Fund (the "Fund") in any jurisdiction to any person. The information may be subject to verification or amendment and has been supplied for "information purposes" only and in no way may be read as a statement of fact. Past performance is not necessarily indicative for future results. Information contained herein are and shall remain the property of BLOMINVEST SAUDI ARABIA

PERFORMANCE AND RISKS

Risks Standards	3 Months	YTD	One year	3 years	5 years
Standard deviation	18.17%	15.31%	15.31%	16.83%	17.87%
Sharp indicator	(0.09)	0.19	0.19	0.57	0.52
Tracking Error	0.18%	0.22%	0.22%	0.24%	0.24%
Beta	0.99	1.00	1.00	0.99	0.99
Jensen's Alpha	-0.39%	-1.75%	-1.75%	-1.70%	-1.60%
Information Ratio	(2.13)	(7.92)	(7.92)	(9.93)	(12.02)

Pct. Of total fees as at end Q4 2023

Percentage of borrowing

Not Applicable

PCL. Of total fees as at ellu Q4 2023				
Fund Expenses				
Amount	40,617.19			
Pct. of avg. NAV	0.30%			
Fund Manager Investment end Q4 2023				
Fund Manager's investment				
Amount	14,522,918.48			
Pct. of. NAV	99.52%			
Dealing expenses as at end Q4 2023				
Dealing expenses				
Amount	4,841.87 0.04%			
Pct. of avg. NAV	0.04%			
Profits distributed as at Q4 2023				
The fund does not distribute profit but instead re-				
invests them into the fund				

PERFORMANCE VS BENCHMARK Total Return figures net of all fees- Compared to MSCI Index



