Alinma Emerging Markets Equity Fund

Approved by Alinma Sharia Board

1st Quarter 2025

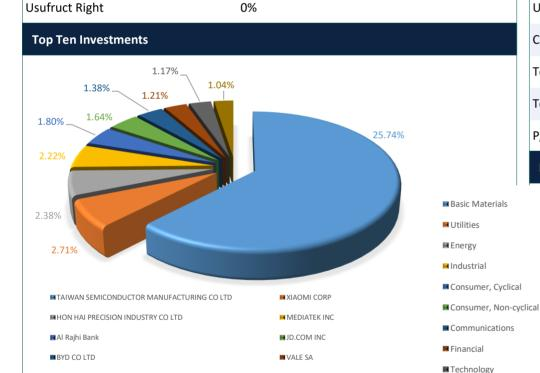
الإنصاء الماليــة alinma capital

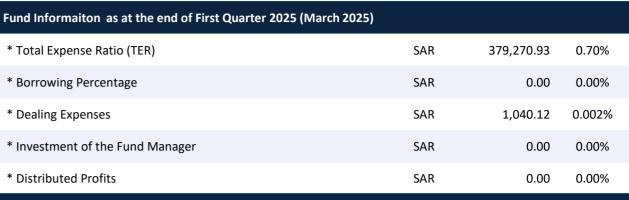
C. R. No. 1010269764 | CMA License No. 09134 - 37

Objective of the Fund

The fund is an open-ended index fund that seeks to attain long term capital growth through its investments in Shariah compliant emerging market stocks. The primary objective of the fund is to mirror the performance of the benchmark through a passive investment strategy.

Fund Information	
Fund Start Date	15 October 2023
Unit Price upon Offering	10.00
Size of the Fund	54,737,865.36
Type of Fund	Open-ended Fund
Currency of the Fund	Saudi Riyal
Level of Risk	High
Benchmark	FTSE Alinma Emerging Islamic Customised Index
Number of Distributions	Not Applicable
Percentage of Fees for the management of the invested funds	1.75% per annum
Investment Advisor & Fund sub- manager	Not Applicable
Number of days of the weighted average	Not Applicable
Full Ownership	100%
Haufrust Dight	00/

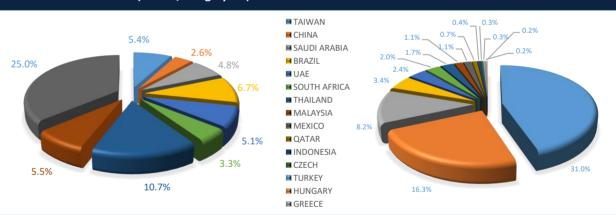




Performance & Risk						
Performance	3M	YTD	1Y	3Y	5Y	
Fund Performance	0.87%	0.87%	10.26%	N/A	N/A	
Benchmark Performance	0.87%	0.87%	10.84%	N/A	N/A	
Performance Difference	0.00%	0.00%	-0.58%	N/A	N/A	
Risk	3M	YTD	1Y	3Y	5Y	
Standard Deviation	10.27%	10.27%	11.73%	N/A	N/A	
Sharpe	-0.04	-0.04	0.32	N/A	N/A	
Tracking Error	7.11%	7.11%	9.41%	N/A	N/A	
Beta	0.68	0.68	0.65	N/A	N/A	
Alpha	0.85%	0.85%	2.30%	N/A	N/A	
Information Index	-0.03	-0.03	-0.06	N/A	N/A	

Price Information as at the end of First Quarter 2025 (March 2025) Unit Price - at the end of Quarter 11.61 Change in Unit Price 0.87% Total Units of the Fund 4,651,581.05 Total Net Assets 53,992,148.59 P/E Ratio Not Applicable

Fund's Asset Distribution (Sector/Geographic)



Fund Pe	erformanc	e since be	ginning															
14		—— Fl	JND	—— вм														
13																		_
12												1					_	_
11											$\dot{-}$						•	
10											<u> </u>							
9 -	.	V _{0,1}	O _C C.		% ,	<i>1</i> ₂ .	4	4.	46.	- Lulizza	A.	- Se.	Q _a	<i>V</i> ₀	Q ₀		· Feb 25	1 2.
,	^X Z3	~ ~ ~ ~ ~ ~ ~ ~ ~ ~ ~ ~ ~ ~ ~ ~ ~ ~ ~	, c, c, s	Jan 24	reby 24	Nariza	No. 74	Nax 28	Tun 24	, 5g	AUR ZA	SER JA	Oct. 78	Nonza	Oec 24	An Zs	of.	Marits

Disclaimer

This material is produced by Alinma Capital, a firm authorized and regulated by the Capital Market Authority of Kingdom of Saudi Arabia. Past performance is not a guide to future returns. All the information contained in this document is believed to be reliable but may be inaccurate or incomplete. A full explanation of the characteristics of the investment is given in the prospectus. Any opinions stated are honestly held but are not guaranteed. They may be subject to change and should not be interpreted as investment adviceThe information provided should not be considered as a recommendation or solicitation to purchase, sell or hold these securities. It should also not be assumed that any investment in these securities was or will be, profitable. Alinma Capital accepts no liability for any loss arising from the use of this document or its contents or otherwise arising in connection therewith. Alinma Capital shall have no responsibility or liability whatsoever in respect of any inaccuracy in or omission from this or any other document prepared by Alinma Capital for, or sent by Alinma Capital to any person and any such person shall be responsible for conducting his own investigation and analysis of the information contained or referred to in this document and of evaluating the merits and risks involved in the securities forming the subject matter of this or other such document.

Head Office

P. O. Box 55560 Riyadh 11544 KSA Tel +966 (11) 218 5999 Fax +966 (11) 218 5970 email info@alinmacapital.com Website www.alinmacapital.com