## Alinma Multi-Assets Balanced Fund

**Approved by Alinma Sharia Board** 

# الإنماء للاستثمار alinma investment

SAR

SAR

C. R. No. 1010269764 | CMA License No. 09134 - 37

34,157.18

852.46

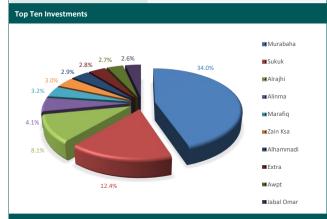
0.00%

0.01%

# 2nd Quarter 2023

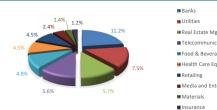
Objective of the runa			
fund seeks to balance between equity and fixed income asset classes by investing at			
most 50% of Fund's assets into local equity market. Fund adopts a variety of			
investment strategies, which aims to achieve optimal distribution of assets types to			
neutralize impact on return. The Fund invests in the following asset class: Equity,			
Murabaha, Structured Products, Sukuk and Funds.			

Fund Information						
Fund Start Date	04 May 2013					
Unit Price upon Offering	10.00					
Size of the Fund	14,463,499.92					
Type of Fund	Open-ended Fund					
Currency of the Fund	Saudi Riyal					
Level of Risk	Medium to High					
Benchmark	50% equity and 50% saibor 6 months					
Number of Distributions	Not Applicable					
Percentage of Fees for the management of the invested funds	1.5% per annum					
Investment Advisor & Fund sub- manager	Not Applicable					
Number of days of the weighted average	Not Applicable					
Full Ownership	100%					
Usufrust Right	0%					



* Investment of the Fund I	Manager			SAR	0.00	0.00%
* Distributed Profits				SAR	0.00	0.00%
Revenue						
	3M	YTD	1Y	3Y	5Y	
Fund Performance	6.66%	9.25%	7.45%	55.83%	47.37%	
Benchmark Performance	4.85%	7.22%	4.75%	31.75%	28.41%	
Performance Difference	1.81%	2.04%	2.70%	24.08%	18.96%	
Performance & Risk						
Standard Deviation	4.68%	4.87%	6.22%	6.22%	6.84%	
Sharpe	2.93	1.75	0.27	1.40	0.58	
Tracking Error	3.10%	2.69%	2.57%	2.79%	2.53%	
Beta	0.90	0.94	1.01	0.99	0.94	
Alpha	5.91%	3.20%	1.75%	3.98%	2.13%	
Information Index	1.51	0.98	0.70	1.40	0.75	

Price Information as at the end of Second Quarter 2023 (June 2023)					
Unit Price - at the end of Quarter	19.07				
Change in Unit Price	6.66%				
Total Units of the Fund	748,508.95				
Total Net Assets	14,271,007.90				
P/E Ratio	Not Applicable				



Fund's Asset Distribution (Sector/Geographic)

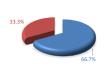
Fund Informaiton as at the end of Second Quarter 2023 (June 2023)

\* Total Expense Ratio (TER)

\* Borrowing Percentage

\* Dealing Expenses





### **Fund Performance since beginning**



This material is produced by Alinma Investment Company, a firm authorized and regulated by the Capital Market Authority of Kingdom of Saudi Arabia. Past performance is not a guide to future returns. All the information contained in this document is believed to be reliable but may be inaccurate or incomplete. A full explanation of the characteristics of the investment is given in the prospectus. Any opinions stated are honestly held but are not guaranteed. The outlook expressed in this fact sheet represents the views of the fund manager at the time of preparation and are not necessarily those of the Alinma Investment as a whole. They may be subject to change and should not be interpreted as expressed in this act. The documents in seant for financial promotion and one or the mental promotion and all out of the presentation of the prese P. O. Box 55560

Riyadh 11544 KSA Tel +966 (11) 218 5999 Fax +966 (11) 218 5970 email info@alinmainvest.com

Website www.alinmainvestment.com