Alinma Saudi Riyal Liquidity Fund

Approved by Alinma Sharia Board

الإنماء للاستثمار alinma investment

SAR

1st Quarter 2022

C. R. No. 1010269764 | CMA License No. 09134 - 37

5,430,869.12

8,416.53

0.07%

0.0001%

Ob	jectiv	e of t	he Fu	nd

Size of the Fund

Level of Risk

Fund seeks to protect capital while achieving rewarding return through low risk investments like investing in commodities and metals Murabaha excluding gold and silver, investing in Sukuk and similar Sharia'h approved funds.

Fund Information	
Fund Start Date	01 January 2011
Unit Price upon Offering	10.00

Low

7,729,850,085.52

Type of Fund	Open-ended Money Market
Currency of the Fund	Saudi Riyal

Benchmark	SAIBID 1 Month

Number of Distributions	Not Applicable

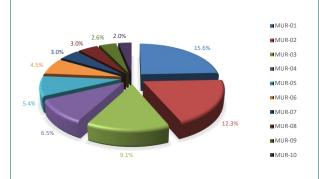
management of the invested funds	20% profit sharing
Investment Advisor & Fund sub-	Not Applicable
manager	Not Applicable

Number of days of the weighted	Not Applicable
average	Not Applicable

Full Ownership 100%

Top Ten Investments

Usufruct Right



Manager			SAR	32,497,895.94	0.39%
			SAR	0.00	0.00%
0.34%	0.34%	1.24%	5.49%	10.81%	
0.20%	0.20%	0.62%	3.31%	7.71%	
0.14%	0.14%	0.63%	2.17%	3.10%	
0.05%	0.05%	0.05%	0.10%	0.16%	
7.62	7.62	8.13	4.99	2.63	
0.05%	0.05%	0.05%	0.09%	0.16%	
0.17	0.17	0.60	0.90	0.77	
	3M 0.34% 0.20% 0.14% 3M 0.05% 7.62 0.05%	3M YTD 0.34% 0.34% 0.20% 0.20% 0.14% 0.14% 3M YTD 0.05% 0.05% 7.62 7.62 0.05% 0.05%	3M YTD 1Y 0.34% 0.34% 1.24% 0.20% 0.20% 0.62% 0.14% 0.14% 0.63% 3M YTD 1Y 0.05% 0.05% 0.05% 7.62 7.62 8.13 0.05% 0.05% 0.05%	SAR 3M YTD 1Y 3Y 0.34% 0.34% 1.24% 5.49% 0.20% 0.20% 0.62% 3.31% 0.14% 0.14% 0.63% 2.17% 3M YTD 1Y 3Y 0.05% 0.05% 0.05% 0.10% 7.62 7.62 8.13 4.99 0.05% 0.05% 0.05% 0.09%	3M YTD 1Y 3Y 5Y 0.34% 0.34% 1.24% 5.49% 10.81% 0.20% 0.20% 0.62% 3.31% 7.71% 0.14% 0.14% 0.63% 2.17% 3.10% 3M YTD 1Y 3Y 5Y 0.05% 0.05% 0.10% 0.16% 7.62 7.62 8.13 4.99 2.63 0.05% 0.05% 0.09% 0.16%

Fund Informaiton as at the end of First Quarter 2022 (March 2022)

0.86%

7.66

* Total Expense Ratio (TER)

* Borrowing Percentage

* Dealing Expenses

Price information as at the end of First Quarter 2022 (in	warch 2022)	
Unit Price - at the end of Quarter	11.7423	
Change in Unit Price	0.34%	
Dual Unit Price	11.7378	
Total Units of the Fund	638,385,767.93	
Total Net Assets	7,496,118,649.88	

0.60%

8.23

Not Applicable

0.56%

5.18

0.60%

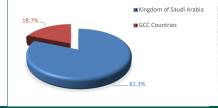
2.39

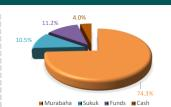
0.86%

7.66

Fund's Asset Distribution (Sector/Geographic)

Information Index





I ullu F e	errormance since beginning	
121		
118 -		
115 -		
112 -		—— Fund
109 -		
106 -		Benchmark
103 -		
100	<u></u>	
2		

P/E Ratio

Disclaime

This material is produced by Alinma Investment Company, a firm authorized and regulated by the Capital Market Authority of Kingdom of Saudi Arabia. Past performance is not a guide to future returns. All the information contained in this document is believed to be reliable but may be inaccurate or incomplete. A full explanation of the characteristics of the investment is given in the prospectus. Any opinions stated are honestly held but are not guaranteed. The outlook expressed in this fast sheet represents the views of the fund manager at the time of preparation and are not necessarian investment as a whole. They may be subject to Anape and should not be interpreted as investment advice. The document is meant for financial promotion and does not provide you with all the facts you need to make an informed decision about investing and hence is not intended to constitute investment advice. The information provided should not be considered as a recommendation or solicitation to purchase, egil or hold these senties. It should also not be assumed that any investment in these securities was or will be profitable. All managers are commendation or solicitation to purchase, egil or hold these services. It should also not be assumed that any investment in these securities was or will be profitable. All managers are commendative to any person of the provided should not not all the provided should not not all the provided should not not be assumed that any investment in these securities was or will be profitable. All managers are commendative to any person of the provided should not not all the provided should not not all the provided should not not be assumed that any investment in the securities was or will be provided should not not all the provided should not not be assumed that any investment in these securities was or will be provided should not not all the provided should not not not not not

Head Office

P. O. Box 55560 Riyadh 11544 KSA Tel +966 (11) 218 5999 Fax +966 (11) 218 5970

email info@alinmainvest.com
Website www.alinmainvestment.com