# Alinma Multi-Assets Balanced Fund

**Approved by Alinma Sharia Board** 

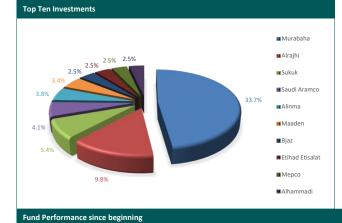
# الإنماء للاستثمار alinma investment

C. R. No. 1010269764 | CMA License No. 09134 - 37

# 4th Quarter 2021

Objective of the Fund
Fund seeks to balance between equity and fixed income asset classes by investing at most 50% of Fund's assets into local equity market. Fund adopts a variety of
investment strategies, which aims to achieve optimal distribution of assets types to
neutralize impact on return. The Fund invests in the following asset class: Equity,
Murabaha, Structured Products, Sukuk and Funds.

Fund Information	
Fund Start Date	04 May 2013
Unit Price upon Offering	10.00
Size of the Fund	18,636,094.16
Type of Fund	Open-ended Fund
Currency of the Fund	Saudi Riyal
Level of Risk	Medium to High
Benchmark	50% equity and 50% saibor 6 months
Number of Distributions	Not Applicable
Percentage of Fees for the management of the invested funds	1.5% per annum
Investment Advisor & Fund sub- manager	Not Applicable
Number of days of the weighted average	Not Applicable
Full Ownership	100%
Usufruct Right	0%

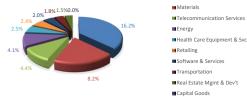


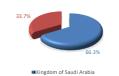
Fund Informaiton as at the end of Fourth Quarter 2021 (December 2021)						
* Total Expense Ratio (TER)				SAR	98,298.71	0.53%
* Borrowing Percentage				SAR	0.00	0.00%
* Dealing Expenses				SAR	6,497.83	0.03%
* Investment of the Fund Manager				SAR	0.00	0.00%
* Distributed Profits				SAR	0.00	0.00%
Revenue						
Fund Performance	1.06%	19.02%	19.02%	29.81%	34.96%	
Benchmark Performance	-1.25%	13.50%	13.50%	26.23%	30.77%	
Performance Difference	2.31%	5.52%	5.52%	3.59%	4.19%	

Fund Performance	1.06%	19.02%	19.02%	29.81%	34.96%	
Benchmark Performance	-1.25%	13.50%	13.50%	26.23%	30.77%	
Performance Difference	2.31%	5.52%	5.52%	3.59%	4.19%	
Performance & Risk						
Standard Deviation	6.74%	5.06%	5.06%	6.48%	6.15%	
Sharpe	0.15	2.24	2.24	0.79	0.49	
Tracking Error	3.07%	2.22%	2.22%	2.09%	2.09%	
Beta	0.95	0.97	0.97	0.89	0.91	
Alpha	5.37%	3.41%	3.41%	1.17%	0.73%	
Information Index	1.92	1.43	1.43	0.27	0.18	

Price Information as at the end of Fourth Quarter 2021 (December 2021)					
Unit Price - at the end of Quarter	16.19				
Change in Unit Price	1.06%				
Total Units of the Fund	1,144,876.84				
Total Net Assets	18,532,580.45				
P/E Ratio	Not Applicable				

## Fund's Asset Distribution (Sector/Geographic)





Kingdom of Bahrain

- Benchmark

— Fund

### Disclaime

160

120 100

This material is produced by Alinma Investment Company, a firm authorized and regulated by the Capital Market Authority of Kingdom of Saudi Arabia. Past performance is not a guide to future returns. All the information contained in this document is believed to be reliable but may be inaccurated or incomplete. A full explanation of the characteristics of the investment is given in the prospectus. Any opinions stated are honestly held but are not guaranteed. The outlook expressed in this fact sheet represents the views of the fund manager at the time of preparation and are not necessarily those of the Alinman Investment as a whole. They may be subject to change and should not be interpreted as investment advice. The document is meant for financial promotion and does not provide you with all the facts you need to make an informed decision about investing and hence is not intended to constitute investment advice. The information provided should not be considered as a recommendation to purchase, sell or hold these, sell or hold these, sell or hold these sell or hold the sell of the sell of the sell of t

### Head Office

P. O. Box 55560 Riyadh 11544 KSA Tel +966 (11) 218 5999

Fax +966 (11) 218 5970

email info@alinmainvest.com

Website www.alinmainvestment.com