Saudi Opportunities Fund

Saudi Opportunities Fund

An open-ended investment fund

The Fund's Objective

Saudi Opportunity Fund aims to achieve long term capital growth through investing mainly in listed companies on the Saudi stock market that are shariah compliant and especially in the companies that are members of the S&P Saudi Equities Shariah Index .

Fund Information

Fund Launch Date: May 31, 2015

Issue Price: 10

Fund Size: 80,086,891.05 Type of Fund: Open-ended Fund Base Currency: Saudi Riyal

Level of Risk: High

Benchmark: S&P Saudi Equities Shariah Index **Valuation Days:** Daily (Sunday to Thursday)

Management Fees: 1.75%

Ownership Investments Details

Full Ownership: 100% Usufruct Right: 0%

Price Information (3rd Quarter 2023)

Price per unit: 16.4101
Change in Unit Price: -3.73%
Total Units: 4,850,686.99
Net Asset: 79,600,211.67

Contacts

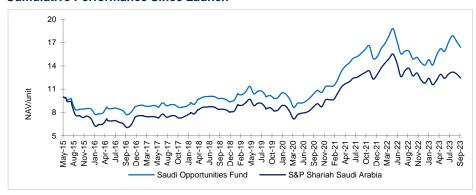
Asset Management

Phone: 966-11-2199300

Email: AssetManagement@audicapital.com

Website: www.audicapital.com

Cumulative Performance Since Launch

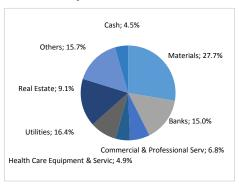


| Revenue | 3M | YTD | 1 Y | 3Y | 5Y | Since Inception |
|--------------------------|-------|-------|------------|-------|-------|--------------------|
| Saudi Opportunities Fund | -3.73 | 16.37 | 10.11 | 51.47 | 67.36 | 64.10 |
| S&P Shariah Saudi Arabia | -3.78 | 5.71 | -2.05 | 36.44 | 47.93 | 24.56 |
| Active Performance | 0.05 | 10.66 | 12.16 | 15.03 | 19.43 | 39.54 |

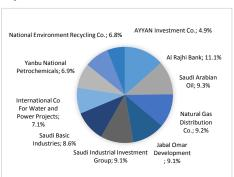
| Performance & Risk | 3M | YTD | 1Y | 3Y | 5Y |
|--------------------|--------|--------|--------|--------|--------|
| Standard Deviation | 13.07% | 12.16% | 12.89% | 13.45% | 14.83% |
| Sharpe Ratio | -1.49 | 1.44 | 0.51 | 0.97 | 0.64 |
| Tracking Error | 9.32% | 7.92% | 7.52% | 6.42% | 6.10% |
| Beta | 0.97 | 0.83 | 0.82 | 0.81 | 0.83 |
| Alpha | 0.71% | 1.10% | 1.01% | 0.36% | 0.25% |
| Information Index | 0.04 | 1.76 | 1.83 | 0.53 | 0.36 |

| Fund information (3rd Quarter 2023) | Value | % |
|-------------------------------------|------------|-------|
| Total Expense Ratio (TER) | 530,983.09 | 0.63% |
| Borrowing Percentage | - | 0.00% |
| Dealing Expenses | 6,862.50 | 0.01% |
| Investment of the Fund Manager | - | 0.00% |
| Distributed Profits | - | 0.00% |

Allocation By Sector



Top 10 Investment



Audi Capital - KSA

Centria Building • Prince Mohammad bin Abdulaziz Road (Tahlia) • P.O.Box 250744 • Riyadh 11391 • Saudi Arabia Phone: +966 1 2199300 • Fax: +966 1 4627942 • Email: contactus@audicapital.com • www.audicapital.com

All the information contained in this document is believed to be reliable but may be inaccurate or incomplete. Past performance is not a guide to future returns. A full explanation of the characteristics of the investment is given in the prospectus. Any opinions stated are honestly held but are not guaranteed. The document is meant for financial promotion and does not provide you with all the facts you need to make an informed decision about investing and hence is not intended to constitute investment advice. The information provided should not be considered as a recommendation or solicitation to purchase, sell or hold these securities. Audi Capital shall have no responsibility or liability whatsoever in respect of any inaccuracy in or omission from this or any other document prepared by Audi Capital for, or sent by Audi Capital to any person and any such person shall be responsible for conducting his own investigation and analysis of the information contained or referred to in this document and of evaluating the merits and risks involved in the securities forming the subject matter of this or other such document.



Regulated by CMA - License no. 06017-37