SNB Capital Saudi Riyal Trade Fund

Fact Sheet | Ending March 31, 2022



SNBCapital

not annualized if less than one year

FUND OBJECTIVES

FUND FACTS

Unit Price Upon Offering

Number of Distributions

Start Date

Fund Assets

Fund Type

Currency

Risk Level

Benchmark

Sub Manager

Specialized Open-ended public Sharia-compliant Investment Fund, aimed at capital preservation and appreciation, and the provision of liquidity on the Investor's request.

Apr-1995

Open Ended

Saudi Riyal

Low Risk

SAR 20246.63 Million

Daily Average of 1 mth

SAR Interbank rate (SAIBID)

1

Percentage of Fees for the Management Funds Invested in

N/A

275.89

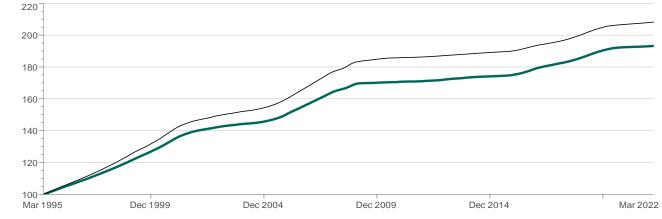
PERFORMANCE

Short Term		1 Month	3 Months	6 Months	9 Months
Fund		0.05%	0.13%	0.22%	0.29%
Benchmark		0.09%	0.20%	0.33%	0.46%
Variance		-0.04%	-0.07%	-0.11%	-0.17%
Calendar Returns	YTD	2021	2020	2019	Since Inception
Fund	0.13%	0.29%	1.08%	2.57%	2.47%
Benchmark	0.20%	0.52%	0.90%	2.44%	2.75%
Variance	-0.07%	-0.23%	0.18%	0.13%	-0.28%
Annualized Return			1 Year	3 Years	5 Years
Fund			0.35%	1.13%	1.45%
Benchmark			0.59%	1.13%	1.43%
Variance			-0.24%	0.00%	0.02%

Manager Performance

April 1995 - March 2022 (Single Computation)





MULTIPLE STATISTICS

Weighted Average Maturity

Price at The End of The Quarter	1.93		
Change in Unit Price Compared to Last Quarter	0.00		
Dual Unit Price	N/A		
Total Units	10,477,609,360.02		
Total Net Assets	SAR 20246.2 Million		
P/E Ratio	N/A		
Total Expense Ratio	0.69%		
Borrowing Ratio	0.00%		
Dealing Expenses	0		
Fund Manager	373,796,160.70		
Investments in the Fund	1.85%		
Profit Distribution Ratio	N/A		
Profit Distribution Amount	N/A		
Fund Owner Ship	100%		
Usufruct Right	0.00		

STATISTICAL ANALYSIS

Versus Benchmark	3 Months	1 Year	3 Years	5 Years
Alpha	0.07%	-0.02%	-0.16%	-0.04%
Beta	0.31	0.64	1.14	1.04
Information Ratio	-2.5	-9.45	0.02	0.2
Tracking Error	0.03%	0.03%	0.09%	0.08%
Standard Deviation	0.01%	0.04%	0.27%	0.25%

INFORMATION Sharpe Ratio 0.23

3.15 0.94

www.ncbc.com

alahlitadawul@alahlicapital.com

92 0000 232

Top 10*

Disclaimers:

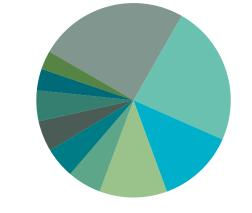
1. In preparing the information contained herein, SNB Capital has: (i) used information obtained from 3rd party service providers and public sources; (ii) assumed and relied upon, without independent verification, the accuracy and completeness of the information supplied or otherwise made available to it for the purposes of this making document; (iii) assumed that any financial projections and other financial data relating to this document has been reasonably and properly prepared on the basis of reflecting the best currently available estimates and judgments of the future financial performance of the securities contained herein as at the date of this presentation; (iv) not conducted any independent valuation or appraisal of the assets or liabilities of the securities contained herein; and (v) not been provided with any such valuation or appraisal. Neither NCB Capital, its affiliates nor any of their respective directors, officers, employees or agents ("NCB Group") give any representation or warranty, express or implied, as to: (i) the achievement or reasonableness of future projections, management targets, estimates, prospects or returns contained in this documentation, if any; or (ii) the accuracy or completeness of any information contained in this documentation, any oral information provided in connection therewith or any data that either generates. Furthermore, and without prejudice to liability for fraud, no member of NCB Group accepts or will accept any liability, responsibility or obligation (whether in contract, tort or otherwise) in relation to these matters.

2. SNB Capital Company, is a Saudi closed Joint Stock Company I Paid-up Capital SAR 1,000,000,000 I VAT Number [300003878300003] I C.R. 1010231474 I Under the supervision and control of the Capital Market Authority under license number (37-06046) I SNB Building, Tower B

King Saud Road | P.O. BOX 22216 | Riyadh 11495 | Kingdom of Saudi Arabia.

Past performance is not necessarily a guide to future performance. The value of the investment in the fund is variable and may increase or decrease. The security may be subject to sudden and large falls in value which could cause a loss equal to the amount invested; and the investor's loss may not be limited to the amount originally invested or deposited, but may have to pay more. Income from the security may fluctuate; and part of the capital invested may be used to pay that income. The prices, values or income may fall. Investors may receive less than what he/she invested. It may be difficult for the investor to sell or realise the security; and to obtain reliable information about its value or the extent of the risks to which it is exposed. Changes in currency rates may have an adverse effect on the value, price or income of the security. Service and performance fees/charges apply. This product may not be suitable for all recipients of this report. In case of any doubts, you should seek advice from your investment advisor. NCB Capital may have a position or holding in the securities concerned or in related securities and/or may have provided within the previous 12 months signification advice or security business services to the issuer of the securities concerned or of a related security. More information about the fund is available in the Terms and Conditions applicable to that fund and should be read carefully before investing. While reading the fund's Terms and Conditions, please refer to the principal risks of investing in the Fund. You can obtain a copy of the Terms and Conditions by visiting www.ncbc.com. A copy of the fund's Financial Statement once issued can be obtained upon request made to the fund manager or by visiting www.tadawul.com.sa *The top 10 holdings and the allocations are shown as of the begening of the quarter.

** The management fee is subject to discounts based on the fund manager's discretion. For more information about the management fee, please refer to the fund's financial statement.



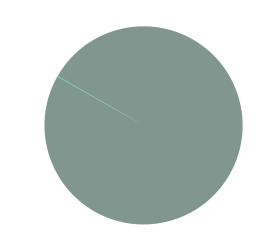
MUR1 24.92% MUR2 23.37% MUR3 12.80% MUR4 11.26%

0.49

MUR5 5.63% MUR6 5.12% MUR7 5.12% MUR8 5.11%

■ MUR9 3.59% ■ MUR10 3.10%

Asset Class Allocation*



■ MURABAHAT 100.17% CASH -.17%

Note: Last valuation date of the Fund may be different from the date of this report.