AlAhli Multi-Asset Moderate Fund

Fact Sheet | Ending September 30, 2021





FUND OBJECTIVES

Achieve a balance between capital growth and capital preservation over the medium to long term, by investing in a diversified portfolio of asset classes

FUND FACTS

Start Date	Oct-2003	
Unit Price Upon Offering	1	
Fund Assets	183,569,940.97	
Fund Type	Open Ended	
Currency	US Dollar	
Risk Level	Medium Risk	
Benchmark	50% MSCI ACWI Islamic M-Sr	
	& 50% 1mth SAIBOR	
Number of Distributions		

Percentage of Fees for the Management Funds Invested in

Sub Manager	N/A
Weighted Average Maturity	N/A

MULTIPLE STATISTICS

Price at The End of The Quarter	2.06		
Change in Unit Price Compared to Last Quarter	0.00		
Dual Unit Price	N/A		
Total Units	89,161,138.24		
Total Net Assets	183,558,710.13		
P/E Ratio	N/A		
Total Expense Ratio	1.41%		
Borrowing Ratio	0.00%		
Dealing Expenses	0		
Fund Manager	N/A		
Investments in the Fund	N/A		
Profit Distribution Ratio	N/A		
Profit Distribution Amount	N/A		
Fund Owner Ship	100%		
Usufruct Right	0.00		

INFORMATION

www.ncbc.com	alahlitadawul@alahlicapital.com	92 0000 232
-		

Disclaimers:

1. In preparing the information contained herein, SNB Capital has: (i) used information obtained from 3rd party service $providers\ and\ public\ sources;\ (ii)\ assumed\ and\ relied\ upon,\ without\ independent\ verification,\ the\ accuracy\ and$ completeness of the information supplied or otherwise made available to it for the purposes of this making document; (iii) assumed that any financial projections and other financial data relating to this document has been reasonably and properly prepared on the basis of reflecting the best currently available estimates and judgments of the future financial performance of the securities contained herein as at the date of this presentation; (iv) not conducted any independent valuation or appraisal of the assets or liabilities of the securities contained herein; and (v) not been provided with any such valuation or appraisal. Neither NCB Capital, its affiliates nor any of their respective directors, officers, employees or $agents \ (\text{``NCB Group''}) \ give \ any \ representation \ or \ warranty, \ express \ or \ implied, \ as \ to: \ (i) \ the \ achievement \ or \ achievement \ achievement \ or \ achievement \ achievement \ or \ achieveme$ $reasonableness\ of\ future\ projections,\ management\ targets,\ estimates,\ prospects\ or\ returns\ contained\ in\ this$ documentation, if any; or (ii) the accuracy or completeness of any information contained in this documentation, any oral information provided in connection therewith or any data that either generates. Furthermore, and without prejudice to liability for fraud, no member of NCB Group accepts or will accept any liability, responsibility or obligation (whether in contract, tort or otherwise) in relation to these matters.

2. SNB Capital Company, is a Saudi closed Joint Stock Company I Paid-up Capital SAR 1,000,000,000 I VAT Number [300003878300003] I C.R. 1010231474 | Under the supervision and control of the Capital Market Authority under license number (37-06046) I SNB Building, Tower B

King Saud Road | P.O. BOX 22216 | Riyadh 11495 | Kingdom of Saudi Arabia.

Past performance is not necessarily a guide to future performance. The value of the investment in the fund is variable and may increase or decrease. The security may be subject to sudden and large falls in value which could cause a loss equal to the amount invested; and the investor's loss may not be limited to the amount originally invested or deposited, but may have to pay more. Income from the security may fluctuate; and part of the capital invested may be used to pay that income. The prices, values or income may fall. Investors may receive less than what he/she invested. It may be difficult for the investor to sell or realise the security; and to obtain reliable information about its value or the extent of the risks to which it is exposed. Changes in currency rates may have an adverse effect on the value, price or income of the security. Service and performance fees/charges apply. This product may not be suitable for all recipients of this report. In case of any doubts, you should seek advice from your investment advisor. NCB Capital may have a position or holding in the $securities\ concerned\ or\ in\ related\ securities\ and/or\ may\ have\ provided\ within\ the\ previous\ 12\ months\ signification\ advice$ or security business services to the issuer of the securities concerned or of a related security. More information about the fund is available in the Terms and Conditions applicable to that fund and should be read carefully before investing. While the following conditions applicable to the following conditions are followed by the following conditions applicable to the following conditions are followed by the followreading the fund's Terms and Conditions, please refer to the principal risks of investing in the Fund. You can obtain a copy of the Terms and Conditions by visiting www.ncbc.com. A copy of the fund's Financial Statement once issued can be obtained upon request made to the fund manager or by visiting www.tadawul.com.sa

 $\ensuremath{^{*}}$ The top 10 holdings and the allocations are shown as of the begening of the quarter. ** The management fee is subject to discounts based on the fund manager's discretion. For more information about the management fee, please refer to the fund's financial statement.

PERFORMANCE

not annualized if less than one year

Short Term	1 Month	3 Months	6 Months	9 Months
Fund	-2.12%	0.07%	4.82%	5.91%
Benchmark	-2.50%	-0.31%	3.99%	5.32%
Variance	0.38%	0.38%	0.83%	0.59%

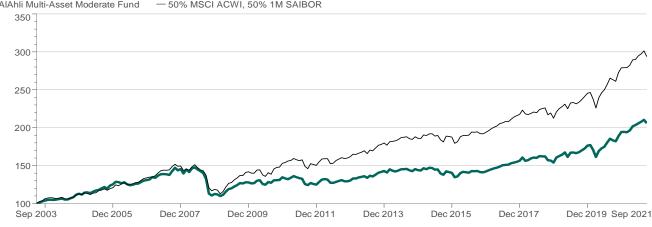
Calendar Returns	YTD	2020	2019	2018	Since Inception
Fund	5.91%	10.24%	14.49%	-1.54%	4.09%
Benchmark	5.32%	13.65%	15.47%	-2.31%	6.17%
Variance	0.59%	-3.41%	-0.98%	0.77%	-2.08%

Annualized Return	1 Year	3 Years	5 Years
Fund	12.33%	8.28%	7.57%
Benchmark	11.57%	9.14%	8.59%
Variance	0.76%	-0.86%	-1.02%

Manager Performance

October 2003 - September 2021 (Single Computation)

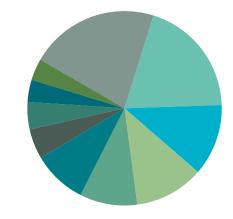
- AlAhli Multi-Asset Moderate Fund - 50% MSCI ACWI, 50% 1M SAIBOR



STATISTICAL ANALYSIS

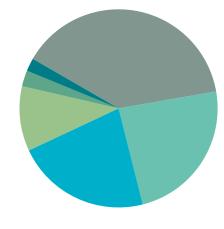
Versus Benchmark	3 Months	1 Year	3 Years	5 Years
Alpha	0.34%	1.69%	-0.29%	-0.45%
Beta	0.89	0.91	0.94	0.94
Information Ratio	0.89	0.55	-0.44	-0.57
Tracking Error	0.43%	1.37%	1.93%	1.81%
Standard Deviation	3.24%	5.67%	8.05%	6.59%
Sharpe Ratio	0.01	2.14	0.87	0.94

Breakdown of Top 10 Holdings*



- AlAhli North America Index Fund 16.52%
- ■iSHares MSCI USA ISLAMIC 15.10%
- Alahli Diversified US Dollar Fund 9.15%
- AlAhli Europe Index Fund 8.86%
- Alahli Multi- Asset Income Plus Fund 7.36% ■ Alahli Emerging Markets Index Fund 6.91%
- AlAhli Asia Pacific Index Fund 3.87%
- ■iSHares MSCI World islamic ETF 3.49%
- SOURCE PHYSICAL GOLD P-ETC 2.85%
- Alahli Global Real Estate Income Fund 2.75%

Asset Class Allocation*



- EQUITY FUND OF FUNDS 38.92%
- ■OTHER INVESTMENTS 23.82%
- ■MURABAHA AND TIME DEPOSITS 21.95%
- ■BONDS SUKUK AND FRN 10.60%
- CASH 2.60%
- REAL ESTATE INVESTMENT TRUST 2.12%