#### Osool & Bakheet IPO Fund

Fact Sheet | Ending of Third Quarter 2021

## Fund Objectives

The Fund is primarily designed to maximize capital grow th through achieving positive returns, benchmarked by Osool & Bakheet Saudi PO hodex (calculated by S&P). The Fund mainly invests in initial public offerings of shares of Saudi joint companies during the first five years of trading or the last 20 listed companies. In addition, the fund manager is allowed to invest maximum 50% of the fund's net assets value in small and medium cap companies' stocks and maximum of 30% of the fund's net assets value in the RETs and maximum of 30% of the fund's net assets value in companies that are listed in Saudi "Nomu - Parallel Market".

#### Fund Facts

rund racts	
Fund size (SAR)	33 M
Fund inception date	15/03/2008
Inception Unit Price (SA	AR) 1.00
Unit Price (SAR)	2.49
Change in Unit price (%)	149%
Benchmark Osool&Bakheet	Saudi IPO Index
Currency	SAR
Risk Profile	High
Fund Type	Open Ended

Fund Info	Fund	&		
Total Expense Ratio	.77 M	2.35%		
Leverage Ratio	0.00	0.00%		
Dealing Fees	19305	0.06%		
Fund Manager Investme	0.00%	0.00%		
Dividends	0.00%	0.00%		
Total Units	13.14 M			
Ownership		olo Olo		

### Contact Information:

Tel:+966 11 419 1797

Fax:+966 11 419 1899

P.O.Box 63762

Equity

Saudi Arabia - Riyadh 11526

## www.obic.com.sa

www.obic.com.sa

Disclaimer: Osool & Bakheet Investment Company "OBIC" has made the best efforts to ensure that data collected hereby is true and accurate, even though, "OBIC" does not guarantee this information nor indemnify any unintentional error involved. The information mentioned here is not considered an advertisement for Osool &Bakheet products, nor does it offer an advice to buy, sell, or commit any investment actions. Investing in equities or any other investment instruments linked to equities, such as mutual funds, involves high volatility reflecting high degree of risk and therefore we recommend to always consult with a qualified financial advisor before investing in these instruments. In addition, we would like to note that the historical performance for any financial instruments or the benchmark does not reflect and could not be considered as a guide for the future performance, and OBIC does not guarantee that this performance will repeat or be the same in the future. To get the Terms and Conditions and see all the details related to Osool & Bakheet Investment company funds and products please visit our website: www.obic.com.sa or kindly visit us at OBIC office: Riyadh, Info@obic.com.sa

#### Performance

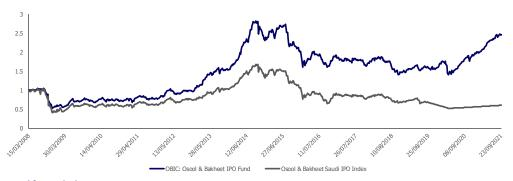
rerrormance					
	3 Months	YTD	1 Year	3 Years	5 Years
Fund	6.20%	26.69%	33.07%	62.83%	55.41%
Benchmark	1.76%	24.59%	30.78%	52.90%	67.18%
Alpha	4.44%	2.10%	2.29%	9.93%	-11.77%

امــولوبخـيت

OSOOL&BAKHEET

#### Fund Statistics

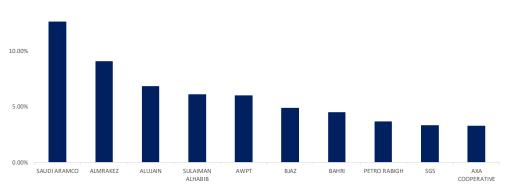
	3 Months	YTD	1 Year	3 Years	5 Years
Standard Deviation	3.10%	5.32%	8.60%	21.76%	26.38%
Sharpe Ratio	1.51	4.74	3.67	2.82	2.04
Beta	0.92	0.86	0.86	0.87	0.86
Tracking Error	1.58%	2.64%	3.24%	6.79%	8.74%
Information Ratio	2.81	0.79	0.71	1.46	-1.35



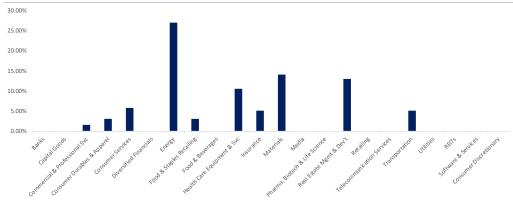
Top 10 Positions

15.00%

100%



# Sector Exposure



As of: 01/07/2021

P.O.Box 63762 Saudi Arabia - Riyadh 11526 T. +966 11 419 1797 F. +966 11 419 1899

ودوا دله ۱۱ معرف . . شرکة مساهعة مقفلة برأس مال 60سلبون « معفوعة بالكاصل وصفرها الرئيسي بالرياض, ترخيص هيلة السوق العالبة قوم (8126-07), سجل تجاري رقم 107365 . وقم العضوية في الغرفة التجارية: 167366 Saudi Joint Stock Company, Paid wo Capital SAR 60 Million, based in Riyadh CMA License 08126-07, CR:1010219805, RCC: 167366



Fund Performance versus Benchmark and Competitors Performance

Fund	Last valuation date	MTD	YTD	1 Year	2 Years	3 Years	5 Years	10 Years	Since Inception
OBIC: Osool & Bakheet IPO Fund	30/09/2021	2.3%	26.7%	33.1%	55.1%	62.8%	55.4%	213.2%	149.0%
BMK IPO Fund	29/09/2021	0.5%	2.7%	0.6%	2.0%	-0.7%	3.3%	-	-
Average Performance of IPO Funds		1.4%	14.7%	16.8%	28.6%	31.1%	29.4%	213.2%	149.0%
Osool & Bakheet Saudi IPO Index	30/09/2021	-0.3%	24.6%	30.8%	46.4%	52.9%	67.2%	73.5%	9.1%

# Disclaimer:

Ossol & Bakheet Investment Company "OBIC" has made the best efforts to ensure that data collected hereby is true and accurate, even though, "OBIC" does not guarantee this information nor indemnify any unintentional error involved. The information mentioned here is not considered an advertisement for Ossol & Bakheet products, nor does it offer an advice to buy, sell, or commit any investment actions. Investing in equities or any other investment instruments linked to equities, such as mutual funds, involves high volatility reflecting high degree of risk and therefore we recommend to always consult with a qualified financial advisor before investing in these instruments. In addition, we would like to note that the historical performance for any financial instruments or the benchmark does not reflect and could not be considered as a guide for the future performance, and OBIC does not guarantee that this performance will repeat or be the same in the future. To get the Terms and Conditions and see all the details related to Ossol & Bakheet Investment company funds and products please visit our website: www.obic.com.sa or kindly visit us at OBIC office: Riyadh, King Fahad Road, Bahrain Tower, mezzanine floor.

T. +966 11 419 1797 F. +966 11 419 1899

P.O.Box 63762 Saudi Arabia - Riyadh 11526 Info@obic.com.sa www.obic.com.sa