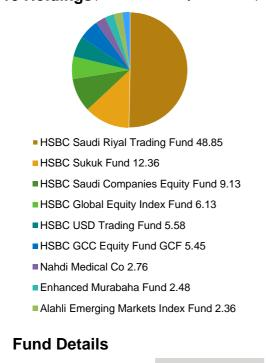
# HSBC Multi-Assets Defensive Fund

## **Quarterly Factsheet**

### 31 March, 2022

**Objective of the Fund:** HSBC Multi-Assets Defensive Fund is an open investment holding fund that aims to achieve capital growth over the medium to long term by investing by investing in stock exchanges by 30% as a maximum of the Fund assets. The Fund aims to achieve capital growth through distribution of its assets at different rates in investment funds that invest in the shares of companies listed in local, regional and international markets and in cash and debt markets.

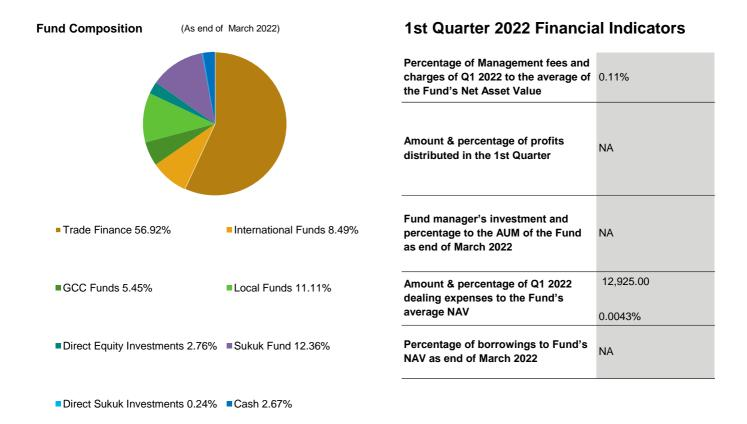


Fund Manager	HSBC Saudi Arabia			
Inception Date	December 28, 2004			
Inception Price	SAR 10			
Fund Type	Open ended			

Investment Style	Active Management
Base Currency of the Fund	Saudi Riyal
Risk/Return Profile	Low to Medium
Benchmark	HSBC Multi-Assets Defensive Index
Fund Size (SAR)	Million 297.43
Minimum Initial Investment	SAR 5,000
Minimum Additional Investment	SAR 2,500
Valuation Day	Monday & Wednesday
Cut off Time	Before Close of Business at 4:30 PM & on Thursday & Monday for Monday Wednesday valuations, respectively
Redeemed Funds	4 business days after valuation day
Annual Management Fee	0.45%
Subscription Fee	Up to 2%
Total Units of the Fund	16,062,043.49
Total net Assets (Million)	297
Unit Price as end of March 2022	18.51
Change in unit price compared to the previous	0.75%

#### Top 10 Holdings (As of last valuation day of 1st Qtr 2022)





#### **End of March Performance**

	Since Inception	3 Months	Year To Date	1Yr	3Yrs	5Yrs
HSBC Multi-Assets Defensive Fund	3.63%	4.39%	4.25%	11.26%	7.07%	5.94%
HSBC Multi-Assets Defensive Index	N/A	2.06%	1.91%	7.29%	6.70%	6.15%
HSBC Multi-Assets Defensive Fund (Cumulative)	85.07%	4.25%	4.25%	11.26%	22.73%	33.45%
HSBC Multi-Assets Defensive Index (Cumulative)	N/A	1.91%	1.91%	7.29%	21.47%	34.77%

Fund's Ownership Investments:

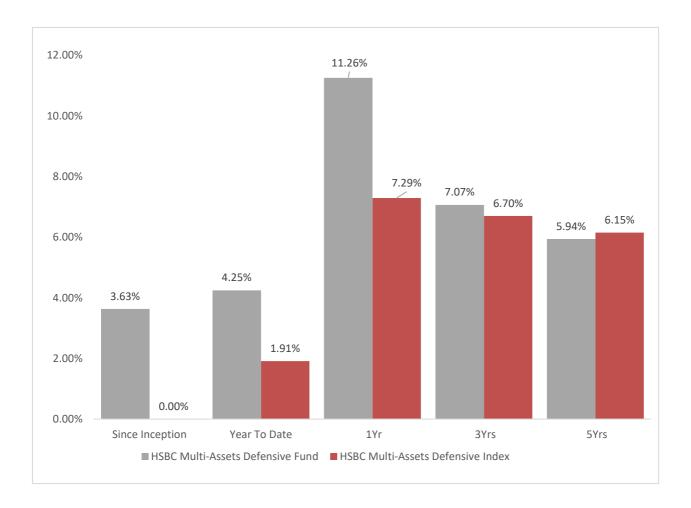
Full Ownership %100

Please note that the above figures refer to past performance and the past performance is not reliable indicator of future results. The investment performance of the fund is calculated on total return basis.

#### Performance and risks

Performance and risks standards	3 months	Year to date	One year	3 years	5 years
Standard Deviation	2.70%	2.70%	3.51%	5.01%	4.17%
Sharp Ratio	1.07	1.07	2.74	4.25	7.60
Tracking Error	0.81%	0.81%	0.70%	0.76%	0.62%
Beta	0.27	0.27	0.97	0.93	NA
Alpha	3.05%	3.05%	4.10%	2.55%	NA
Information Index	0.95	0.95	0.44	0.04	0.00

#### Performance of the fund Since Beginning:



#### Contact Details HSBC Saudi Arabia Local and International Investors

contact us at: 920022688 website: www.hsbcsaudi.com Email: wpdsales@hsbcsa.com



HSBC Saudi Arabia has issued this document for information purposes only. This document is not and should not be construed as an offer to sell or solicitation of an offer or an advice to purchase or subscribe in any investment. Any member of the HSBC SA, directors, officers and employees may have traded for their own account as principal, underwritten an issue within the last 36 months, or have a long or short position in any related instrument mentioned in this material. Prior to entering into a transaction or if you require investment advice or wish to discuss the suitability of any investment and trading decision, you should seek such investment, financial, legal or tax advice from your professional advisers as appropriate not upon any view expressed by HSBC Saudi Arabia. All information and statistical data in this document are up-to-date as of 31 March 2022. Information and statistical data in this document were obtained from sources or third parties, which HSBC Saudi Arabia believes to be reliable but which it has not independently verified. HSBC SA makes no guarantees, representations or warranties and accepts no responsibility or liability as to its accuracy or completeness of all information and statistical data or for not achieving any mentioned returns and does not take

responsibility of any losses incurred by investors HSBC Saudi Arabia might submit over the past twelve months services to issuers or securities-related, in which Funds may invest from time to time. Expressions of opinion in this document are subject to change without notice. Any projection, forecast, estimate or other 'forward-looking' statement in this document only illustrates hypothetical performance under specified assumptions of events or conditions, such projections, forecasts, estimates or other 'forward-looking' statements are not reliable indicators of future performance. As with any mathematical model that calculates results from inputs, results may vary significantly according to the values input. Prospective investors should understand the assumptions and evaluate whether they are appropriate for their purposes.

This type of investment may not be suitable for all types of investors and it may involve substantial risks (but are not limited to) When an investment is denominated in a currency other than your local or reporting currency, changes in exchange rates may have an adverse effect on the value, price or income of that investment, so the investment value is changeable and may increase or decrease and it may be difficult for investors to sell their investments or converted into immediate cash. Therefore the investor should visit the risk warning section in Terms and Conditions or other relevant and appropriate risk disclosure document, for more details about the risks relating to the Fund and it should be read before proceeding with any investment. All fees and charges are applying in the Terms and Conditions and you can get them for free and for more details you can visit any HSBC SA centers or through our website www.hsbcsaudi.com. Also you can get the financial reports of the fund by visiting www.tadawul.com.sa site.

Issued by HSBC Saudi Arabia Authorized and regulated by Capital Market Authority License No. 05008-37