

Derayah REIT 2021 Annual Report







A Shariah-compliant closed-ended real estate investment traded fund listed in the Saudi Stock Exchange "Tadawul"



Derayah Financial, license number 08109-27 dated 16/06/2008. A Capital Market Institution licensed by the Capital Market Authority to practice dealing, advisory, asset management, and custodial activities. Registered with CMA under provisions of Capital Market Institutions Regulations







Fund Manager

Derayah Financial



Olaya Main Road – Olaya Center – Second Floor P.O Box: 286546 – Riyadh 11323 Tel. +966 (11) 2998000 Fax: +966 (11) 4196498 www.derayah.com

Custodian

Alinma Investment



King Fahad Road – AlAnoud Tower Riyadh 11576 P.O Box 66333 Tel. +966 (11) 2185999 Fax: +966 (11) 2185970 www.alinmainvestment.com

Auditor

Ibrahim Ahmed AlBassam & Co.



Prince Mohammed Bin Abdulaziz Street (Tahlia), AlSulimanyah District P.O Box 28355 Riyadh 11437 Tel. +966 (11) 2065333 Fax: +966 (11) 2065444 https://www.pkf.com

Shariyah Committee

Shariyah Review Bureau



P.O Box 21051 Manama Kingdom of Bahrain Tel. +973 17215898 www.Shariyah.com





Table of Content Section One Derayah REIT **Section Two** Fund's Portfolio Real Estate Asset Allocation **Section Three** Market Unit Price Comparative Table Covering Performance **Fund Expenses** Dividends **Section Four** Board of Director' Report Conflict of Interest Fund Manager Ownership in the Fund **Material Changes Section Five** Risk Assessment Report **Section Six** Fund's Financial Statements for the Period Ending 31/12/2021





Derayah REIT Fund

Derayah REIT is a Shariah-compliant closed-ended real estate investment traded Fund. The Fund operates per the Real Estate Investment Fund Regulations issued by the Capital Market Authority.

The Fund aims to generate income on investors' capital through investing in income-generating real estate assets in Saudi Arabia (excluding Makka and Medina), which will enable the Fund to generate annual returns and distribute quarterly cash dividends of no less than 90% of net profits according to Real Estate Investment Fund Regulations.

Capital Market Authority (CMA) approved listing Derayah REIT Find in the Saudi Stock Exchange (Tadawul) on 06/12/2017G, and the Fund was listed in Tadawul on 26/03/2018.

Derayah REIT is a diversified Fund with properties in various cities and sectors. Such strategy aims to reduce asset or tenant concentration therefore reducing its related risks. During 2021 Derayah REIT owned a total of 27 properties distributed across six cities in Saudi Arabia, mainly concentrated in Riyadh, followed by Dammam, Jeddah, Jubail Khobar, and AlAhsa. Properties are invested in nine real estate sectors, primarily in warehouses, office, and residential, followed by the remaining sectors. The Fund maintains a high occupancy rate at 98% from total net leasable area.

Fund Information

Fund Manager	Derayah Financial	
Fund Term	99 Years starting from listing date, extendable for similar term upon obtaining capital market authority approval	
Listing Date	26/03/2018	
Fund Currency	Saudi Riyal (SAR)	
Fund Size on Inception Date	SAR1,075,070,350	
Outstanding Units	107,507,035 Unit	
Price On Inception Date	SAR10 Per Unit	
Management Fee	0.85% of Net Asset Value annually	
Custody Fee	0.03% of Net Asset Value capped at SAR120,000 annually	
Valuation Frequency	Semi-annual. End of Jun & Dec of every Gregorian Year	
Dividends Distribution	Quarterly cash dividends of no less than 90% of net profits	
Tadawul Ticker	4339	
Bloomberg Ticker	DERAYAHR:AB	





Fund's Portfolio

At the beginning of 2021 Derayah REIT Fund portfolio consisted of 27 income generating properties that are allocated across six main cities in Saudi Arabia and nine real estate sectors, and in 28-Feb-2021 the usufruct right to the property Riyadh City Walk has ended, marking the number of properties 26 properties.

#	Property Name	Ownership	Sector	City	Purchase Price	% of Annual Rent (1)	% in Portfolio (2)
1	Smart Tower	Freehold	Offices	Riyadh	263,500,000	15.31%	15.53%
2	Sulay Warehouses Complex	Freehold	Warehouses	Riyadh	196,000,000	13.96%	11.56%
3	Jubail Views Residential Compound	Freehold	Residential	Jubail	145,500,000	2.93%	8.58%
4	AlSharq Warehouse Complex	Freehold	Warehouses	Riyadh	140,000,000	8.58%	8.25%
5	Dammam Warehouses Complex	Freehold	Warehouses	Dammam	130,000,000	7.96%	7.66%
6	City Life Plaza	Freehold	Strip Mall	Riyadh	106,250,000	6.51%	6.26%
7	Motoon Tower	Freehold	Hospitality	Riyadh	98,000,000	4.02%	5.78%
8	Al-Fanar Commercial Complex	Freehold	Showroom	Khobar	60,600,000	3.50%	3.57%
9	Grand A Residential Building	Freehold	Residential	Dammam	58,800,000	3.83%	3.47%
10	Al-Wadi District Warehouses	Freehold	Warehouses	Jeddah	58,000,000	3.55%	3.42%
11	AlSitteen Commercial Center	Freehold	Offices	Riyadh	52,125,000	2.81%	3.07%
12	Jeddah Office Tower	Freehold	Offices	Jeddah	45,000,000	2.93%	2.65%
13	Jeddah Khumrah Warehouses	Freehold	Warehouses	Jeddah	44,000,000	3.11%	2.59%
14	Education & Skills School	Freehold	Education	Riyadh	41,176,470	2.68%	2.43%
15	The Valley Commercial Center	Leasehold	Strip Mall	AlAhsaa	39,500,000	4.29%	2.33%
16	AlKhaleejiah Business Center	Freehold	Offices	Khobar	38,000,000	2.52%	2.24%
17	Grand B Commercial Building	Freehold	Education	Dammam	31,250,000	1.91%	1.84%
18	Al-Khalidiyyah District Warehouses (2)	Freehold	Warehouses	Dammam	29,000,000	2.16%	1.71%
19	Jubail Employees Residential Buildings	Freehold	Residential	Jubail	24,273,685	1.78%	1.43%
20	Raseel Medical Center	Freehold	Healthcare	Riyadh	22,000,000	1.42%	1.30%
21	Khalidiya District Warehouses	Freehold	Warehouses	Dammam	18,000,000	1.28%	1.06%
22	Riyadh Al-Azizia Warehouses (1)	Freehold	Warehouses	Riyadh	14,000,000	1.09%	0.83%
23	Riyadh Al-Azizia Warehouses (2)	Freehold	Warehouses	Riyadh	11,653,160	0.93%	0.69%
24	Dammam Labor Housing (2)	Freehold	Labor Housing	Dammam	11,000,000	0.81%	0.65%
25	City Walk Commercial Center	Leasehold	Strip Mall	Riyadh	10,504,994	0.06%	0.62%
26	Dammam Labor Housing	Freehold	Labor Housing	Dammam	5,087,559	0.03%	0.30%
27	Khobar Labor Housing	Freehold	Labor Housing	Khobar	3,012,441	0.03%	0.18%
	Total				1,696,233,309	100%	%100



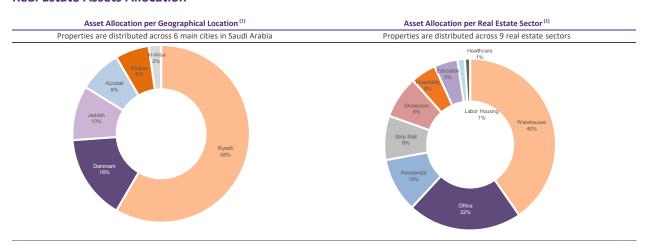


Fund's Portfolio

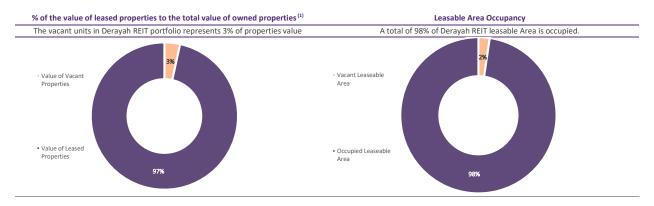
Percentages of properties in Fund's portfolio

As per average valuation of 31/12/2021 Smart Tower Sulay Warehouses Complex AlSharq Logistics Complex Jubail Views Residential Compound - Dammam Warehouses Complex City Life Plaza Motoon Tower Jeddah Office Tower Al-Fanar Commercial Complex Grand A Residential Building Al-Wadi District Warehouses

Real Estate Assets Allocation



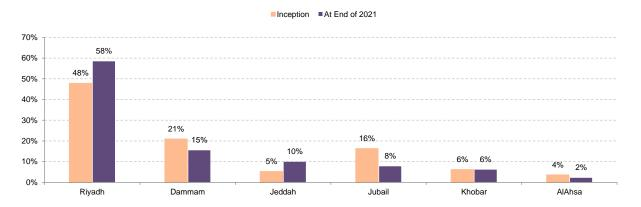
Leased Properties



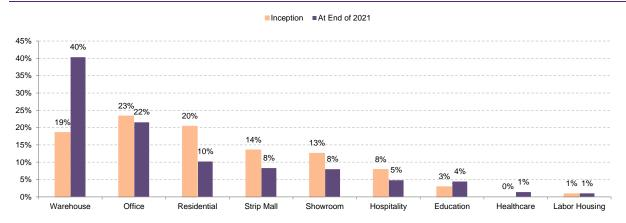




Comparison between the allocation of real estate assets according to the geographical location since Fund's inception and at the end of 2021 (1)



Comparison between the allocation of real estate assets according to the Real Estate Sector since Fund's inception and at the end of 2021⁽¹⁾



Financial Information

As in 31/12/2021

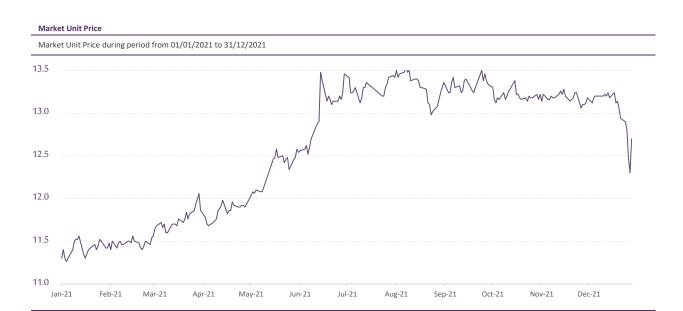
Total Assets Value at Fair Value	SAR 1,707,758,121
Net Assets Value at Fair Value	SAR 910,749,198
Net Assets Value per unit	SAR 8.47
Indicative Unit Price (2)	SAR 8.47
Total Loan Value	SAR 747,982,833
LTV	44%
Average Real Estate Valuation	SAR 1,601,633,461
Rental Revenue for the Period	SAR 128,136,884
Percentage of uncollected revenue from total revenue for the period	27%

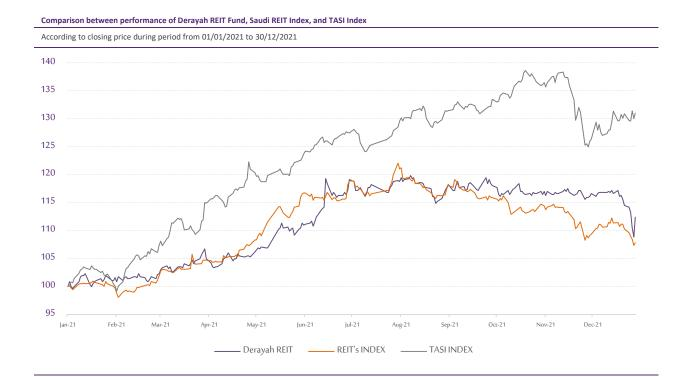




Market Unit Price

At the end of 2020 Derayah REIT market price per unit was at SR11.20 marking a 6.7% increase compared to market price for unit at the beginning of 2020. Fund's unit closed at SR11.30 during the first trading day in 2021 and it continue to increase until it reached the highest market price for unit since inception at SR13.90 on 03/08/2021. Then unit price stabilized at SR13 until towards the end of 2021 where units were traded at SR12.70 marking a 13.4% increase compared to unit price in the last trading day in 2020.









Comparative Table Covering Performance

Item	Period Ending 31/12/2021	Period Ending 31/12/2020	Period Ending 31/12/2019
Net Assets Value	910,749,198	961,541,071	1,003,340,995
Net Assets Value Per Unit	8.47	8.95	9.33
Highest Net Assets Value Per Unit	8.68	9.22	9.69
Lowest Net Assets Value Per Unit	8.47	8.95	9.33
Outstanding Units	107,507,035	107,507,035	107,507,035
Dividends (SAR)	Per unit 0.720	Per unit 0.685	Per unit 0.746
Expense Ratio (1)	2.26%	2.50%	2.45%
Comparison Relative to Benchmark	N/A	N/A	N/A
LTV Ratio	%44	%43	%36
Banking Facility Fulfilment Period	4 Years	5 Years	6 Years
Banking Facility Due Date	Payment in 2024 & Two in 2025	Payment in 2024 & Two in 2025	Payment in 2024 & Two in 2025

Total Accumulated Return (2)	1 Year	3 Years	5 Years	Since Inception
2021 (Based on Dividends Only)	%7.20	%21.51	N/A	%28.01

Year	Return Based on Dividend relative to IPO price	Unit Market Price at Year End (SAR)	Change in Market Price Relative to Previous Year
2018	%6.50	8.38	Nil
2019	%7.46	10.50	%25
2020	%6.85	11.20	%7
2021	%7.20	12.70	%13

Fund Expenses 2021

Derayah REIT expense ratio in 2021 equals to 2.26% of total assets as in December 31st 2021. The Fund Manager did not waive or rebate any fees and the Fund manager did not receive any special commission during the period.

Fees, Services and Expenses Paid by Derayah REIT During 2021 (Saudi Riyal)

Fund Management Fee	7,862,383
Custody Fee	120,000
Audit Fee	30,000
Sharia Consultant Fee	18,750
Valuations Fee	590,541
Independent Board Members Fee	8,000
Property Management, Maintenance and Operations	4,886,367
Financing Fee	21,791,880
Capital Market Authority Fee	3,750
Tadawul and Edaa Fee	700,000
Other Expenses	2,666,319
Non-cash Expenses relative to net income (3)	52.86%

Expense Ratio

2.26% of total assets value as per fair value





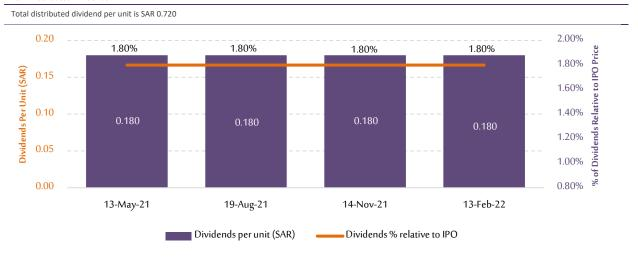
2021 Dividends

Derayah REIT adopts a dividends policy of a quarterly cash distributions of no less than 90% of net profits. In 2021 total dividends distributed to unitholders was SAR 77.4 million which equates to 7.20% annual return relative to IPO price. Since inception the fund has made 16 quarterly cash distribution with total value SR2.8 per unit (SR301 million)

2021 Dividends Summary

Outstanding Units	107,507,035 unit
Distributed Dividend per unit	SAR 0.720
Total distributed dividend	SAR 77,405,064
Distribution % relative to IPO Price	7.20%
Distribution % relative to NAV	8.50%

2021 Distributed Dividends







Board of Directors' Report

Derayah REIT Fund is supervised by the Board of Directors that was appointed by the Fund Manager after receiving Capital Market Authority approval. The Board consists of six members, two of whom are independent. Fund Board's responsibilities include making a reasonable effort to ensure that the Fund Managers carries out its duties in a manner that best serves the Unitholders' interest subject to the Fund's terms and conditions and relevant regulations, in addition to settling any conflict of interest involving any Board member by judging in good faith for Unitholder's benefit. Two board meetings were held in 2021, and the below items were discussed:

Decision
All minutes of meeting were approved by board members
For discussion only

Conflict of Interest.

During 2021 there was no matters of conflict of interest between Derayah REIT and Fund's board of directors or the Fund manager.

Fund Manager Ownership in the Fund

Fund Manager ownership in the Fund as in the last trading day in 2021 $\,$

Derayah Financial

Owns 2,596,559 units

Material Changes that occurred during the period

There are no material events or changes during 2021





Risk Assessment Report

Item	Description	Risk Mitigant
Market risk	Fund's future performance depends on changes in the levels of supply and demand in the relevant real estate sectors. Also, the increased competition may cause the value of properties to decline. Such changes may, therefore, have an adverse impact on the Fund's performance due to the decline in the rental income or net asset value of the Fund over the medium and long term.	The properties are evaluated periodically. The valuation reports include information on the market conditions, including the factors affecting supply and demand, sales, and leasing rates. Based on these reports, decisions are made, in addition to in-house studies conducted by the Fund Manager and third parties upon the Fund Manager's request. Moreover, the Fund Manager shall monitor the levels of competition through such reports and studies.
Legal and regulatory risks	Risks related to changes in the rules, legislation, regulations, or instructions relating to the Fund's operations may result in taking actions that affect the Fund's performance.	The Fund Manager is committed to implement and follow up the instructions issued by the relevant authorities. The Compliance and Anti-money Laundering Department regularly reviews the extent of compliance with the applicable regulations, which is discussed in the Fund's Board of Directors meetings.
Leasing and occupancy risks	Include the risks relating to leasing vacant spaces, the risk of abrogation and termination of leases, and the ability of tenants to meet their rental obligations, which may affect the cash flows of the Fund.	Only 2% of Fund's gross leasable area is vacant. The Fund Manager shall market the properties a few months before the end of the lease. The Fund manager will choose tenants with a sound financial position and will ensure their ability to pay rental obligations by requiring them to provide promissory notes covering the lease period, in addition to leasing the units for more than three years, if possible.
Risk of cash flow for property maintenance, improvement, and other works	Risks concerning the costs that may be incurred by the Fund to maintain the value of the property through maintenance and renovation, in addition to unexpected costs resulting from natural disasters or any other reasons.	The Fund Manager conducts a technical inspection to ascertain the quality of the property in terms of structure and finishing before acquisitions, to ensure that the property has no defects that may require costly maintenance during ownership thereof. The Fund Manager engages competent property managers to conduct regular inspections of the property. The Fund Manager also maintains insurance coverage against risks that may affect the properties.
Decrease in assets value risks	Many factors associated with the overall local economic conditions and the real estate sectors could make it difficult to sell or refinance the properties and may cause the value of the Fund's assets to decline.	The Fund Manager studies the market conditions on an ongoing basis. If the Fund Manager decides to exit any property, an appropriate strategy will be selected and approved by the Board. The Fund Manager has no plans to exit any property at this time
Risks of geographic and property concentration	Risks related to the concentration of the Fund's assets in a particular geographical area or real estate sector.	The Fund Manager is committed to maintaining low levels of geographic and sector concentration, which reduces the impact of any recession that may affect a particular geographical area or a specific real estate sector on the Fund's assets.
Risks of real estate development	Risks related to the construction and leasing of a new real estate project include delay in completing work, cost overrun, inability to secure expected rental values, and other risks.	As of the date of preparing this report, the Fund has no real estate development projects.
VAT associated Risks	The risks associated with the implementation of value-added tax (VAT) on the properties acquired by the Fund, which may increase the value of properties, and would adversely affect the Fund's revenues.	The Fund Manager recovered most of the value-added tax paid on the Fund's acquisitions. Therefore there is no significant impact of the application of VAT.
Financing risks	The use of financing creates an opportunity to increase returns to the Fund, but in the meantime time, it involves a high degree of financial risks, such as higher financing cost.	The Fund Manager is committed to obtaining financing at competitive prices and on favorable terms.





Important Notice

The Fund's terms and conditions, financial statements, and other reports are provided on the Fund Manager's website and Tadawul website, free of charge, and may be obtained upon request from the Fund Manager. A potential investor willing to invest in this Fund should be aware that investing in the Fund carries high risks and that no guarantee may be given that the Fund will achieve its investment objectives. Market conditions may change regularly and are affected by the overall macroeconomic conditions, the capital market, or business developments in the Kingdom of Saudi Arabia and abroad, as well as market trends in the real estate sectors. Therefore, no guarantee can be given that investors in this Fund will receive the original amount invested in the Fund in whole or in part. Therefore, any investor considering investing in this Fund should read the "Risks of Investment in the Fund" set out in the terms and conditions before making any decision to invest in the Fund. Investors should be aware that the past performance of the real estate sector, in general, is not necessarily indicative of any future performance. No guarantee can be given that the target profits will be achieved or that the Fund will not incur any significant losses. Therefore, investors should be prepared to lose part of their investment, if not all. Unitholders should be aware that investing in the Fund does not imply any guarantee of profit or not incurring a loss, as the Fund's investments are subject to the loss of actual value in whole or in part. Moreover, the past performance of property prices is not necessarily indicative of similar future performance. Investment in the Fund is not a deposit with a local bank. The value of the investment in the Fund is subject to change and may increase or decrease.

Disclaimer

This document was prepared by Derayah Financial Company, an investment company, identified as a capital market institution licensed to practice the activity of dealing, custody, advising, assets management and arrangement according to the Capital Market Institutions Regulations issued by the Capital Market Authority, with License No.08109-27 dated 16/06/2008 G. Derayah Financial Company's main office is located on Olaya Street in Riyadh. This document was prepared for the purpose of providing information and does not constitute an offer to purchase or an attempt to persuade you with the offered product, nor does it constitute the basis for reliance in relation to any contract or obligation of any form, or any investment advice to the client. Derayah Financial Company owns and may own a larger investment position in the future or in related securities. It provided or will provide important advice or securities business services to the issuer of the relevant or related securities during the preceding twelve months. This document may contain information based on future expectations found under a variety of assumptions and risks. Actual performance may differ materially from information based on historical and forward-looking information due to variation and difference in assumptions and risks referred to in this document. Examples of factors that would make a material difference between actual future performance and future performance assumptions include, without limitation, economic conditions in general, interest rate volatility, availability and cost of capital, currency volatility, competition in the same field by other entities, variation in government and public policy, and any other risks that would affect the value and price of units. A security may not be immediately convertible to equity as it may be difficult for the investor to: 1) sell the security or convert it into cash. 2) Obtain reliable information about the value of the security, or the extent of the risks to which it is exposed. The returns of the security can differ and a part of the invested capital can be used to pay that return. The investor must become familiar with the main investment risks mentioned in the terms and conditions. Past performance does not necessarily reflect future returns. The investor must not rely on this document or on any information based on forward-looking statements based on Derayah's current view of the future. The value of the securities and the returns resulting from them are subject to change, increase and decrease, and the price of the securities shall not be considered an obligation considered by Derayah or any of its subsidiaries. The investment in the units is an investment subject to several investment risks, including, but not limited to, that the value of the security may be subjected to a sudden and significant decline that may lead to a loss equal to the amount invested. The investor's loss may not be limited to the amount invested or originally deposited, and the investor may have to make additional payments. The information included in this document shall be for the purpose of identifying this product only. Investors shall seek advice from their legal, financial and/or tax advisors, before investing in the offered product, in order to make an independent decision regarding the suitability and consequences of any investment decision they make. We note here, that we cannot give any assurance regarding the suitability, appropriateness or profitability of any specific investment or for the investment portfolio of a potential client. In particular, this document was not prepared for the investment objectives, financial situation or willingness to accept risk or other needs of any person who may receive or view this document. This document shall not be published outside the jurisdiction of the Kingdom of Saudi Arabia as it may be illegal to distribute it in such other jurisdiction. Persons obtaining this document must be aware of such restrictions and comply with any such restrictions. By accepting this document, the recipient of the document shall agree to be bound by the aforementioned limitations. In the case of any discrepancy between this document and the terms and conditions, the terms and conditions shall prevail. The information mentioned herein is subject to modification, change, update, audit, review, and supplementation at any time and without any kind of notification. Derayah Financial Company, its directors, employees, or any of its affiliates provide no express or implied warranties, pledges or obligations, nor does it assume any direct or indirect legal responsibility regarding the accuracy, completeness, or suitability of the document or product for the investor's purposes. This document and all information contained in it are copy-protected and should not be distributed or reprinted without the prior written approval of Derayah Financial Company. Derayah Financial Company hereby does not provide and shall not be considered to be providing any legal, financial advisory services or other advisory services under this document. To ensure a complete and appropriate understanding of this marketing offer and to measure the suitability of the product to the investor's desires, we recommend resorting to professionally specialized persons for legal or financial advice, as the case may be.

P.O.Box 286546 Riyadh 11323 KSA

DERAYAH REIT FUND A Real Estate Investments Traded Fund (Managed by Derayah Financial Company) Financial Statements For the year ended 31 December 2021 Together with the Independent Auditor's Report

A Real Estate Investments Traded Fund

(Managed by Derayah Financial Company)

Financial Statements

For the year ended 31 December 2021

Together with the Independent Auditor's Report

Index

	PAGES
INDEPENDENT AUDITOR'S REPORT	1-4
STATEMENT OF FINANCIAL POSITION	5
STATEMENT OF COMPREHENSIVE INCOME	6
STATEMENT OF CHANGES IN NET ASSETS ATTRIBUTABLE TO THE UNIT HOLDERS	7
STATEMENT OF CASH FLOWS	8
NOTES TO THE FINANCIAL STATEMENTS	9- 30



(member firm of PKF International)

INDEPENDENT AUDITOR'S REPORT

TO THE UNITHOLDERS **DERAYAH REIT FUND** (MANAGED BY DERAYAH FINANCIAL)

RIYADH, KINGDOM OF SAUDI ARABIA

Opinion

We have audited the accompanying financial statements of Derayah REIT Fund ("the Fund"), being managed by Derayah Financial Company (the "Fund Manager"), which comprises the statement of financial position as at 31 December 2021, statements of comprehensive income, statements of changes in net assets attributable to the unit holders and cash flows for the year then ended and the notes to the financial statements, including a summary of significant accounting policies and other explanatory information.

In our opinion, the accompanying financial statements taken as a whole, present fairly, in all material respects, the consolidated financial position of the Fund as at 31 December 2021 and its financial performance and its cash flows for the year then ended in accordance with International Financial Reporting Standards (IFRS) that are endorsed in the Kingdom of Saudi Arabia and other standards and pronouncements endorsed by the Saudi Organization for Chartered and Professional Accountants ("SOCPA").

Basis for Opinion

We conducted our audit in accordance with International Standards on Auditing ("ISA") that are endorsed in the Kingdom of Saudi Arabia. Our responsibilities under those standards are further described in the Auditor's Responsibilities for the Audit of the Financial Statements section of our report. We are independent of the Fund in accordance with the professional code of conduct and ethics that are endorsed in the Kingdom of Saudi Arabia that are relevant to our audit of the financial statements, and we have fulfilled our other responsibilities in accordance with these requirements. We believe that the audit evidence we have obtained is sufficient and appropriate to provide a basis for our opinion.

Key Audit Matters

Key audit matters are those matters that, in our professional judgment, were of most significance in our audit of the financial statements of the current year. These matters were addressed in the context of our audit of the financial statements as a whole, and in forming our opinion thereon, and we do not provide a separate opinion on these matters.

Key audit matter	How the key matter was addressed in our audit
Derayah REIT Fund owns a portfolio of investment properties comprising of commercial and residential buildings located in the Kingdom of Saudi Arabia. Investment properties are held for capital appreciation and or rental yields, are stated at cost less accumulated depreciation and any accumulated impairment losses.	For impairment of investment properties, we have carried out the following audit procedures: - We obtained two valuation reports from independent real estate evaluators Taqeem certified for each investment properties as at 31 December 2021 and confirmed that the valuation approaches are suitable for use in determining the carrying values as at the reporting date;

Certified Public Accountants - Al-Bassam & Co. (member firm of PKF International)

INDEPENDENT AUDITOR'S REPORT (CONTINUED)

TO THE UNITHOLDERS **DERAYAH REIT FUND** (MANAGED BY DERAYAH FINANCIAL)

RIYADH, KINGDOM OF SAUDI ARABIA

Key Audit Matters (continued)

Key audit matter

properties for Investment are re-measured impairment losses whenever events or changes in circumstances indicate that the carrying amount may not be recoverable. An impairment loss, if any, is recognized for the amount by which the carrying amount of the asset exceeds its recoverable amount.

For assessing the impairment of investment properties, the Fund manager monitors volatility of fair value of properties by engaging independent certified property valuers to perform a formal valuation of the Fund's investment properties on semiannual basis.

We considered this as a key audit matter since the assessment of impairment requires significant judgment by the Fund manager and the potential impact of impairment if any, could be material to the financial statements.

How the key matter was addressed in our audit

- We assessed the independence of the external valuers and read their terms of engagement with the Fund to determine whether there were any matters that might have affected their objectivity or may have imposed scope limitations on their work;
- Involved our specialist to assess the key assumptions and estimates, such as discount rate, exit yield rate, annual rental income, operating expenditure occupancy, used by the real estate valuation experts in determining the fair values of the investment properties.
- Assessed the recoverable amount, which is higher of fair value or value in use of the related investment properties as per the above-mentioned valuation reports. We have determined that the recoverable amount of the investment properties to be higher than the carrying amount of the same except for certain properties, which had an immaterial impairment impact and recorded by Fund's thus not the management; and
- We reconciled the average fair value of the investment properties as per note 14 to the external valuers' reports.

Other information

Other information consists of the information included in the Fund's 2021 annual report, other than the consolidated financial statements and our auditor's report thereon. Management is responsible for the other information in the Fund's annual report.

Our opinion on the consolidated financial statements does not cover the other information and we do not and will not express any form of assurance conclusion thereon.

In connection with our audit of the consolidated financial statements, our responsibility is to read the other information identified above when it becomes available and, in doing so, consider whether the other information is materially inconsistent with the consolidated financial statements or our knowledge obtained in the audit, or otherwise appears to be materially misstated.

When we read the other information, if we conclude that there is a material misstatement therein, we are required to communicate the matter to those charged with governance.



INDEPENDENT AUDITOR'S REPORT (CONTINUED)

TO THE UNITHOLDERS **DERAYAH REIT FUND** (MANAGED BY DERAYAH FINANCIAL) RIYADH, KINGDOM OF SAUDI ARABIA

Responsibilities of Management and Those Charged with Governance for the Consolidated Financial **Statements**

Fund's Management is responsible for the preparation and fair presentation of the consolidated financial statements in accordance with International Financial Reporting Standards (IFRS), that are endorsed in the Kingdom of Saudi Arabia and other standards and pronouncements issued by the SOCPA and for such internal control as management determines is necessary to enable the preparation of consolidated financial statements that are free from material misstatement, whether due to fraud or error.

In preparing the consolidated financial statements, the Fund's management is responsible for assessing the Fund's ability to continue as a going concern, disclosing, as applicable, matters related to going concern and using the going concern basis of accounting unless the management either intends to liquidate the Fund or to cease operations, or has no realistic alternative but to do so.

Those charged with governance are responsible for overseeing the Fund's financial reporting process.

Auditor's Responsibilities for the Audit of the Consolidated Financial Statements

Our objectives are to obtain reasonable assurance about whether the consolidated financial statements as a whole are free from material misstatement, whether due to fraud or error, and to issue an auditor's report that includes our opinion. Reasonable assurance is a high level of assurance, but is not a guarantee that an audit conducted in accordance with International Standards on Auditing "ISA" that are endorsed in the Kingdom of Saudi Arabia will always detect a material misstatement when it exists. Misstatements can arise from fraud or error and are considered material if, individually or in the aggregate, they could reasonably be expected to influence the economic decisions of users taken on the basis of these consolidated financial statements.

As part of an audit in accordance with International Standards on Auditing that are endorsed in the Kingdom of Saudi Arabia, we exercise professional judgment and maintain professional skepticism throughout the audit. We also:

- Identify and assess the risks of material misstatement of the consolidated financial statements, whether due to fraud or error, design and perform audit procedures responsive to those risks, and obtain audit evidence that is sufficient and appropriate to provide a basis for our opinion. The risk of not detecting a material misstatement resulting from fraud is higher than for one resulting from error, as fraud may involve collusion, forgery, intentional omissions, misrepresentations, or the override of internal control.
- Obtain an understanding of internal control relevant to the audit in order to design audit procedures that are appropriate in the circumstances, but not for the purpose of expressing an opinion on the effectiveness of the Fund's internal control.
- Evaluate the appropriateness of accounting policies used and the reasonableness of accounting estimates and related disclosures made by the management.

(member firm of PKF International)



INDEPENDENT AUDITOR'S REPORT (CONTINUED)

TO THE UNITHOLDERS
DERAYAH REIT FUND
(MANAGED BY DERAYAH FINANCIAL)
RIYADH, KINGDOM OF SAUDI ARABIA

Auditor's Responsibilities for the Audit of the Consolidated Financial Statements (Continued)

- Conclude on the appropriateness of management's use of the going concern basis of accounting and, based on the audit evidence obtained, whether a material uncertainty exists related to events or conditions that may cast significant doubt on the Fund's ability to continue as a going concern. If we conclude that a material uncertainty exists, we are required to draw attention in our audit report to the related disclosures in the consolidated financial statements or, if such disclosures are inadequate, to modify our opinion. Our conclusions are based on the audit evidence obtained up to the date of our auditor's report. However, future events or conditions may cause the Fund to cease to continue as a going concern.
- Evaluate the overall presentation, structure and content of the consolidated financial statements, including the disclosures, and whether the consolidated financial statements represent the underlying transactions and events in a manner that achieves fair presentation.
- Obtain sufficient appropriate audit evidence regarding the financial information of the entities or business
 activities within the Group to express an opinion on the consolidated financial statements. We are
 responsible for the direction, supervision and performance of the group audit. We remain solely responsible
 for our audit opinion.

We communicate with those charged with governance regarding, among other matters, the planned scope and timing of the audit and significant audit findings, including any significant deficiencies in internal control that we identify during our audit.

We also provide those charged with governance with a statement that we have compiled with relevant ethical requirements regarding independence, and communicate with them all relationships and other matters that may reasonably be thought to bear on our independence, and where applicable, related safeguards.

From the matters communicated with those charged with governance, we determine those matters that were of most significance in the audit of the consolidated financial statements of the current year and are therefore the key audit matters. We describe these matters in our auditor's report unless law or regulation precludes public disclosure about the matter or when, in extremely rare circumstances, we determine that a matter should not be communicated in our report because the adverse consequences of doing so would reasonably be expected to outweigh the public interest benefits of such communications.

For and/on behalf of

Al-Bassam & Co.

Thrabia A. Al-Bassam
Certified Public Accountant

C.R.1010385804

Registration No. 337

28 Shaaban 1443 31 March 2022

A Real Estate Investments Traded Fund

(Managed by Derayah Financial Company)

STATEMENT OF FINANCIAL POSITION

As at 31 December 2021

(Amounts in SAR)

ASSETS CURRENT ASSETS Cash and cash equivalents Rent receivables Rent rece	5
Cash and cash equivalents 7 24,072,849 42,727,64 Rent receivables 8 52,231,844 54,860,47 Investments carried at FVTPL 9 15,715,268 3,045,95 Prepaid expenses and other current assets 10 1,712,110 1,910,77 TOTAL CURRENT ASSETS 93,732,071 102,544,84 NON-CURRENT ASSETS 11 1,567,926,588 1,587,296,00 Benefit contracts, net 12 33,065,108 35,643,02 TOTAL NON-CURRENT ASSETS 1,600,991,696 1,622,939,02 TOTAL ASSETS 1,694,723,767 1,725,483,87 LIABILITIES CURRENT LIABILITIES Unearned rental income 16,657,842 17,810,47 Accrued management fees 15 3,911,055 4,129,17 Accrued finance expenses 19 5,249,168 5,082,57 Accrued expenses and other liabilities 6,731,286 3,658,70 Zakat provision 16 4,084,149 2,287,19	5
Rent receivables 8 52,231,844 54,860,47 Investments carried at FVTPL 9 15,715,268 3,045,95 Prepaid expenses and other current assets 10 1,712,110 1,910,77 TOTAL CURRENT ASSETS 93,732,071 102,544,84 NON-CURRENT ASSETS 11 1,567,926,588 1,587,296,00 Benefit contracts, net 12 33,065,108 35,643,02 TOTAL NON-CURRENT ASSETS 1,600,991,696 1,622,939,02 TOTAL ASSETS 1,694,723,767 1,725,483,87 LIABILITIES CURRENT LIABILITIES Unearned rental income 16,657,842 17,810,47 Accrued management fees 15 3,911,055 4,129,17 Accrued finance expenses 19 5,249,168 5,082,57 Accrued expenses and other liabilities 6,731,286 3,658,70 Zakat provision 16 4,084,149 2,287,19	5
Investments carried at FVTPL 9 15,715,268 3,045,95 Prepaid expenses and other current assets 10 1,712,110 1,910,77 TOTAL CURRENT ASSETS 93,732,071 102,544,84 NON-CURRENT ASSETS 11 1,567,926,588 1,587,296,00 Benefit contracts, net 12 33,065,108 35,643,02 TOTAL NON-CURRENT ASSETS 1,600,991,696 1,622,939,02 TOTAL ASSETS 1,694,723,767 1,725,483,87 LIABILITIES CURRENT LIABILITIES Unearned rental income 16,657,842 17,810,47 Accrued management fees 15 3,911,055 4,129,17 Accrued finance expenses 19 5,249,168 5,082,57 Accrued expenses and other liabilities 6,731,286 3,658,70 Zakat provision 16 4,084,149 2,287,19	
Prepaid expenses and other current assets 10 1,712,110 1,910,77 TOTAL CURRENT ASSETS 93,732,071 102,544,84 NON-CURRENT ASSETS Investment properties, net 11 1,567,926,588 1,587,296,00 Benefit contracts, net 12 33,065,108 35,643,02 TOTAL NON-CURRENT ASSETS 1,600,991,696 1,622,939,02 TOTAL ASSETS 1,694,723,767 1,725,483,87 LIABILITIES CURRENT LIABILITIES Unearned rental income 16,657,842 17,810,47 Accrued management fees 15 3,911,055 4,129,17 Accrued finance expenses 19 5,249,168 5,082,57 Accrued expenses and other liabilities 6,731,286 3,658,70 Zakat provision 16 4,084,149 2,287,19	_
TOTAL CURRENT ASSETS 93,732,071 102,544,84 NON-CURRENT ASSETS 11 1,567,926,588 1,587,296,00 Benefit contracts, net 12 33,065,108 35,643,02 TOTAL NON-CURRENT ASSETS 1,600,991,696 1,622,939,02 TOTAL ASSETS 1,694,723,767 1,725,483,87 LIABILITIES CURRENT LIABILITIES 15 3,911,055 4,129,17 Accrued management fees 15 3,911,055 4,129,17 Accrued finance expenses 19 5,249,168 5,082,57 Accrued expenses and other liabilities 6,731,286 3,658,70 Zakat provision 16 4,084,149 2,287,19	U
NON-CURRENT ASSETS Investment properties, net 11 1,567,926,588 1,587,296,00 Benefit contracts, net 12 33,065,108 35,643,02 TOTAL NON-CURRENT ASSETS 1,600,991,696 1,622,939,02 TOTAL ASSETS 1,694,723,767 1,725,483,87 LIABILITIES CURRENT LIABILITIES Unearned rental income 16,657,842 17,810,47 Accrued management fees 15 3,911,055 4,129,17 Accrued finance expenses 19 5,249,168 5,082,57 Accrued expenses and other liabilities 6,731,286 3,658,70 Zakat provision 16 4,084,149 2,287,19	1_
Investment properties, net 11 1,567,926,588 1,587,296,00 Benefit contracts, net 12 33,065,108 35,643,02 TOTAL NON-CURRENT ASSETS 1,600,991,696 1,622,939,02 TOTAL ASSETS 1,694,723,767 1,725,483,87 LIABILITIES CURRENT LIABILITIES Unearned rental income 16,657,842 17,810,47 Accrued management fees 15 3,911,055 4,129,17 Accrued finance expenses 19 5,249,168 5,082,57 Accrued expenses and other liabilities 6,731,286 3,658,70 Zakat provision 16 4,084,149 2,287,19	5
Benefit contracts, net 12 33,065,108 35,643,02 TOTAL NON-CURRENT ASSETS 1,600,991,696 1,622,939,02 TOTAL ASSETS 1,694,723,767 1,725,483,87 LIABILITIES CURRENT LIABILITIES Unearned rental income 16,657,842 17,810,47 Accrued management fees 15 3,911,055 4,129,17 Accrued finance expenses 19 5,249,168 5,082,57 Accrued expenses and other liabilities 6,731,286 3,658,70 Zakat provision 16 4,084,149 2,287,19	
TOTAL NON-CURRENT ASSETS 1,600,991,696 1,622,939,02 TOTAL ASSETS 1,694,723,767 1,725,483,87 LIABILITIES CURRENT LIABILITIES Unearned rental income 16,657,842 17,810,47 Accrued management fees 15 3,911,055 4,129,17 Accrued finance expenses 19 5,249,168 5,082,57 Accrued expenses and other liabilities 6,731,286 3,658,70 Zakat provision 16 4,084,149 2,287,19	8
TOTAL ASSETS 1,694,723,767 1,725,483,87 LIABILITIES CURRENT LIABILITIES Unearned rental income 16,657,842 17,810,47 Accrued management fees 15 3,911,055 4,129,17 Accrued finance expenses 19 5,249,168 5,082,57 Accrued expenses and other liabilities 6,731,286 3,658,70 Zakat provision 16 4,084,149 2,287,19	0
LIABILITIES CURRENT LIABILITIES Unearned rental income 16,657,842 17,810,47 Accrued management fees 15 3,911,055 4,129,17 Accrued finance expenses 19 5,249,168 5,082,57 Accrued expenses and other liabilities 6,731,286 3,658,70 Zakat provision 16 4,084,149 2,287,19	8
CURRENT LIABILITIES Unearned rental income 16,657,842 17,810,47 Accrued management fees 15 3,911,055 4,129,17 Accrued finance expenses 19 5,249,168 5,082,57 Accrued expenses and other liabilities 6,731,286 3,658,70 Zakat provision 16 4,084,149 2,287,19	3
Unearned rental income 16,657,842 17,810,47 Accrued management fees 15 3,911,055 4,129,17 Accrued finance expenses 19 5,249,168 5,082,57 Accrued expenses and other liabilities 6,731,286 3,658,70 Zakat provision 16 4,084,149 2,287,19	
Accrued management fees 15 3,911,055 4,129,17 Accrued finance expenses 19 5,249,168 5,082,57 Accrued expenses and other liabilities 6,731,286 3,658,70 Zakat provision 16 4,084,149 2,287,19	
Accrued finance expenses 19 5,249,168 5,082,57 Accrued expenses and other liabilities 6,731,286 3,658,70 Zakat provision 16 4,084,149 2,287,19	8
Accrued expenses and other liabilities 6,731,286 3,658,70 Zakat provision 16 4,084,149 2,287,19	2
Zakat provision 16 4,084,149 2,287,19	9
• — — — — — — — — — — — — — — — — — — —	1
TOTAL CURRENT LIABILITIES 36,633,500 32,968,12	5
	<u>5</u>
NON-CURRENT LIABILITIES	
Long-term borrowings 19 747,982,834 747,982,83	4
TOTAL LIABILITIES 784,616,334 780,950,95	9
Net assets attributable to the Unitholders 910,107,433 944,532,91	4
Units in issue (<i>numbers</i>) 107,507,035 107,507,035	_
Book value attributable to each unit 8.47 8.7	_
Fair value attributable to each unit 14 8.47 8.9	_

A Real Estate Investments Traded Fund

(Managed by Derayah Financial Company)

STATEMENT OF COMPREHENSIVE INCOME

For the year ended 31 December 2021

(Amounts in SAR)

		For the year ended	For the year ended
	Note	31 December 2021	31 December 2020
Rental income, net	17	130,200,628	121,387,960
Gain from Investments carried at FVTPL	13	169,318	111,866
Gross Profit		130,369,946	121,499,826
Fund management fees	15	(7,862,383)	(8,310,298)
Finance expenses	19	(21,791,879)	(23,622,769)
Professional and advisory expenses		(927,110)	(1,123,258)
Properties management fees		(4,886,367)	(3,932,052)
Amortization benefit contracts	12	(2,577,912)	(5,357,139)
Other expenses		(3,214,752)	(7,286,006)
Depreciation expense on investment properties	11	(21,726,481)	(20,379,693)
Reverse/ (impairment) on investment properties	11	2,357,061	(34,279,578)
Expected credit loss expense	8	(22,383,416)	
Total expenses		(83,013,239)	(104,290,793)
Net income before zakat		47,356,707	17,209,033
Zakat charged during the year	16	(1,796,954)	(2,287,195)
Net income for the year		45,559,753	14,921,838
Other comprehensive income		-	
Total comprehensive income for the year		45,559,753	14,921,838

A Real Estate Investments Traded Fund

(Managed by Derayah Financial Company)

STATEMENT OF CHANGES IN NET ASSETS ATTRIBUTABLE TO THE UNIT HOLDERS For the year ended 31 December 2021

(Amounts in SAR)

		For the year	For the year
		ended	ended
	Note	31 December 2021	31 December 2020
Net assets value attributable to the Unitholders at the beginning of the year		944,532,914	1,001,419,491
Changes from unit transaction:			
- Subscription of units – Cash		-	-
- Subscription of units – In kind contribution		-	-
Assets value attributable to the Unitholders			
at the end of the year		944,532,914	1,001,419,491
Dividends	20	(79,985,234)	(71,808,415)
Total comprehensive income for the year		45,559,753	14,921,838
Net assets value attributable to the			
Unitholders at the end of the year	:	910,107,433	944,532,914

Transactions in units for the year are summarized as follows:

	31 December 2021	31 December 2020
Number of units at the beginning of the year	107,507,035	107,507,035
Subscription of units – Cash	-	-
Subscription of units – In kind contribution	<u> </u>	_
Number of units at the end of the year	107,507,035	107,507,035

A Real Estate Investments Traded Fund

(Managed by Derayah Financial Company)

STATEMENT OF CASH FLOWS

For the year ended 31 December 2021

(Amounts in SAR)

	For the year ended 31 December 2021	For the year ended 31 December 2020
OPERATING ACTIVITIES		
Net income for the year before zakat	47,356,707	17,209,033
Adjustments to reconcile net income to net cash from operating activities:		
Unrealized gains on investments carried at FVTPL	(169,318)	(10,104)
Realized gain from investments carried at FVTPL	-	(101,762)
Depreciation on investment properties	21,726,481	20,379,693
Impairment on investment properties	(2,357,061)	34,279,578
Amortization benefit contracts	2,577,912	5,357,139
	69,134,721	77,113,577
Changes in operating assets:		
Rent receivable	2,628,631	(22,390,955)
Prepaid expenses and other current assets	198,661	9,459,165
Changes in operating Liabilities:		
Unearned rental income	(1,152,636)	2,952,606
Accrued management fees	(218,117)	(189,523)
Accrued finance expenses	166,589	(2,555,182)
Due to related parties	-	(121,275)
Accrued expenses and other liabilities	3,072,585	2,637,716
Net cash generated from operating activities	73,830,434	66,906,129
INVESTING ACTIVITIES		
Purchase investment properties	-	(152,237,251)
Purchase investment carried at FVTPL	(12,500,000)	(28,021,356)
Proceeds from sale of investment carried at FVTPL	-	25,087,272
Net cash used in investing activities	(12,500,000)	(155,171,335)
FINANCING ACTIVITIES		
Dividends	(79,985,234)	(71,808,415)
Long-term borrowings	-	168,000,000
Net cash (used in) / from financing activities	(79,985,234)	96,191,585
Change in cash and cash equivalents during the year	(18,654,800)	7,926,379
Cash and cash equivalents at the beginning of the year	42,727,649	34,801,270
Cash and cash equivalents at the end of the year	24,072,849	42,727,649

The accompanying notes 1 to 24 form an integral part of these financial statements.

A Real Estate Investments Traded Fund

(Managed by Derayah Financial Company)

Notes to the financial statements for the year ended 31 December 2021 (Amounts in SAR)

1 THE FUND AND ITS ACTIVITIES

Derayah REIT Fund (the "Fund") is a closed-ended Shari'a compliant real estate investment traded fund. The fund began operations on March 26, 2018.

Derayah Financial Company ("Fund Manager"), a Saudi closed joint stock company, under the Commercial Registration No. 1010266977 dated 05/04/1430 H corresponding to 04/29/2009 G, and licensed as a "Capital Market Institution" under the Capital Market Authority License No. 27-08109 to practice an activity Dealing as principal and agent, management and custody in securities business.

The Fund is listed on the Saudi Stock Exchange ("Tadawul") and its units are traded in accordance with the relevant laws and regulations. The capital of the fund is 1,075,070,350 Saudi riyals, and the term of the fund is 99 years starting from the date of listing units in Tadawul, renewable for a similar period according to the fund manager's discretion and after obtaining the approval of the Capital Market Authority.

The fund aims to invest in real estate assets capable of achieving periodic rental income within the Kingdom of Saudi Arabia and in line with the fund's investment strategy, and to distribute quarterly profits of at least 90% of the fund's net profits in accordance with the instructions for real estate investment traded funds.

2 REGULATING AUTHORITY

The Fund is subject to the Real Estate Investment Funds Regulations (the "Regulations") published by the Capital Market Authority (CMA) on Rajab 12, 1442 AH (corresponding to February 24, 2021), detailing requirements for all real estate and traded funds within the Kingdom of Saudi Arabia.

3 BASES OF PREPARATION

A. Statement of compliance

These financial statements of the Fund have been prepared in accordance with International Financial Reporting Standards ("IFRS") that are endorsed in the Kingdom of Saudi Arabia and other standards and pronouncements endorsed by the Saudi Organization for Certified Public Accountants ("SOCPA").

B. Basis of measurement functional and Presentation Currency

These financial statements have been prepared under the historical cost convention, using accrual basis of accounting except for the investments carried at fair value through profit or loss. These financial statements are presented in Saudi Riyals, which is the functional and presentation currency of the Fund.

C Critical accounting judgments, estimates and assumption

The preparation of the financial statements requires management to make judgments, estimates and assumptions that affect the reported amounts of revenues, expenses, assets and liabilities, and the accompanying disclosures, and the disclosure of contingent liabilities. Uncertainty about these assumptions and estimates could result in outcomes that require a material adjustment to the book value of assets or liabilities affected in future periods.

The key assumptions concerning the future and other key sources of estimation uncertainty at the reporting date, that have a significant risk of causing a material adjustment to the book values of assets and liabilities within the next accounting period, are described below. fund based its assumptions and estimates on parameters available when the financial statements were prepared. Existing circumstances and assumptions about future developments, however, may change due to market changes or circumstances arising beyond the control of Fund. Such changes are reflected in the assumptions when they occur.

A Real Estate Investments Traded Fund

(Managed by Derayah Financial Company)

Notes to the financial statements for the year ended 31 December 2021 (Amounts in SAR)

3 BASES OF PREPARATION (CONTINUED)

Going Concern

The Fund Manager of the Fund has made an assessment of the Fund's ability to continue as a going concern and is satisfied that the Fund has the resources to continue in business for the foreseeable future. Furthermore, the management is not aware of any material uncertainties that may cast significant doubt on the Fund's ability to continue as a going concern.

Impairment of non-financial assets

The book values of the non-financial assets are reviewed at the end of each reporting date or more frequently to determine whether there is any indication of impairment. If any such indication exists, then the asset's recoverable amount is estimated.

An impairment loss is recognized if the book value of an asset or a cash-generating unit exceeds the recoverable amount. The recoverable amount of an asset or cash-generating unit is the greater of its value in use and its fair value less costs to sell. In assessing value in use, the estimated future cash flows are discounted to their present values using the pre-tax discount rate that reflects the current market assessments of time value of money and the risks specific to the asset. The fair value less cost to sell is based on observable market prices or, if no observable market prices exist, estimated prices for similar assets or if no estimated prices for similar assets are available, then based on discounted future cash flow calculations.

Expected credit loss

The measurement of the expected credit loss allowance for financial assets recognized at amortized cost is an area that requires the use of complex models and significant assumptions about future economic conditions and credit behaviour.

A number of significant judgments are also required in applying the accounting requirements for measuring expected credit loss (ECL), such as:

- Determining criteria for significant increase in credit risk;
- Choosing appropriate models and assumptions for the measurement of ECL;
- Establishing the number and relative weightings of forward-looking scenarios for each type of product/market and the associated ECL; and
- Establishing group of similar financial assets for the purposes of measuring ECL.

4 SIGNIFICANT ACCOUNTING POLICIES

The significant accounting policies used in the preparation of these financial statements are as follows:

Cash and cash equivalents

Cash and cash equivalents for the purpose of cash flows represent cash at banks in current accounts and other short-term highly liquid investments with original maturities of three month or less (if any) which are available to the Fund without any restrictions. Cash and cash equivalents are carried at amortized cost within the statement of financial position.

Rent receivable

Receivables are initially recognized at fair value plus incremental direct transaction costs, and subsequently at their amortized cost using effective commission method. Loss allowance for receivables is always recognized at an amount equal to lifetime expected credit losses.

Investment properties

Investment properties are non-current assets held either to earn rental income or for capital appreciation or for both, but not for sale in the ordinary course of operations, use in the production or supply of goods or services or for administrative purposes. Investment property is measured at cost on initial recognition and subsequently at cost less accumulated depreciation and impairment losses if any.

A Real Estate Investments Traded Fund

(Managed by Derayah Financial Company)

Notes to the financial statements for the year ended 31 December 2021 (Amounts in SAR)

4. SIGNIFICANT ACCOUNTING POLICIES (CONTINUED)

Investment properties (continued)

Investment properties are derecognized when they are sold, owner-occupied or in case of not holding it for an increase in its value.

Any gain or loss on disposal of the investment property (calculated as the difference between the net proceeds from disposal and the carrying amount of the item) is recognized in profit or loss. When investment property that was previously classified as property and equipment is sold, any related amount included in the revaluation reserve is transferred to retained earnings.

Cost includes expenditure that is directly attributable to the acquisition of the investment property. The cost of self-constructed investment property includes the cost of materials and direct labor, any other costs directly attributable to bringing the investment property to a working condition for their intended use and capitalized borrowing costs

Useful lives of different components of investment properties are as follows:

Categories Useful Life
Building 40

The carrying amounts of the Fund's non-financial assets are reviewed at each reporting date to determine whether there is any indication of impairment. If any such indication exists, then the asset's recoverable amount is estimated.

Impairment exists when the carrying value of an asset or cash generating unit ("CGU") exceeds the recoverable amount, which is the higher of the fair value less costs to sell and value in use. The recoverable amount is determined for an individual asset unless the asset does not generate cash inflows that are largely independent of those from other assets or Funds of assets. When the carrying amount of an asset or CGU exceeds its recoverable amount, the asset is considered impaired and is written down to its recoverable amount. In determining fair value less costs of disposal, recent market transactions are taken into account. If no such transactions can be identified, an appropriate valuation model is used. The value in use is based on a discounted cash flow (DCF) model, whereby the future expected cash flows are discounted using a pre-tax discount rate that reflects current market assessments of the time value of money and risks specific to the asset. Impairment losses are recognized in the statement of comprehensive income.

An assessment is made at each reporting date to determine whether there is an indication that previously recognized impairment losses no longer exist or have decreased. If such indication exists, the Fund estimates the asset's or CGU's recoverable amount. A previously recognized impairment loss is reversed only if there has been a change in the assumptions used to determine the asset's recoverable amount since the last impairment loss was recognized. The reversal is limited so that the carrying amount of the asset does not exceed its recoverable amount, nor exceed the carrying amount that would have been determined, net of depreciation, had no impairment loss been recognized for the asset in prior years. Such reversal is recognized in the statement of comprehensive income.

Benefit contracts

Benefit contracts are recorded at cost less accumulated amortization and any impairment losses. Amortization is calculated using the straight-line method over the year of the contract.

A Real Estate Investments Traded Fund

(Managed by Derayah Financial Company)

Notes to the financial statements for the year ended 31 December 2021 (Amounts in SAR)

4. SIGNIFICANT ACCOUNTING POLICIES (CONTINUED)

Impairment of non-current assets

At each reporting date, the Fund reviews the carrying amounts of its non-financial assets to determine whether there is any indication of impairment. If any such indication exists, then the asset's recoverable amount is estimated.

For impairment testing, assets are grouped together into the smallest group of assets that generates cash inflows from continuing use that are largely independent of the cash inflows of other assets or CGUs.

The recoverable amount of an asset or CGU is the greater of its value in use and its fair value less costs to sell. Value in use is based on the estimated future cash flows, discounted to their present value using a pretax discount rate that reflects current market assessments of the time value of money and the risks specific to the asset or CGU.

An impairment loss is recognized if the carrying amount of an asset or CGU exceeds its recoverable amount. Impairment losses are recognized in profit or loss. Impairment loss is reversed only to the extent that the asset's carrying amount does not exceed the carrying amount that would have been determined, net of depreciation or amortization, if no impairment loss had been recognized.

Accrued expenses and other liabilities

Accrued expenses and other payables are recognised initially at fair value and subsequently recognized at amortised cost using the effective commission rate method.

A provision is recognised when the Fund has a present legal or constructive obligation as a result of past events, it is probable that an outflow of resources embodying economic benefits will be required to settle the obligation, and a reliable estimate of the amount can be made. Provision is not recognised for future operating loss.

Revenue recognition

Rental income receivable from operating lease of property is accrual basis on a straight-line basis over the term of the lease.

Investment transactions

Investments transactions are accounted for as of the trade date.

Management fees and other expenses

Management fees and other expenses are charged at rates / amounts within limits mentioned in terms and conditions of the fund. Management fees are charged and paid on a semi-annual basis.

Borrowing costs

Borrowing costs directly attributable to the acquisition, construction or production of a qualifying asset that necessarily takes a substantial period of time to get ready for its intended use or sale are capitalized as part of the cost of the respective asset. All other borrowing costs are expensed in the period in which they occur. Borrowing costs consist of interest and other costs that an entity incurs in connection with the borrowing of Funds.

Expenses

Expenses including Property management expenses, Fund management fees, custodial fees and other fees are recorded on accrual basis.

A Real Estate Investments Traded Fund

(Managed by Derayah Financial Company)

Notes to the financial statements for the year ended 31 December 2021 (Amounts in SAR)

4. SIGNIFICANT ACCOUNTING POLICIES (CONTINUED)

Zakat

Zakat is calculated according to the regulations of the General Authority for Zakat and Income in the Kingdom of Saudi Arabia (the Authority), zakat provision for the year is included in the list of comprehensive income, and any differences between the component provision and the final assessment are recorded in the year in which the final assessment is approved.

Net assets value per unit

The net assets value per unit disclosed in the financial statements is calculated by dividing the net assets of the Fund by the number of units in issue at the year- end.

Dividend distribution

The Fund's policy is to distribute and pay at least 90% of net income as annual distributions on a quarterly basis. Does not include the profit from the sale of any real estate investment, depreciation period and impairment.

Financial instruments

Recognition and initial measurement

Receivables from operating leases issued are initially recognized when they are originated. All other financial assets and financial liabilities are initially recognized when the Fund becomes a party to the contractual provisions of the instrument.

A financial asset (unless it is a receivable from operating leases without a significant financing component) or financial liability is initially measured at fair value plus transaction costs that are directly attributable to its acquisition or issue, for an item not at Fair Value Through Profit or Loss (FVTPL). Receivable from operating leases without a significant financing component is initially measured at the transaction price.

Classification of financial assets

On initial recognition, a financial asset is classified as measured at amortized cost, fair value through other comprehensive income (FVTOCI) or fair value through profit or loss (FVTPL).

A financial asset is measured at **amortized cost** if it meets both of the following conditions:

- a. the financial asset is held within a business model whose objective is to hold financial assets in order to collect contractual cash flows; and
- b. the contractual terms of the financial asset give rise on specified dates to cash flows that are solely payments of principal and interest on the principal amount outstanding.

A financial asset shall be measured at FVTOCI if both of the following conditions are met:

- a. the financial asset is held within a business model whose objective is achieved by both collecting contractual cash flows and selling financial assets; and
- b. the contractual terms of the financial asset give rise on specified dates to cash flows that are solely payments of principal and interest on the principal amount outstanding.

A financial asset shall be measured at FVTPL unless it is measured at amortized cost or at FVTOCI.

A Real Estate Investments Traded Fund

(Managed by Derayah Financial Company)

Notes to the financial statements for the year ended 31 December 2021 (Amounts in SAR)

4. SIGNIFICANT ACCOUNTING POLICIES (CONTINUED)

Classification of financial assets (continued)

Financial assets at fair value through profit or loss

Financial assets at fair value through profit or loss include financial assets held for trading, financial assets designated upon initial recognition at FVTPL, or financial assets mandatorily required to be measured at fair value. Financial assets are classified as held for trading if they are acquired for the purpose of selling or repurchasing in the near term. Financial assets with cash flows that are not solely payments of principal and interest are classified and measured at FVTPL, irrespective of the business model. Notwithstanding the criteria for debt instruments to be classified at amortized cost or at FVTOCI, as described above, debt instruments may be designated at FVTPL on initial recognition if doing so eliminates, or significantly reduces, an accounting mismatch.

Financial assets at fair value through profit or loss are carried in the statement of financial position at fair value with net changes in fair value recognized in the statement of profit or loss.

Financial assets	IFRS 9 classification
Cash and cash equivalents	Amortized cost
Investment at fair value through profit or loss	FVTPL
Receivable from operating leases	Amortized cost
Due from related parties	Amortized cost
Other assets	Amortized cost

Subsequent measurement

The following accounting policies apply to the subsequent measurement of financial assets.

Financial assets at FVTPL	These assets are subsequently measured at fair value. Net gains and losses, including any interest or dividend income, are recognized in profit or loss.
Financial assets at amortized cost	These assets are subsequently measured at amortized cost using the effective interest method. The amortized cost is reduced by impairment losses. Interest income, foreign exchange gain, loss, and impairment are recognized in profit or loss. Any gain or loss on derecognition is recognized in profit or loss.

Reclassifications

Financial assets are not reclassified subsequent to their initial recognition, except in the period after the Fund changes its business model for managing financial assets.

A Real Estate Investments Traded Fund

(Managed by Derayah Financial Company)

Notes to the financial statements for the year ended 31 December 2021 (Amounts in SAR)

4. SIGNIFICANT ACCOUNTING POLICIES (CONTINUED)

Financial instruments (continued)

Derecognition

A financial asset is derecognised when:

- the rights to receive cash flows from the asset have expired, or
- the Fund has transferred its rights to receive cash flows from the asset or has assumed an obligation to pay the received cash flows in full without material delay to a third party under a 'pass-through' arrangement, and either:
- (a) the Fund has transferred substantially all the risks and rewards of the asset, or
- (b) the Fund has neither transferred nor retained substantially all the risks and rewards of the asset but has transferred control of the asset

Expected credit loss assessment:

The Fund applies IFRS 9 simplified approach for measuring expected credit losses, which uses a lifetime expected loss allowance. The method is applied for assessing an allowance against:

Financial assets measured at amortised cost

The expected loss rates are based on the payment profiles of receivables over a period of 12 months before each reported period and corresponding historical credit losses experienced within this period. The historical loss rates are adjusted to reflect current and forward-looking information on macroeconomic factors affecting the ability of the customers to settle the receivables. The Fund has identified GDP of the Kingdom of Saudi Arabia (the country in which it renders the services), inflation rate and government spending to be the most relevant factor and accordingly adjusts the historical loss rates based on expected changes in these factors.

The expected loss approach breaks the total loss amount modelling into the following parts: Probability of Default (PD), Loss Given Default (LGD), Exposure at Default (EAD). These are briefly described below:

Loss Given Default (LGD): This is an estimate of the loss arising on default. It is based on the difference between the contractual cash flows due and those that the lender would expect to receive, including from any collateral. It is usually expressed as a percentage of the EAD.

Probability of Default (PD): the likelihood of a default over a particular time horizon.

Exposure at Default (EAD): This is an estimate of the exposure at a future default date, taking into account expected changes in the exposure after the reporting date, including repayments of principal and interest, and expected drawdowns on committed facilities.

A Real Estate Investments Traded Fund

(Managed by Derayah Financial Company)

Notes to the financial statements for the year ended 31 December 2021 (Amounts in SAR)

4. SIGNIFICANT ACCOUNTING POLICIES (CONTINUED)

Specific provision

Specific provision is recognized on customer-to-customer basis at every reporting date. The Fund recognizes specific provision against receivables from certain customers. Provisions are reversed only when the outstanding amounts are recovered from the customers.

Write-off

The gross carrying amount of a financial asset is written off (either partially or in full) to the extent that there is no realistic prospect of recovery. This is generally the case when the Fund determines that the debtor does not have assets or sources of income that could generate sufficient cash flows to repay the amounts subject to the write-off.

Classification and measurement of financial assets

The measurement category and the book value of financial assets and liabilities in accordance with IFRS 9 are compared as follows:

31 December 2021	IFRS 9	9
	Measurement category	Book value
Financial assets		
Cash and cash equivalents	Amortized cost	24,072,849
Rent receivables	Amortized cost	52,231,844
Investments carried at FVTPL	Fair value	15,715,268
Total financial assets		92,019,961
Financial liabilities Accrued management fees	Amortized cost	3,911,055
Accrued finance expenses	Amortized cost	5,249,168
Accrued expenses and other liabilities	Amortized cost	6,731,286
Zakat provision	Amortized cost	4,084,149
Long-term borrowings	Amortized cost	747,982,834
Total financial liabilities		767,958,492

A Real Estate Investments Traded Fund

(Managed by Derayah Financial Company)

Notes to the financial statements for the year ended 31 December 2021 (Amounts in SAR)

5. NEW STANDARDS, AMENDMENTS AND REVISED IFRS ISSUED BUT NOT YET EFFECTIVE

The Fund has not applied the following new and revised IFRSs and amendments to IFRS that have been issued but are not yet effective.

Amendments to standard	Description	Effective for annual years beginning on or after	Summary of the amendment
IAS 37	Onerous Contracts – Cost of Fulfilling a Contract	January 1, 2021	The amendments specify that the 'cost of fulfilling' a contract comprises the 'costs that relate directly to the contract. These amendments apply to contracts for which the entity has not yet fulfilled all its obligations at the beginning of the annual reporting period in which the entity first applies the amendments.
IFRS 16, IFRS 9, IAS 41 and IFRS 1	Annual Improvements to IFRS Standards 2018–2020	January 1, 2022	IFRS 16: The amendment removes the illustration of the reimbursement of leasehold improvements IFRS 9: The amendment clarifies that in applying the '10 per cent' test to assess whether to derecognize a financial liability, an entity includes only fees paid or received between the entity (the borrower) and the lender. The amendment is to be applied prospectively to modifications and exchanges that occur on or after the date the entity first applies the amendment. IAS 41: The amendment removes the requirement in IAS 41 for entities to exclude cash flows for taxation when measuring fair value. IFRS 1: The amendment provides additional relief to a subsidiary which becomes a first-time adopter later than its parent in respect of accounting for cumulative translation difference
IAS 1	Classification of Liabilities as Current or Non- current	January 1, 2023	The amendment has clarified what is meant by a right to defer settlement, that a right to defer must exist at the end of the reporting period, that classification is unaffected by the likelihood that an entity will exercise its deferral right and that only if an embedded derivative in a convertible liability is itself an equity instrument the terms of a liability would not impact its classification
Amendment to IFRS 10 and IAS 28	Sale or Contribution of Assets between an Investor and its Associate or Joint Venture	N/A	The amendments to IFRS 10 and IAS 28 deal with situations where there is a sale or contribution of assets between an investor and its associate or joint venture. Specifically, the amendments state that gains or losses resulting from the loss of control of a subsidiary.

Management anticipates that these new standards interpretations and amendments will be adopted in the Fund's financial statements as and when they are applicable and adoption of these interpretations and amendments may have no material impact on the financial statements of the Fund in the period of initial application.

A Real Estate Investments Traded Fund

(Managed by Derayah Financial Company)

Notes to the financial statements for the year ended 31 December 2021 (Amounts in SAR)

6. MANAGEMENT FEE, OTHER EXPENSES AND TRANSACTION FEE

MANAGEMENT FEE, OTHER EXPENSES

The Fund Manager charges the Fund, management fee at 0.85 percent per annum of the Fund's net assets value and is paid on semi-annual basis. Fund manager also recovers from the Fund any other expenses incurred such as auditing fees, legal fees, board compensation and other similar fees.

TRANSACTION FEE

Further, The Fund Manager charges the Fund, one-time transaction fee at 1 percent on the acquisition or sale price of the real estate assets.

7. CASH AND CASH EQUIVALENTS

	<u>Note</u>	<u>31 December 2021</u>	31 December 2020
Cash at bank	7-1	24,072,849	42,727,649
		24,072,849	42,727,649

7.1 Cash in current accounts are held in current accounts with local banks. The Fund does not earn profit on these current accounts.

8. RENT RECEIVABLES

	<u>31 December 2021</u>	31 December 2020
Rent receivables	74,615,260	54,860,475
Expected credit loss expense	(22,383,416)	
	52,231,844	54,860,475

The movement in expected credit loss provision is summarized as follows:

	<u>31 December 2021</u>	31 December 2020
1 January	-	-
Charge of the year	(22,383,416)	<u>-</u>
31 December	(22,383,416)	<u>-</u>

9. INVESTMENTS CARRIED AT FVTPL

<u>31 December 2021</u>	Fund manager	Number of units	Cost	Market Value
Al Rajhi Commodity Fund	Al Rajhi Capital	96,404.64	15,545,950	15,715,268
31 December 2020	Fund manager	Number of units	Cost	Market Value
Al Rajhi Commodity Fund	Al Rajhi Capital	18,860	3,035,846	3,045,950

A Real Estate Investments Traded Fund

(Managed by Derayah Financial Company)

Notes to the financial statements for the year ended 31 December 2021 (Amounts in SAR)

9. INVESTMENTS CARRIED AT FVTPL (CONTINUED)

9-1 Movement in investments carr	ned at fail		31 December 2021	31 December 2020
Cost			ST December 2021	<u>31 December 2020</u>
As at the beginning of the year			3,035,846	
Additions during the year			12,500,000	2 025 946
•			12,500,000	3,035,846
Disposals during the year			-	-
As at the end of the year			15,535,846	3,035,846
Change in fair value				
As at the beginning of the year			10,104	-
Change in fair value during the year	•		169,318	10,104
As at the end of the year			179,422	10,104
			172,122	10,101
Net investment as at the end of the	e year	_	15,715,268	3,045,950
10 PDED I D EVDENGEG AND	WHED C		D C	
10. PREPAID EXPENSES AND () I HER C			December 2020
Prepaid Expenses		<u> </u>	641,742	929,834
VAT			726,806	637,375
Prepaid Rent			343,562	343,562
			1,712,110	1,910,771
11 INVESTMENT DOODEDTIE	C NET			
11. INVESTMENT PROPERTIE	Note	Land	Building	Total
Cost				
Balance the beginning of the year		843,638,767	869,059,259	1,712,698,026
Additions during the year				_ _
Balance at the end of year		843,638,767	869,059,259	1,712,698,026
Accumulated Depreciation				
Balance the beginning of the year		_	54,591,054	54,591,054
Charge for the year	11-1	-	21,726,481	21,726,481
Balance at the end of year		-	76,317,535	76,317,535
Immoirmant				
Impairment Balance the beginning of the year		_	70,810,964	70,810,964
Provision reverse during the year	11-3	-	(2,357,061)	(2,357,061)
Balance at the end of year		-	68,453,903	68,453,903
		_		
Book Value: as of 31 December, 2021		942 629 767	774 207 021	1 5/7 02/ 500
as of 31 December, 2020		843,638,767 843,638,767	724,287,821	1,567,926,588 1,587,296,008
as of 31 December, 2020	_	043,038,707	743,657,241	1,387,490,008

A Real Estate Investments Traded Fund (Managed by Derayah Financial Company)

Notes to the financial statements for the year ended 31 December 2021 (Amounts in SAR)

11. INVESTMENT PROPERTIES, NET (CONTINUED)

Real estate investments consist of 25 properties, which are as follows:

- Smart Tower: Office & Retail in Al-Olaya District, Riyadh.
- Jubail Views Residential Compound: A residential compound closed in Rawdah Al Khalidiya in Jubail.
- Mena Warehouses Complex: Three warehouses (administrative and service offices) in Al-Mina area in Dammam.
- City Life Plaza: A commercial property in the Monceya in Riyadh.
- Motoon Towers: A hotel property located in Al- Olaya in Riyadh.
- Al-Fanar Commercial Complex: Commercial real estate in Al-Raka in Al-Khobar.
- The Grand (A) Residential Building: An integrated residential property located in the Anwar of Dammam.
- Al-Wadi District Warehouses: represents a warehouse and a residential building and is located in the valley district in Jeddah.
- AlSitteen Commercial Center: Commercial-Office Property in Al-Zubat district in Riyadh.
- The Grand (B) Commercial Building: An educational property located in the Anwar of Dammam.
- Jubail Employees Residential Buildings: Four residential buildings located in three close areas in the north of Jubail.
- Dammam Labor Housing: Two residential buildings for workers located in the port area of Dammam.
- Khobar Labor Housing: A residential building for workers in Al-Thaqbah in Al-Khobar.
- Khaljieh Business Center: A commercial and office building located in Al Rawabi of Al Khobar.
- Education & Skills School: An educational building located in Al-Deraiya governorate in Riyadh.
- Rasil Medical Center: A medical center building located in Al- Mansourah district in Riyadh.
- Jeddah Office Tower: An administrative and office building located in the Zahra of Jeddah.
- Sulay Warehouses Complex: A collection of walled warehouses located in Al-Sulay in Riyadh.
- Khalidiya District Warehouses: Two warehouses located in the northern Khalidiya district of Dammam.
- Dammam Labor Housing (2): Three residential buildings in Al-Mina district in Dammam.
- Jeddah Khumarh Warehouses: a warehouse located in the Sarawat district in Jeddah.
- Riyadh Al-Azizia Warehouses (1): A warehouse located in Al-Aziziya district in Riyadh.
- Al-Khalidiyyah District Warehouses (2): A warehouse located in the Khalidiya district in Dammam.
- Riyadh Al-Azizia Warehouses (2): A warehouse located in Al-Aziziya district in Riyadh.
- AlSharq Logistics Complex: Warehouses located in Al- Sulay in Riyadh.
- 11-1 The Fund charge depreciation on building over 40 years. The depreciation is charged on depreciable amount i.e., cost less residual value.
- 11-2 All properties are registered in the name of the company "Derayah Real Estate Custody" ("the SPV"), except for the real estate secured by obtaining loans (see note 19). The SPV are holding these properties for beneficial ownership of the Fund and does not process any controlling interests or any stake in the real estate.
- 11-3 The Fund manager periodically reviews its investment properties to determine if there is any indication of impairment in assets value. An impairment loss is considered as the amount that exceeds the carrying value of the investment properties its recoverable value, which is higher than the fair value of the assets less the cost of sale and the value of its use. As of 31 December 2020, Impairment provision for was recorded in amount of SR 34.3 million, and as of December 31, 2021, Part of the impairment recorded in previous years, amounting to 2.3 million Saudi riyals, was reversed.

The average fair value of the investment properties has been rated as Level 3 fair value based on the inputs to the valuation techniques used.

A Real Estate Investments Traded Fund

(Managed by Derayah Financial Company)

Notes to the financial statements for the year ended 31 December 2021 (Amounts in SAR)

12. BENEFIT CONTRACTS, NET

	31 December 2021	31 December 2020
Cost		
Balance at the beginning of the year	51,779,858	51,779,858
Addition during the year		
Balance at end of the year	51,779,858	51,779,858
Accumulated Amortization		
Balance at the beginning of the year	(16,136,838)	(10,779,699)
Charge for the year	(2,577,912)	(5,357,139)
Balance at end of the year	(18,714,750)	(16,136,838)
Book Value:		
Balance as of 31 December	33,065,108	35,643,020

The benefit contracts consist of two properties, which are as follows:

- The Valley Commercial Complex: a shopping center in Al-Ahsa.
- City Walk Commercial Complex: a commercial complex in the Gulf district in Riyadh. The benefit contract of the complex expired during February 2021

13. GAIN FROM INVESTMENTS CARRIED AT FVTPL

	2021	2020
Realized gain from investments carried at FVTPL	-	101,762
Unrealized gain from investments carried at FVTPL	169,318	10,104
_	169,318	111,866

A Real Estate Investments Traded Fund

(Managed by Derayah Financial Company)

Notes to the financial statements for the year ended 31 December 2021 (Amounts in SAR)

14. EFFECT OF NET ASSET VALUE IF INVESTMENT PROPERTIES ARE FAIR VALUED

In accordance with Real Estate Investment Funds Regulations issued by the Capital Market Authority in the Kingdom of Saudi Arabia, the Fund Manager evaluates the Fund's assets based on an average of two evaluations prepared by independent evaluators. As set out in the terms and conditions of the Fund, net asset value declared are based on the market value obtained. However, investment property is stated at cost less accumulated depreciation and impairment, if any, in these financial statements. Accordingly, fair value is disclosed below for the purpose of obtaining information and is not accounted for in the books of the Fund.

The fair value of real estate investments and benefit contracts is determined by valuators of each asset, namely Value Expert, Century 21 Saudi Arabia, and Esnad (2 valuators for each property). The following is an assessment of real estate investments and benefit contracts as at 31 December:

<u>31 December 2021</u>	First Appraiser	Second Appraiser	Average
Investment properties	1,584,617,900	1,547,045,921	1,565,831,911
Benefit contracts	36,403,100	35,200,000	35,801,550
Total	1,621,021,000	1,582,245,921	1,601,633,461
<u>31 December 2020</u>	First Appraiser	Second Appraiser	Average
Investment properties	1,614,589,900	1,582,386,570	1,598,488,235
Benefit contracts	39,917,900	43,000,000	41,458,950
Total	1,654,507,800	1,625,386,570	1,639,947,185

The management used the average valuations for the purpose of disclosing the fair value of investment properties and benefit contracts.

The investment and benefit contracts were valued taking into consideration number of factors, including the area and type of property and valuation techniques using significant unobservable inputs, including the financial & fragmentation plot analysis, the cost method, the direct comparison method, and residual value method. Below is an analysis of the investment properties fair value versus cost:

	31 December 2021	31 December 2020
Estimated fair value of investment properties and	_	
benefit contracts based on the average of the two		
valuators used	1,601,633,461	1,639,947,185
Less book value:		
Investment properties	(1,567,926,588)	(1,587,296,008)
Benefit contracts	(33,065,108)	(35,643,020)
Increase in estimated fair value of carrying value	641,765	17,008,157
Units in issue (numbers)	107,507,035	107,507,035
The additional share of the unit of estimated fair value	0.0059	0.16

A Real Estate Investments Traded Fund

(Managed by Derayah Financial Company)

Notes to the financial statements for the year ended 31 December 2021 (Amounts in SAR)

14. EFFECT OF NET ASSET VALUE IF INVESTMENT PROPERTIES ARE FAIR VALUED (CONTINUED)

Net asset attributable to unitholders:

	31 December 2021	31 December 2020
Net assets attributable to unitholders as per the financial statements before fair value adjustment Increase in estimated fair value of carrying value	910,107,433 641,765	944,532,914 17,008,157
Net value of assets attributable to unit holders on the basis of fair value of investment property and benefit contracts	910,749,198	961,541,071
Net asset attributable to each unit:	31 December 2021	31 December 2020
Carrying value per unit as per the financial statements		
before fair value adjustment	8.47	8.79
The unit value is based on fair value	0.059	0.16
Net assets attributable to each unit	8.47	8.95

15. TRANSACTIONS AND BALANCE WITH RELATED PARTY

Related parties to the Fund include Derayah Financial (Fund Manager) and Al- Inma Investment Company (Custodian). In the ordinary course of its activities, the Fund transacts business with related parties. The significant related party transactions entered into by the Fund during the year and the balances resulting from such transactions are as follows:

	Nature of	Amount of	
Related Party	Transactions	transactions	Balance
		31 December 202 1	31 December 202 1
Deraya Financial	Management fees	7,862,383	(3,911,055)
Al- Inma Investment Company	Custodial fees	120,000	(120,000)

Related Party	Nature of Transactions	Amount of transactions	Balance
		31 December 2020	31 December 2020
	Management fees	8,310,298	(4,129,172)
Deraya Financial	Brokerage commission	1,750,000	-
	Transaction fees	1,400,000	-
	Structure fees	1,680,000	-
Al- Inma Investment Company	Custodial fees	120,000	(120,000)

The following is the number of units held by the fund manager as of December 31:

Related Party	Nature of Related Party	31 December 2021	31 December 2020
Derayah Financial	Fund Manager	2,596,559	3,165,559

A Real Estate Investments Traded Fund

(Managed by Derayah Financial Company)

Notes to the financial statements for the year ended 31 December 2021 (Amounts in SAR)

16. **ZAKAT**

A) Zakat base for the Fund

	31 December 2021	31 December 2020
Adjusted net profit for the year	59,970,966	17,199,253
Additions:		
Net assets attributable to the Unitholders	944,532,914	946,810,329
Borrowings	747,982,834	747,982,834
Deductions:		
Benefit contracts	33,065,108	35,643,020
Investment properties	1,567,926,588	1,587,296,008
Other deductions	79,975,697	-
Zakat base	71,519,321	89,053,388
Zakat	1,796,954	2,287,195
B) Zakat Provision		

B) Zakat Provision

	31 December 2021	31 December 2020
Balance at the beginning of the year	2,287,195	-
Charged during the year	1,796,954	2,287,195
Paid during the year		-
Balance at end of the year	4,084,149	2,287,195

C) Zakat Position

Although the Fund's terms and conditions indicate that the Fund manager does not pay zakat for investment units from investors and it is the responsibility of the unit's owner to pay zakat on what he owns of investment units, but on September 6, 2020, the Fund's board of directors decided to start the procedures for registering the fund with the General Assembly Zakat and income for the purpose of zakat and the Fund has been registered. As a result, the zakat provision for the year ended December 31, 2020 and 2021 was calculated and recognized in these financial statements.

17. RENTAL INCOME, NET

	Note	31 December 2021	31 December 2020
Rental income		130,200,628	125,580,791
Concessions	17-1		(4,192,831)
		130,200,628	121,387,960

17-1 The Fund Manager exempted some tenants from rent due to the Corona Covid 19 pandemic.

A Real Estate Investments Traded Fund (Managed by Derayah Financial Company)

Notes to the financial statements for the year ended 31 December 2021 (Amounts in SAR)

18. FINANCIAL INSTRUMENTS AND RISK MANAGEMENT

The Fund activities expose it to a variety of financial risks: market risk, credit risk and liquidity risk. The Fund's overall risk management program focuses on the unpredictability of financial markets and seeks to minimize potential adverse effects on the Fund's financial performance.

Financial instruments carried in these financial statements principally include Cash and cash equivalents, rent receivables, Investment carried at FVTPL, Accrued management fees, Accrued finance expenses, Due to related parties, Accrued expenses and other liabilities and Long-term borrowing. The particular recognition methods adopted are disclosed in the individual policy statements associated with each item. Financial assets and liabilities are offset and net amounts reported in the financial statements, when the Fund has a legally enforceable right to set off the recognized amounts and intends either to settle on a net basis, or to realize the asset and liability simultaneously.

Market risk

The fund will be subject to the general conditions of the real estate sector in Saudi Arabia, which itself is influenced by a variety of factors such as, but not limited to the overall macroeconomic growth in the kingdom, interest rates, demand-supply, availability of financing, investor sentiment, liquidity, legal and regulatory requirement. The fund management monitors on a regular basis the fluctuation and changes in the overall economic environment and believes that the impact of such changes is not significant to the fund.

(i) Price risk

Price risk is the risk that the value of the Fund's financial instruments will fluctuate as a result of changes in market prices caused by factors other than foreign currency and commission rate movements.

The price risk arises primarily from uncertainty about the future prices of financial instruments that the Fund holds. The Fund Manager diversifies the investment portfolio and closely monitors the price movement of its investments in financial instruments. As of the statement of financial position date, Fund has equity investments.

The effect on the net assets value (as a result of the change in the fair value of investments as at 31 December 2021 and 31 December 2020) due to a reasonably possible change in equity indices based on the industry concentration, with all other variables held constants is as follows:

	31 Decemb	er 2021	31 Dece	ember 2020
	Potential	Effect on	Potential	Effect on NAV
	reasonable change %	NAV	reasonable change %	Effect on NAV
Al Rajhi Commodity Fund	 %1	157,153	%1	30,459

A Real Estate Investments Traded Fund

(Managed by Derayah Financial Company)

Notes to the financial statements for the year ended 31 December 2021 (Amounts in SAR)

18. FINANCIAL INSTRUMENTS AND RISK MANAGEMENT (Continued)

Credit risk

The Fund is exposed to credit risk, which is the risk that one party to a financial instrument will cause a financial loss for the other party by failing to due from related parties an obligation. The Fund is exposed to credit risk for its rental receivables, due from related parties and bank balances.

Its Fund's policy to enter into financial instrument contracts with reputable counterparties. The Fund seeks to limit its credit risk by monitoring credit exposures, limiting transactions with specific counterparties and continually assessing the creditworthiness of counterparties.

The following table shows the maximum exposure to credit risk for the contents of the statement of financial position:

	31 December 2021	31 December 2020
Cash and cash equivalents	24,072,849	42,727,649
Rent receivables	52,231,844	54,860,475

The carrying amount of financial assets represents the maximum credit exposure.

- Cash balances are held with financial institutions with sound credit ratings from BBB- and above.
- Accounts receivable:

The receivables are shown net of allowance for impairment of account receivables. The Fund applies the IFRS 9 simplified approach to measuring expected credit losses which uses a lifetime expected loss allowance for all account receivables and related parties.

Liquidity risk

Liquidity risk is the risk that the Fund may not be able to generate sufficient cash resources to settle its obligations in full as they fall due or can only do so on terms that are materially disadvantageous.

The Fund Manager monitors liquidity requirements by ensuring that sufficient funds are available to meet any commitments as they arise, either through new subscriptions, liquidation of the investment portfolio or by taking short term loans from the Fund Manager.

	31 December 2021		
	Less than More than		
	1 year	1 year	Total
Cash and cash equivalents	24,072,849		24,072,849
Rent receivables	52,231,844	-	52,231,844
Investments carried FVTPL	15,715,268	-	15,715,268
Prepaid expenses and other current assets	1,712,110	-	1,712,110
Investment properties, net	-	1,567,926,588	1,567,926,588
Benefit contracts, net	-	33,065,108	33,065,108
TOTAL ASSETS	93,732,071	1,600,991,696	1,694,723,767
Deferred rental income	16,657,842	_	16,657,842
Accrued management fees	3,911,055	-	3,911,055
Accrued finance expenses	5,249,168	-	5,249,168
Accrued expenses and other liabilities	6,731,286	-	6,731,286
Zakat provision	4,084,149	-	4,084,149
Long-term borrowings	-	747,982,834	747,982,834
TOTAL LIABILITIES	36,633,500	747,982,834	784,616,334

A Real Estate Investments Traded Fund

(Managed by Derayah Financial Company)

Notes to the financial statements for the year ended 31 December 2021 (Amounts in SAR)

18. FINANCIAL INSTRUMENTS AND RISK MANAGEMENT (Continued)

Liquidity risk (Continued)

	31 December 2020		
	Less than More than		
	1 year	1 year	Total
Cash and cash equivalents	42,727,649		42,727,649
Rent receivables	54,860,475	-	54,860,475
Investments carried FVTPL	3,045,950	-	3,045,950
Prepayment and other receivables	1,910,771	-	1,910,771
Investment properties	-	1,587,296,008	1,587,296,008
Benefit contracts	-	35,643,020	35,643,020
TOTAL ASSETS	102,544,845	1,622,939,028	1,725,483,873
Deferred rental income	17,810,478	-	17,810,478
Accrued management fees	4,129,172	-	4,129,172
Accrued finance expenses	5,082,579	-	5,082,579
Accrued expenses and other liabilities	3,660,169	-	3,660,169
Zakat provision	2,287,195	-	2,287,195
Long-term Borrowings	<u></u>	747,982,834	747,982,834
TOTAL LIABILITIES	32,969,593	747,982,834	780,952,427

Interest rate risk

Interest rate risks are the exposures to various risks associated with the effect of fluctuations in the prevailing interest rates on the Fund's financial positions and cash flow.

The Fund's interest rate risks arise mainly from its borrowings and short-term deposits, which are at fixed rate of interest and are not subject to re-pricing on a regular basis.

Interest rate risks are the exposures to various risks associated with the effect of fluctuations in the prevailing interest rates on the Fund 's financial positions and cash flow.

The Fund 's interest rate risks arise mainly from its borrowings, which are at variable of interest rate and the sensitivity analysis as follows: -

Balance	28	at 3	1 De	cemb	er	2021
Daiance	ao	ai	·	CUIII		4041

	Incon	ne Statement	Statement of	of NAV
Interest rate swaps Cash-flow sensitivity (net)	Increase 100 points %1 7,479,828	Reduce 100 points %1 (7,479,828)	Increase 100 points %1 7,479,828	Reduce 100 points %1 (7,479,828)
	Balance as at 31	December 202	20	
	Inco	me Statement	Statement of	f NAV
	Increase	Reduce 100	Increase	Reduce 100

	meome statement		Statement of	INA V	
	Increase 100 points	Reduce 100 points	Increase 100 points	Reduce 100 points	
Interest rate swaps	%1	%1	%1	%1	
Cash-flow sensitivity (net)	7,479,828	(7,479,828)	7,479,828	(7,479,828)	

A Real Estate Investments Traded Fund

(Managed by Derayah Financial Company)

Notes to the financial statements for the year ended 31 December 2021 (Amounts in SAR)

18. FINANCIAL INSTRUMENTS AND RISK MANAGEMENT (Continued)

Operational risk

Operational risk is the risk of direct or indirect loss arising from a variety of causes associated with the processes, technology and infrastructure supporting the Fund's activities either internally or externally at the Fund's service provider and from external factors other than credit, liquidity, currency and market risks such as those arising from the legal and regulatory requirements.

Fair value estimation

The Fund classifies fair value measurements using a fair value hierarchy that reflects the significance of the inputs used in making the measurements. The fair value hierarchy has the following levels:

- Level 1 inputs are quoted prices (unadjusted) in active markets for identical assets or liabilities that the entity can access at the measurement date;
- Level 2 inputs are inputs other than quoted prices included within Level 1 that are observable for the asset or liability, either directly or indirectly; and
- Level 3 inputs are unobservable inputs for the asset or liability.

The table below presents the financial instruments at their fair value as at December 31, based on the fair value hierarchy:

	31 December 2021				
	Level 1	Level 2	Level 3		Total
Investments carried at FVTPL	_	15,715,268		-	15,715,268
Total	=	15,715,268		-	15,715,268

As of December 31, 2021, the Fund's financial instruments comprise cash and cash equivalent, rent receivable, accrued management fees, accrued finance fees, due to related parties, accrued expenses and borrowing. Except for Investments carried at fair value through profit or loss, all the financial instruments are measured at amortised cost and their carrying value is a reasonable approximate of fair value. Investments carried at fair value through profit or loss are held in level 2 hierarchy of fair value. To determine the fair value of such investments, management used NAV of the funds which is based on observable market data. There were no transfers among the level 1, 2 and 3 during the year ended December 31, 2021

A Real Estate Investments Traded Fund

(Managed by Derayah Financial Company)

Notes to the financial statements for the year ended 31 December 2021 (Amounts in SAR)

19. LONG-TERM BORROWING

During the year ending 31 December 2020, the fund obtained a loan of 168 million Saudi Riyals from Riyad Bank for a period of seven years The loan bears a variable commission and the commission is paid over the term of the loan on a semi-annual basis.

The loans are secured by a mortgage of real estate (Jubail Views Residential Compound, Dammam Warehouses Complex, City Life Plaza, Motoon Tower, Al-Fanar Commercial Complex, Grand A Residential Building, Al-Wadi District Warehouses, AlSitteen Commercial Center, Grand B Commercial Building, Jubail Employees Residential Buildings, Dammam Labor Housing, Khobar Labor Housing, AlKhaleejiah Business Center, Raseel Medical Center, Education & Skills School, Jeddah Office Tower, Sulay Warehouses Complex, Khalidiya District Warehouses, Dammam Labor Housing (2), Jeddah Khumarh Warehouses, Riyadh Al-Azizia Warehouses (1), Riyadh Al-Azizia Warehouses (2), AlSharq Logistics Complex. The special commission due for the year ending on 31 December 2021 has been included and appears in the liabilities.

The fund also obtained a loan of 105.5 million Saudi riyals from Al-Rajhi Bank for a period of seven years. The loan carries a variable commission and the commission is paid over the term of the loan on a semi-annual basis. The loan is secured by a mortgage for the Smart Tower property. The special commission due for the year ended 31 December 2021 has been included and appears in the liabilities.

		Balanc	e as of	Commissio	on expense
			_	During the year	r ending in 31
				Dece	mber
Type of	Nature of	31 December	31 December	31 December	31 December
the loan	the loan	2021	2020	2021	2020
Tawaruq	Long term	747,982,834	747,982,834	21,791,879	23,622,769
		747,982,834	747,982,834	21,791,879	23,622,769

Accrued Finance Fees

	31 December 2021	31 December 2020
Balance at the beginning of the year	5,082,579	7,637,761
Charged during the year	21,791,879	23,622,769
Paid during the year	(21,625,290)	(26,177,951)
Balance at end of the year	5,249,168	5,082,579

20. DIVIDENDS DISTRIBUTION

- On 1 April 2020, the Fund's Board approved to distribute dividends with regards to the period ended 31 March 2020 amounting to SAR 0.187 per unit totalling SAR 20,060,000 to its unitholders.
- On 6 July 2020, the Fund's Board approved to distribute dividends with regards to the period ended 30 June 2020 amounting to SAR 0.09 per unit totalling SAR 9,675,633 to its unitholders.
- On 1 October 2020, the Fund's Board approved to distribute dividends with regards to the period ended 30 September 2020 amounting to SAR 0.204 per unit totalling SAR 21,930,435 to its unitholders.
- On 3 January 2021, the Fund's Board approved to distribute dividends with regards to the period ended 31 December 2020 amounting to SAR 0.204 per unit totalling SAR 21,930,435 to its unitholders.
- On 1 April 2021, the Fund's Board approved to distribute dividends with regards to the period ended 31 March 2021 amounting to SAR 0.180 per unit totalling SAR 19,351,266 to its unitholders.
- On 1 July 2021, the Fund's Board approved to distribute dividends with regards to the period ended 30 June 2021 amounting to SAR 0.180 per unit totalling SAR 19,351,266 to its unitholders.
- On 3 October 2021, the Fund's Board approved to distribute dividends with regards to the period ended 30 September 2021 amounting to SAR 0.180 per unit totalling SAR 19,351,266 to its unitholders.

In accordance with the fund's terms and conditions (note 1), the fund aims to distribute quarterly profits of no less than 90% of the fund's net profits. The fund manager distributes profits on the basis of cash generated from operations, as the cash generated from operations is calculated by adding the depreciation and the impairment of investment properties to the net profits as mentioned in the comprehensive income statement during the year until December 31, 2021.

A Real Estate Investments Traded Fund

(Managed by Derayah Financial Company)

Notes to the financial statements for the year ended 31 December 2021 (Amounts in SAR)

21. SUBSEQUENT EVENTS

- On 2 January 2022, the Fund's Board approved to distribute dividends with regards to the period ended 31 December 2021 amounting to SAR 0.180 per unit totalling SAR 19,351,266 million to its unitholders.

22. SEGMENT INFORMATION

The Fund invested in 25 real estate investments in the Kingdom of Saudi Arabia. As they are invested in a single industry sector and one country, no segment information has been presented.

23. LAST VALUATION DAY

The last valuation day of the period was 31 December 2021.

24. APPROVAL OF THE FINANCIAL STATEMENTS

These financial statements were authorized for issue by the Fund Manager on 30 March 2022 (corresponding to 27 Sha'aban1443 H).